

April 2018

Inductors for power circuits

Multilayer ferrite

MLP series

MLP2012 type

MLP2012

2012 [0805 inch]*

* Dimensions Code JIS[EIA]

公TDK

REMINDERS FOR USING THESE PRODUCTS

Before using these products, be sure to request the delivery specifications.

SAFETY REMINDERS

Please pay sufficient attention to the warnings for safe designing when using these products.

▲ REMINDERS ○ The storage period is less than 12 months. Be sure to follow the storage conditions (Temperature: 5 to 40°C, Humidity: 10 to 75% RH or less). If the storage period elapses, the soldering of the terminal electrodes may deteriorate. O Do not use or store in locations where there are conditions such as gas corrosion (salt, acid, alkali, etc.). O Before soldering, be sure to preheat components. The preheating temperature should be set so that the temperature difference between the solder temperature and chip temperature does not exceed 150°C. Soldering corrections after mounting should be within the range of the conditions determined in the specifications. If overheated, a short circuit, performance deterioration, or lifespan shortening may occur. O When embedding a printed circuit board where a chip is mounted to a set, be sure that residual stress is not given to the chip due to the overall distortion of the printed circuit board and partial distortion such as at screw tightening portions. ○ Self heating (temperature increase) occurs when the power is turned ON, so the tolerance should be sufficient for the set thermal design. Carefully lay out the coil for the circuit board design of the non-magnetic shield type. A malfunction may occur due to magnetic interference. ○ Use a wrist band to discharge static electricity in your body through the grounding wire. O Do not expose the products to magnets or magnetic fields. O Do not use for a purpose outside of the contents regulated in the delivery specifications. O The products listed on this catalog are intended for use in general electronic equipment (AV equipment, telecommunications equipment, home appliances, amusement equipment, computer equipment, personal equipment, office equipment, measurement equipment, industrial robots) under a normal operation and use condition. The products are not designed or warranted to meet the requirements of the applications listed below, whose performance and/or quality require a more stringent level of safety or reliability, or whose failure, malfunction or trouble could cause serious damage to society, person or property. If you intend to use the products in the applications listed below or if you have special requirements exceeding the range or conditions set forth in the each catalog, please contact us. (1) Aerospace/Aviation equipment (8) Public information-processing equipment (2) Transportation equipment (cars, electric trains, ships, etc.) (9) Military equipment (3) Medical equipment (10) Electric heating apparatus, burning equipment (4) Power-generation control equipment (11) Disaster prevention/crime prevention equipment (5) Atomic energy-related equipment (12) Safety equipment (6) Seabed equipment (13) Other applications that are not considered general-purpose applications (7) Transportation control equipment When designing your equipment even for general-purpose applications, you are kindly requested to take into consideration securing

protection circuit/device or providing backup circuits in your equipment.

20180424 / inductor_commercial_power_mlp2012_en

Inductors for power circuits Multilayer ferrite

⊗TDK

Product compatible with RoHS directive Halogen-free Compatible with lead-free solders

Overview of MLP2012 type

FEATURES

○ A low-loss magnetic material is used so that a low-loss inductor for the power supply circuit can be achieved.

- In addition to the inductance value, product types with various features are available so that they can be compatible with different usages.
 - H type: This product uses a low-loss material and has low DC resistance.
 - * Optimal for when heavy load power efficiency is important.
 - V type: As with the H type, this product with a low-loss magnetic material and that has good DC superimposition type characteristics. * Optimal for when light load power efficiency is important.

S type: STD product lineup that includes a wide L value and various sizes.

APPLICATION

Smart phones, tablet terminals, digital cameras, video cameras, HDDs, power supply modules, etc.

PART NUMBER CONSTRUCTION

MLP	2012		H		R4	17	М		T		0S1
Series name	L×W I	Dimensions (mm)	Characteristic type		Induc (µ		Height (mm max.)		Packaging style		Internal code
	2012	2.0×1.25		Low core loss	R47	0.47	Т	0.55	Т	Taping	0S1
	I		н	(Emphasized DC resistance)	1R0	1.0	М	1.0	1		
			v	Low core loss (Emphasized DC bias characteristics)							
			S	STD product							

OPERATING TEMPERATURE RANGE, PACKAGE QUANTITY, PRODUCT WEIGHT

		Temperat	ure range	Package quantity	Individual weight
Туре		Operating temperature* (°C)	Storage temperature** (°C)	(pieces/reel)	(mg)
	t=0.55				7
MLP2012	t=1.0	-40 to +125	-40 to +85	4,000	10

* Operating temperature range includes self-temperature rise.

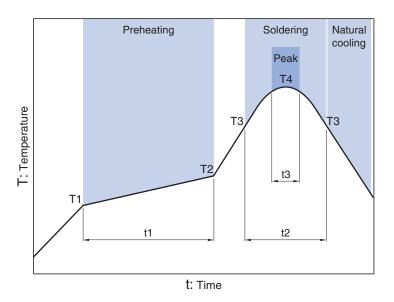
** The Storage temperature range is for after the circuit board is mounted.

O RoHS Directive Compliant Product: See the following for more details.https://product.tdk.com/info/en/environment/rohs/index.html

O Halogen-free: Indicates that CI content is less than 900ppm, Br content is less than 900ppm, and that the total CI and Br content is less than 1500ppm.

MLP2012 type

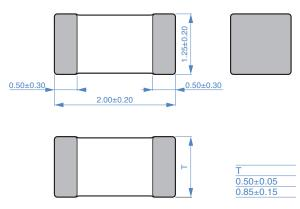
RECOMMENDED REFLOW PROFILE



Preheatir	ng		Solderin	g	Peak	
Temp.		Time	Temp.	Time	Temp.	Time
T1	T2	t1	Т3	t2	T4	t3
150°C	180°C	60 to 120s	230°C	30 to 60s	250 to 260°C	10s max.

MLP2012 type

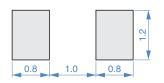
SHAPE & DIMENSIONS



Dimensions in mm



RECOMMENDED LAND PATTERN



Dimensions in mm

MLP2012 type

ELECTRICAL CHARACTERISTICS

CHARACTERISTICS SPECIFICATION TABLE

Туре		Thickness	L		Measuring frequency	DC resistance	Rated current*	Part No.
		т						
		(mm)max.	(µH)	tolerance	(MHz)	(Ω)±30%	(mA)max.	
		1.0	0.47	±20%	2	0.07	1300	MLP2012HR47MT0S1
		1.0	0.54	±20%	2	0.065	1300	MLP2012HR54MT0S1
	Low resistance	1.0	1.0	±20%	2	0.12	1100	MLP2012H1R0MT0S1
		1.0	1.5	±20%	2	0.12	1100	MLP2012H1R5MT0S1
		1.0	2.2	±20%	2	0.15	1000	MLP2012H2R2MT0S1
Low core loss	Emphasized DC bias characteristics	0.55	1.0	±20%	2	0.26	700	MLP2012V1R0TT0S1
		1.0	0.47	±20%	2	0.11	1100	MLP2012VR47MT0S1
		1.0	1.0	±20%	2	0.20	900	MLP2012V1R0MT0S1
		1.0	1.5	±20%	2	0.23	800	MLP2012V1R5MT0S1
		1.0	2.2	±20%	2	0.28	700	MLP2012V2R2MT0S1
		1.0	4.7	±20%	2	0.40	600	MLP2012V4R7MT0S1
		0.55	0.47	±20%	2	0.13	1200	MLP2012SR47TT0S1
		0.55	0.82	±20%	2	0.13	1200	MLP2012SR82TT0S1
		0.55	1.0	±20%	2	0.23	800	MLP2012S1R0TT0S1
		0.55	1.5	±20%	2	0.27	700	MLP2012S1R5TT0S1
		0.55	2.2	±20%	2	0.33	600	MLP2012S2R2TT0S1
STD product		1.0	0.47	±20%	2	0.09	1200	MLP2012SR47MT0S1
		1.0	1.0	±20%	2	0.16	1000	MLP2012S1R0MT0S1
		1.0	1.5	±20%	2	0.16	1000	MLP2012S1R5MT0S1
		1.0	2.2	±20%	2	0.23	800	MLP2012S2R2MT0S1
		1.0	3.3	±20%	2	0.19	900	MLP2012S3R3MT0S1
		1.0	4.7	±20%	2	0.26	700	MLP2012S4R7MT0S1

* Rated current: Current assumed when temperature has risen to 40°C max.

○ Measurement equipment

Measurement item	Product No.	Manufacturer
L	4294A+16034G	Keysight Technologies
DC resistance	Type-7561	Yokogawa

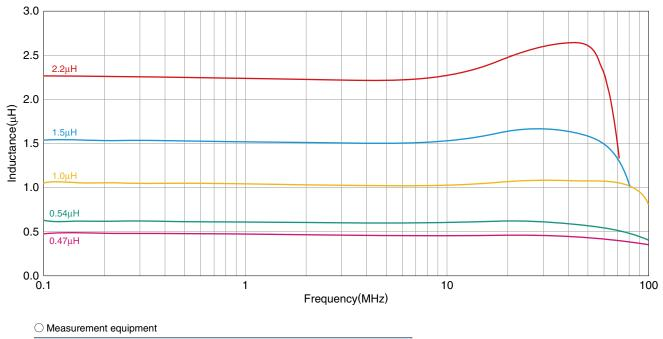
* Equivalent measurement equipment may be used.

A Please be sure to request delivery specifications that provide further details on the features and specifications of the products for proper and safe use. Please note that the contents may change without any prior notice due to reasons such as upgrading.

MLP2012 type (H characteristic product, T dimension of the product 1.0mm max.)

ELECTRICAL CHARACTERISTICS

L FREQUENCY CHARACTERISTICS GRAPH



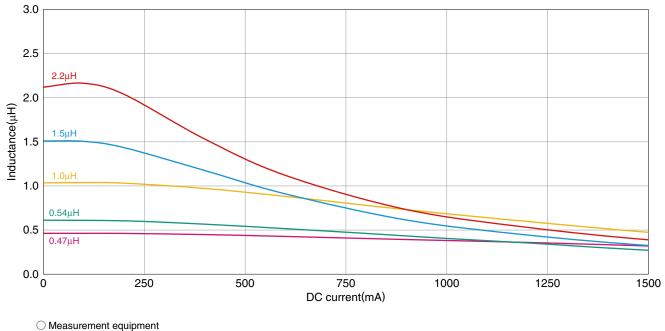
Product No.	Manufacturer
4294A+16034G	Keysight Technologies
* Equivalent measurement equipment r	nay be used.

A Please be sure to request delivery specifications that provide further details on the features and specifications of the products for proper and safe use. Please note that the contents may change without any prior notice due to reasons such as upgrading.

MLP2012 type (H characteristic product, T dimension of the product 1.0mm max.)

ELECTRICAL CHARACTERISTICS

INDUCTANCE VS. DC BIAS CHARACTERISTICS GRAPH



Product No. Manufacturer 4285A+42841A+42842C+42851-61100 **Keysight Technologies**

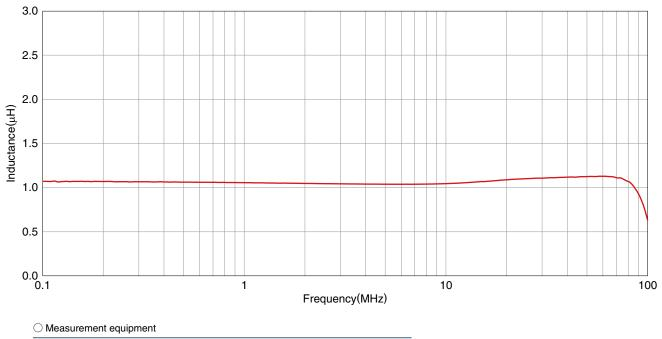
* Equivalent measurement equipment may be used.

(8/17) **⊗TDK**

MLP2012 type (V characteristic product, T dimension of the product 0.55mm max.)

ELECTRICAL CHARACTERISTICS

□ L FREQUENCY CHARACTERISTICS GRAPH



Product No.	Manufacturer
4294A+16034G	Keysight Technologies
* Equivalent meas	urement equipment may be used.

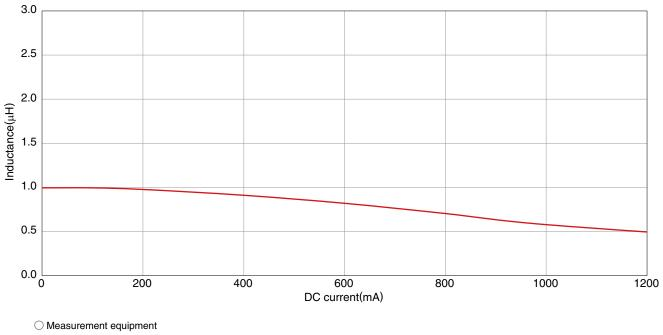
A Please be sure to request delivery specifications that provide further details on the features and specifications of the products for proper and safe use. Please note that the contents may change without any prior notice due to reasons such as upgrading.

INDUCTORS

MLP2012 type (V characteristic product, T dimension of the product 0.55mm max.)

ELECTRICAL CHARACTERISTICS

□ INDUCTANCE VS. DC BIAS CHARACTERISTICS GRAPH



Product No.Manufacturer4285A+42841A+42842C+42851-61100Keysight Technologies

* Equivalent measurement equipment may be used.

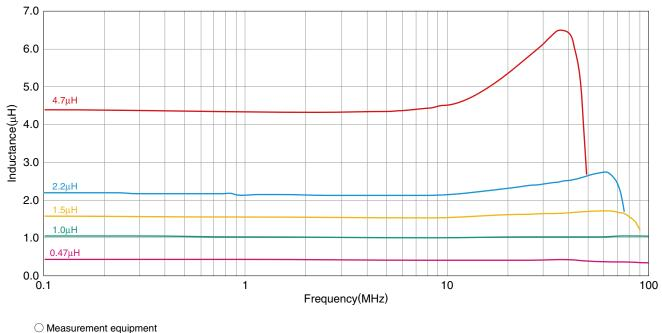
(10/17)

公TDK

MLP2012 type (V characteristic product, T dimension of the product 1.0mm max.)

ELECTRICAL CHARACTERISTICS

L FREQUENCY CHARACTERISTICS GRAPH



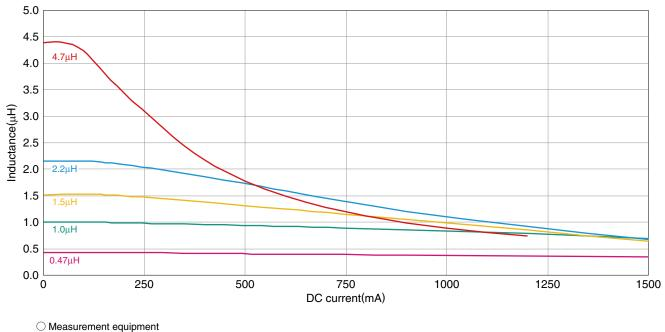
Product No.	Manufacturer
4294A+16034G	Keysight Technologies
* Equivalent measurement equipment m	ay be used.

INDUCTORS

MLP2012 type (V characteristic product, T dimension of the product 1.0mm max.)

ELECTRICAL CHARACTERISTICS

□ INDUCTANCE VS. DC BIAS CHARACTERISTICS GRAPH



Product No. Manufacturer 4285A+42841A+42842C+42851-61100 Keysight Technologies

* Equivalent macaurament equipment may be used

* Equivalent measurement equipment may be used.

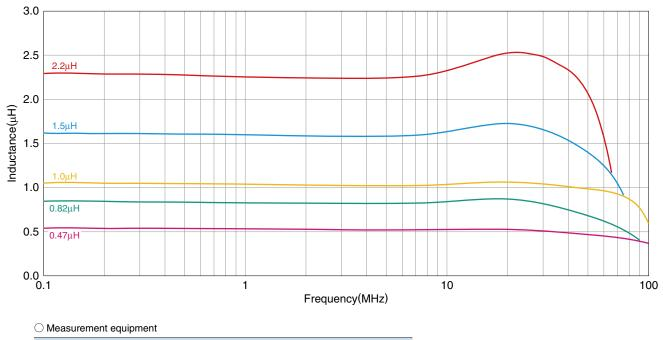
A Please be sure to request delivery specifications that provide further details on the features and specifications of the products for proper and safe use. Please note that the contents may change without any prior notice due to reasons such as upgrading.

公TDK

MLP2012 type (S characteristic product, T dimension of the product 0.55mm max.)

ELECTRICAL CHARACTERISTICS

L FREQUENCY CHARACTERISTICS GRAPH



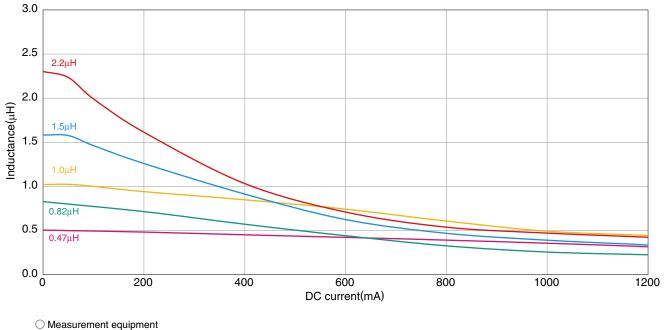
Product No.	Manufacturer				
4294A+16034G	Keysight Technologies				
* Equivalent measurement equipment may be used.					

A Please be sure to request delivery specifications that provide further details on the features and specifications of the products for proper and safe use. Please note that the contents may change without any prior notice due to reasons such as upgrading.

MLP2012 type (S characteristic product, T dimension of the product 0.55mm max.)

ELECTRICAL CHARACTERISTICS

INDUCTANCE VS. DC BIAS CHARACTERISTICS GRAPH



Product No.

Manufacturer 4285A+42841A+42842C+42851-61100 Keysight Technologies

* Equivalent measurement equipment may be used.

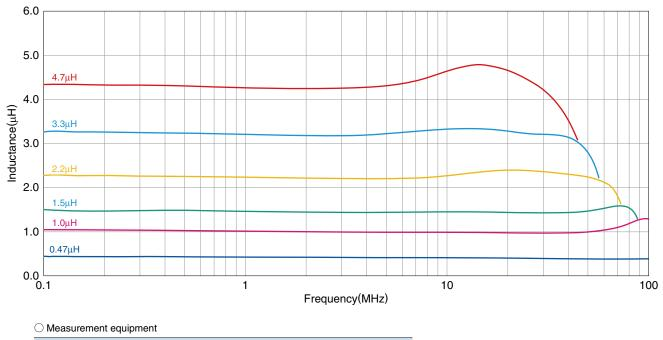
A Please be sure to request delivery specifications that provide further details on the features and specifications of the products for proper and safe use. Please note that the contents may change without any prior notice due to reasons such as upgrading.

公TDK

MLP2012 type (S characteristic product, T dimension of the product 1.0mm max.)

ELECTRICAL CHARACTERISTICS

L FREQUENCY CHARACTERISTICS GRAPH



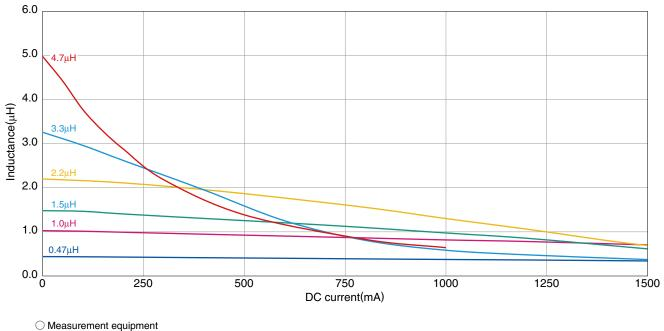
Product No.	Manufacturer
4294A+16034G	Keysight Technologies
* Equivalent measurement equipment m	hay be used.

A Please be sure to request delivery specifications that provide further details on the features and specifications of the products for proper and safe use. Please note that the contents may change without any prior notice due to reasons such as upgrading.

MLP2012 type (S characteristic product, T dimension of the product 1.0mm max.)

ELECTRICAL CHARACTERISTICS

INDUCTANCE VS. DC BIAS CHARACTERISTICS GRAPH



Product No.

Manufacturer 4285A+42841A+42842C+42851-61100 **Keysight Technologies**

* Equivalent measurement equipment may be used.

A Please be sure to request delivery specifications that provide further details on the features and specifications of the products for proper and safe use. Please note that the contents may change without any prior notice due to reasons such as upgrading.

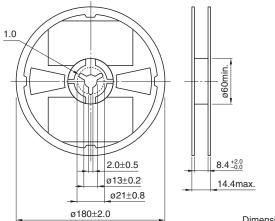
⊗TDK

INDUCTORS

MLP2012 type

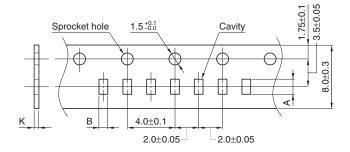
PACKAGING STYLE

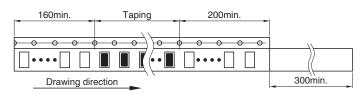
REEL DIMENSIONS



Dimensions in mm

TAPE DIMENSIONS





Dimensions in mm

Туре	А	В	К
MLP2012	1.5±0.2	2.3±0.2	1.1 max.