


1.4(H)mm, 1.5/2.0mm-travel Surface Mount Type SSSS8 Series

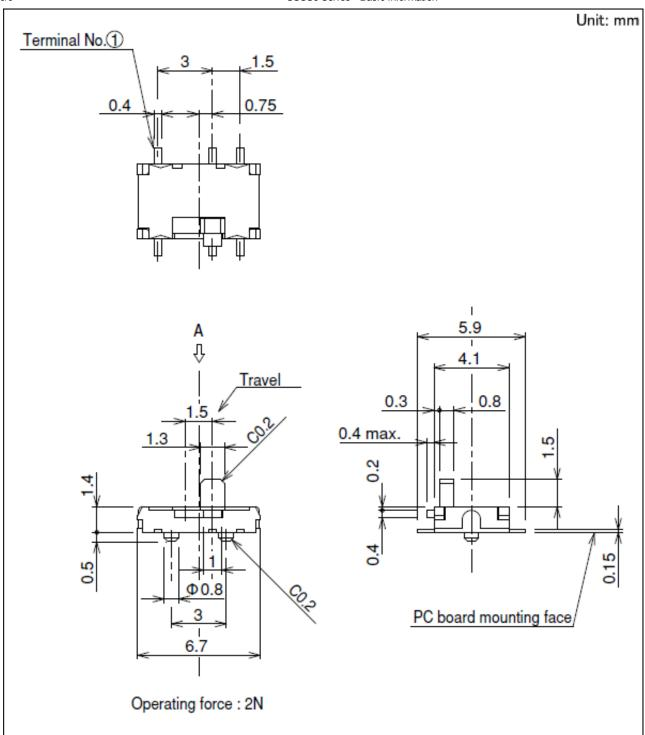
Part number			SSSS820101
Travel			1.5mm
Actuator directions			Vertical
Actuator thickness			0.8mm
Poles			2
Positions			2
Operating force			Refer to the dimensions
Changeover timing			Not specified
Ground terminal			Without
Soldering			Reflow
Operating temperature range			-40℃ to +85℃
Rating (max.)/(min.) (Resistive load)			0.3A 5V DC/50μA 3V DC
Electrical performance	Contact resistance (Initial performance,	/After lifetime)	70m Ω max./130m Ω max.
	Insulation resistance	<u></u>	100MΩ min. 100V DC
	Voltage proof		100V AC for 1 minute
Mechanical performance	Terminal strength		3N for 1 minute
	Actuator strength	Operating direction	10N
		Pulling direction	10N
Durability	Operating life without load		10,000 cycles 100m Ω max.
	Operating life with lo		10,000 cycles 130m Ω max.

Environmental performance	Cold		-40℃ 500h
	Dry heat	:	85°C 500h
	Damp he	eat	60°C, 90 to 95%RH 500h
Minimum order unit (pcs.)		Japan	1,800
		Export	7,200

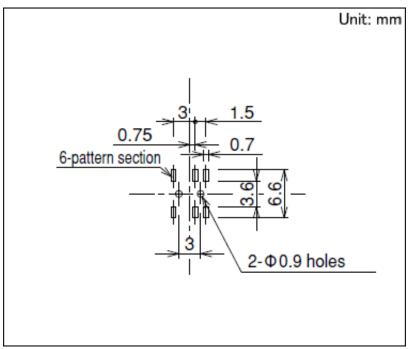
Photo



Dimensions

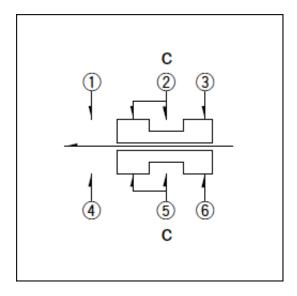


Land Dimensions



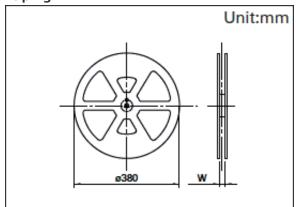
Viewed from direction A in the dimensions.

Circuit Diagram



Packing Specifications





Number of packages 1 reel (pcs.)

1,800

1313		33300 Genes - Basic miormation
	1 case / Japan	3,600
	1 case / export packing	7,200
Reel width W(mm)		25.4
Tape width (mm)		24
Export package measurements (mm)		406×406×190

Soldering Conditions

Example of Reflow Soldering Condition

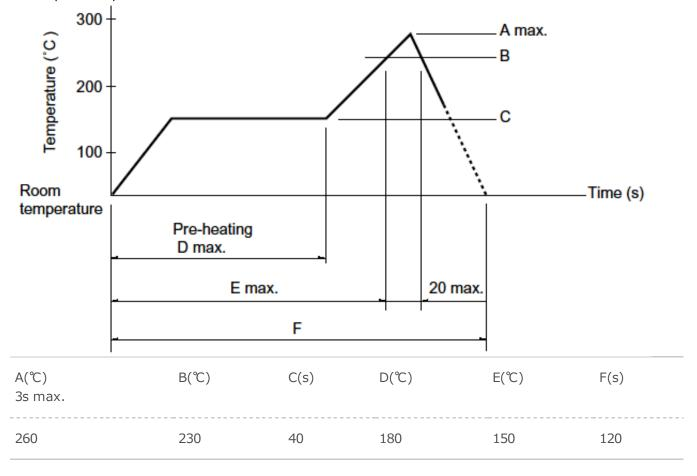
1. Heating method

Double heating method with infrared heater.

2. Temperature measurement

Thermocouple 0.1 to 0.2 Φ CA (K) or CC (T) at soldering portion (copper foil surface). A heat resisting tape should be used for fixed measurement.

3. Temperature profile



- (1) The condition mentioned above is the temperature on the mounting surface of a PC board. There are cases where the PC board's temperature greatly differs from that of the switch, depending on the PC board's material, size, thickness, etc. The above-stated conditions shall also apply to switch surface temperatures.
- (2) Soldering conditions differ depending on reflow soldering machines. Prior verification of soldering condition is highly recommended.

Reference for Hand Soldering

Soldering temperature	330±5℃
Soldering time	3s max.

Notes are common to this series/models.

- 1. This site catalog shows only outline specifications. When using the products, please obtain formal specifications for supply.
- 2. Please place purchase orders per minimum order unit (integer).
- 3. Products other than those listed in the above chart are also available. Please contact us for details.
- 4. Please contact us for automotive use products.