

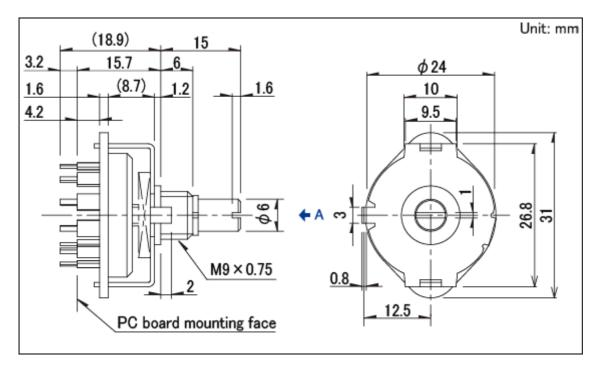
12-positions General-purpose Vertical Type SRRM Series

Poles			1
Positions			12 (Endless)
Changeover angle			30±3°
Changeover timing			Shorting
Rotational torque			80±30mN·m
Actuator configuration			Round shaft with groove
Actuator length			L: 15mm
Operating temperature range			-10℃ to +60℃
Rating (max.)/(min.) (Resistive load)			0.25A 30V DC/50µA 3V DC
Electrical performance	Contact resistance (Initial performance/After lifetime)		20mΩ max./60mΩ max.
	Insulation resistance		100MΩ min. 500V DC
	Voltage proof		500V AC for 1 minute
Mechanical performance	Terminal strength		10N for 1 minute
	Actuator strength	Rotational direction	1N·m
		Push direction	100N
	Wobble of actuator (load at the tip of shaft: 5N)	Measuring position from mounting surface	10mm
		Shaft wobble (max. value)	
		Applicable mounting dimension	15mm
Durability	Operating life without load		10,000 cycles 40mΩ max.
	Operating life with load (at max. rated load)		10,000 cycles, 60mΩ max.

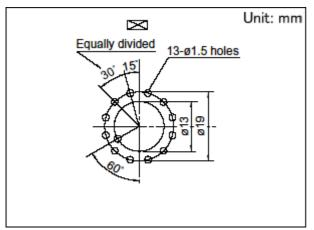
SRRM Series - Basic information

Environmental performance	Cold		-20±2℃ for 96h
	Dry heat		85±2℃ for 96h
	Damp heat		40±2℃, 90 to 95%RH for 96h
Minimum order unit (pcs.)		Japan	60
		Export	240

Dimensions



Mounting Hole Dimensions

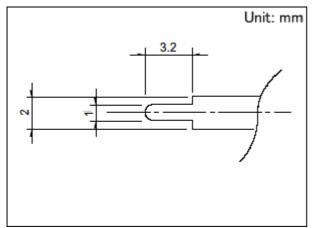


1. Viewed from direction A in the dimensions.

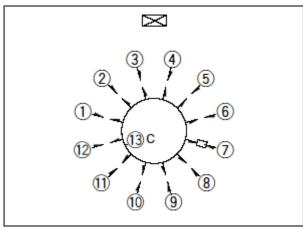
2. The following mark in the above table indicate a stopper with the shaft turned fully counterclockwise when viewed from direction A of the diagrams.

 \simeq

Terminal Configuration



Circuit Diagram



1. Note that the location of C terminal differs depending on the number of positions.

2. The following mark in the above table indicate a stopper with the shaft turned fully counterclockwise when viewed from direction A of the diagrams.



Packing Specifications

Bulk

 Number of packages 1 case / Japan
 60

 (pcs.)
 1 case / export

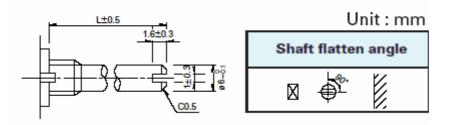
 1 case / export
 240

 Export package measurements (mm)
 400×270×270

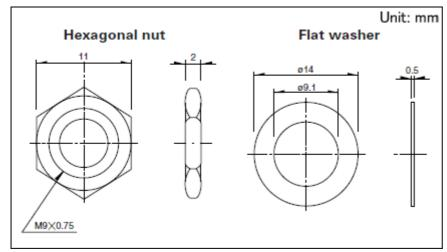
Shaft Style

* Round Shaft with Groove

The shaft shows the position in which it is turned fully counterclockwise.



Attached Parts



The following parts are included with the product.

Soldering Conditions

Reference for Dip Soldering

Items	Preheating temperature	-			
	Preheating time	-			
Dip soldering	Soldering temperature	260±5℃			
	Duration of immersion	10±1s			
Reference for Hand Soldering					
Soldering temperature		350±10℃			
Soldering time		3+1/0s			

Notes are common to this series/models.

- 1. This site catalog shows only outline specifications. When using the products, please obtain formal specifications for supply.
- 2. All the axis are die casting shafts.
- 3. Non shorting type requires external wiring of common terminals.
- 4. Please place purchase orders per minimum order unit (integer).
- 5. Products other than those listed in the above chart are also available. Please contact us for details.