


QR/P Series

Rectangular, High Pin Count, Rack and Panel Crimp Connector



General

The QR/P Series is a plug-in, rectangular, multi-pin count rack and panel connector for the connection and disconnection of power and signal circuits between units and racks of various electronic equipment.

Five different pin counts are available: 4, 8, 12, 16 and 24. Wire connection is performed using crimp termination for easier workability and high reliability.

Hirose's unique ribbon-shaped, male and female dual-purpose contacts assure smooth insertion/removal, making this the ideal rack and panel connector for plug-in connections.

Features

- 1. Margin in the effective mating length due to the plug-in design.
- The males and female housings use the same contacts for a reduction in part procurement and management.
- 3. Floating bushing enables a floating design.
- 4. UL, CSA, TÜV certified.

Product Specifications

Operating Temperature	-10 to +60°C		
B 10 10 00 1	Power	13A Max. (When using 14 AWG)	
Rated Current	Signal	7A Max. (When using 18 AWG)	
5	Power	600V AC	
Rated Voltage	Signal	250V AC	
Contact Resistance	10m Ω Max. (1A DC)		
Insulation Resistance		5000M Ω Min. (500V DC)	
MEL ALL LAY II	Power	3000V AC for 1 min.	
Withstand Voltage	Signal	1000V AC for 1 min.	

Safety Standard		UL	CSA		ΤÜV	
Operating Temperature		-10 to +60°C				
Dotod Voltage	Power	120\/ AC	250V AC	0507.40		250V AC, 300V DC
Rated Voltage	Signal	120V AC		600V AC	125V AC, 150V DC	
	14 AWG	10A	10A	-	100	
Rated Current	16 AWG		8A	1A	10A	
	18 AWG		ЗА		5A	
	20 AWG	3A			2.5A	
	22 AWG	SA SA	2A		4.0	
	24 AWG		1A		1A	

Materials / Finish

Item	Material	Color/Finish	Remarks
Insulator	PBT	Blue	UL94V-0
Contact	Phosphor Bronze	Partial Gold Plating (Nickel Underplating)	_

Product Number Structure

Refer to the chart below when determining the product specifications from the product number. Please select from the product numbers listed in this catalog when placing orders.

Connector Unit

Contact

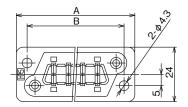
O	Siries Name	QR/P	6	Contact Type	1 : Loose Piece Contact
					2 : Reel Contact
2	No. of Pos.	4, 8, 12, 16, 24	7	Applicable Cable	1:14 to 16 AWG
					2: 18 to 24 AWG
8	Insulator Gender	P : Male Insulation Case	8	Surface	1 : Partial Gold Plating (Nickel Underplating)
		S : Female Insulation Case		Treatment	
4	Contact	C : Crimping	9	Specification	(21) : UL, CSA, TÜV
	Connection				
	Method				
6	Contact Type	X : Male and Female Dual-purpose Contact			

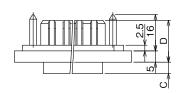


Housing

Male Housing







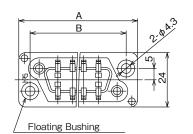
Unit: mm

Part No.	HRS No.	No. of Pos.	А	В	С	D	Purchase Unit
QR/P-4P-C(21)	CL0221-0013-0-21	4	41.0	31.0			
QR/P-8P-C(21)	CL0221-0001-0-21	8	52.0	42.0	F 0	10.5	00
QR/P-12P-C(21)	CL0221-0002-3-21	12	61.0	51.0	5.0 18.5		30pcs per bag
QR/P-16P-C(21)	CL0221-0003-6-21	16	70.0	60.0			
QR/P-24P-C(21)	CL0221-0004-9-21	24	86.5	77.0	5.5	18.0	20pcs per bag

Note: For 14-16 AWG compatible contacts, only 4 can be inserted (both sides). All contacts can be inserted for 4pos.

Female Housing





(Floats 0.4mm Max. in Respect to Center)

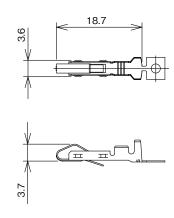
Unit: mm

Part No.	HRS No.	No. of Pos.	Α	В	Purchase Unit	
QR/P-4S-C(21)	CL0221-0014-2-21	4	41.0	31.0		
QR/P-8S-C(21)	CL0221-0005-1-21	8	52.0	42.0	20,,,,,,,,,,,,,,,,,,,,,,,,,,,,,,,,,,,,,	
QR/P-12S-C(21)	CL0221-0006-4-21	12	61.0	51.0	30pcs per bag	
QR/P-16S-C(21)	CL0221-0007-7-21	16	70.0	60.0		
QR/P-24S-C(21)	CL0221-0008-0-21	24	86.5	77.0	20pcs per bag	

Note: For 14-16 AWG compatible contacts, only 4 can be inserted (both sides). All contacts can be inserted for 4pos.

Contact (Male and Female Dual-purpose Contact)

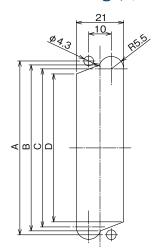


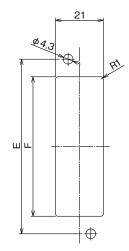


Part No.	HRS No.	Applicable Cable	Type of Packing	Purchase Unit
QR/P-XC-111(12)	CL0221-0009-2-12	14 to 16 AWG	Loose	100pcs per bag
QR/P-XC-211(12)	CL0221-0011-4-12	14 to 16 AWG	Reel	3,500pcs per reel
QR/P-XC-121(12)	CL0221-0010-1-12	18 to 24 AWG	Loose	100pcs per bag
QR/P-XC-221(12)	CL0221-0012-7-12	10 to 24 AWG	Reel	5,000pcs per reel

Panel Mounting Dimensions

Female Housing (QR/P-#S-C)





Attachment from Panel Rear Side

Attachment from Panel Front Side

Unit: mm

Туре		4pos.	8pos.	12pos.	16pos.	24pos.
	А	31.0	42.0	51.0	60.0	77.0
Rear	В	26.5	37.5	46.5	55.5	73.5
Mount	С	23.0	34.0	43.0	52.0	70.0
	D	18.5	29.5	38.5	47.5	65.5
Front	E	31.0	42.0	51.0	60.0	77.0
Mount	F	15.5	26.5	35.5	44.5	62.5

Note: The panel mounting dimensions of the male housing are symmetrical to the female housing in respect to the vertical axis.

Tools



Manual Crimp Tool

Automatic Crimp Tool CM-105C

Extraction Tool

Туре	Part No.	HRS No.	Applicable Contact
Manual Origon Tool	TC-2100-111	CL0250-0027-0-00	QR/P-XC-111
Manual Crimp Tool	TC-2100-121	CL0250-0028-2-00	QR/P-XC-121
Automatic Crimp Tool	AP105-QR/P-XC-1	CL0901-2567-5-00	QR/P-XC-211
Applicator	AP105-QR/P-XC-2	CL0901-2531-8-00	QR/P-XC-221
Extraction Tool	TC-2100-21	CL0250-0009-8-00	-

While Taking into Consideration

Specifications mentioned in this catalog are reference values.

When considering to order or use this product, please confirm the Drawing and Product Specifications sheets.

Use an appropriate cable when using the connector in combination with cables.

If considering usage of a non-specified cable, please contact your sales representative.

If assembly process is done by jigs & tools which are not identified by Hirose, assurance will not be given.

If considering usage for below mentioned applications, please contact your sales representative.

In cases where the application will demand a high level of reliability, such as automotive, medical instruments, public infrastructure, aerospace/ defense etc. Hirose must review before assurance of reliability can be given.