

* UNLESS OTHERWISE SPECIFIED TOLERANCES ON DECIMAL IS:

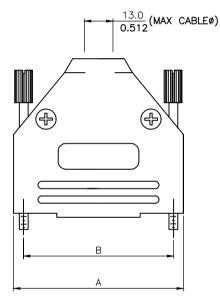
DRAWING UPDATED & Johnny DEC.25-2020
DRAWING UPDATED \$ Johnny March.15-2022

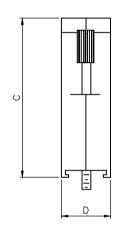
BACKSHELL KIT INCLUDES:

- (2)BACKSHELL HALVES
- (2)4-40 THUMBSCREWS
- (2)HOUSING SCREWS & (2)NUTS
- (1)SET OF COMPRESSION INSERTS-VARIOUS SIZES DIAMETERS:4mm(.157"),5mm(.197"),7mm(.276"),9mm(.351")

NOTE: 37 POSITION HAS (4) HOUSING

SCREWS & (4)NUTS





DIMENSIONS(mm/in)								
	Α		В		С		D	
	ММ	(±0.50)	ММ	(±0.50)	ММ	(±0.50)	ММ	(±0.50)
SIZE	INCH	(±0.02)	INCH	(±0.02)	INCH	(±0.02)	INCH	(±0.02)
9	ММ	31.50	ММ	24.99	ММ	40.50	ММ	15.00
9	INCH	1.240	INCH	0.984	INCH	1.594	INCH	0.591
4.5	ММ	40.00	ММ	33.32	ММ	40.50	ММ	15.00
15	INCH	1.575	INCH	1.312	INCH	1.594	INCH	0.591
25	ММ	54.00	ММ	47.04	ММ	49.50	ММ	15.00
25	INCH	2.126	INCH	1.852	INCH	1.949	INCH	0.591
37	ММ	70.50	ММ	63.50	ММ	54.50	ММ	16.00
3/	INCH	2.776	INCH	2.500	INCH	2.146	INCH	0.630

ORDERING INFORMATON:

SIZE	P/N - KITTED	PRODUCT CODE
9-WAY	6560-0108-01	MHDTPPK9-K
15-WAY	6560-0108-02	MHDTPPK15-K
25-WAY	6560-0108-03	MHDTPPK25-K
37-WAY	6560-0108-04	MHDTPPK37-K

SCALE

MHDTPPK9-DB9S-K=MHDTPPK9-K + MHDB9SS MHDTPPK15-DB15S-K=MHDTPPK15-K + MHDB15SS MHDTPPK25-DB25S-K=MHDTPPK25-K + MHDB25SS MHDTPPK37-DB37S-K=MHDTPPK37-K + MHDB37SS

PLASTIC: ABS UL 94-HB RATED
JACKSCREWS: STEEL-BLACK OXIDE FINISH
M3 HOODSCREWS: STEEL-BLACK OXIDE FINISH
COMPRESSION INSERTS: ABS UL 94-HB RATED
M3 NUTS: STEEL-BLACK OXIDE FINISH
OPERATING TEMP: -55°C TO+110°C

THESE DRAWINGS AND SPECIFICATIONS ARE THE PROPERTY OF MH CONNECTORS AND SHALL NOT BE REPRODUCED, COPIED OR USED AS THE BASIS FOR THE MANUFACTURE OR SALE OF APPARATUS WITHOUT WRITTEN PERMISSION.

 DRAWN
 DATE

 Johnny
 03-15-22

 APPROVED
 DATE

 Victor Lin
 03-15-22

R#HS COMPLIANT

THIS SERIES FULLY CONFORMS TO THE EUROPEAN UNION DIRECTIVES 2011/65/EC AND 2011/65/EC FOR RoHS COMPLIANCY.



MH CONNECTORS, DIVISION OF EDAC

1 OF 2 5.0

DRAWING NO
MHDTPPK SERIES

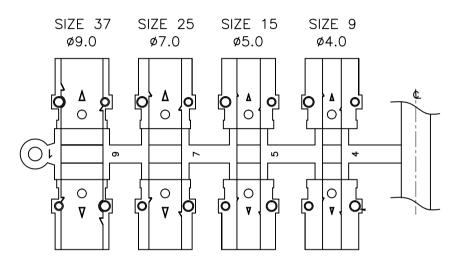
SHEET

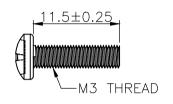
OF

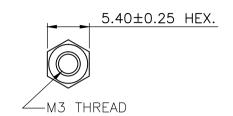
REV:


DRAWING UPDATED (4)
Johnny DEC.25-2020

DRAWING UPDATED (5)
Johnny March.15-2022









F\$HS

THIS SERIES FULLY CONFORMS TO THE EUROPEAN UNION DIRECTIVES 2011/65/EC AND 2011/65/EC FOR RoHS COMPLIANCY.



MH CONNECTORS, DIVISION OF EDAC

THESE DRAWINGS AND SPECIFICATIONS ARE THE PROPERTY OF MH CONNECTORS AND SHALL NOT BE REPRODUCED, COPIED OR USED AS THE BASIS FOR THE MANUFACTURE OR SALE OF APPARATUS WITHOUT

WRITTEN PERMISSION.

Johnny		03–1	5-22	
APPROVED		DATE		
Victor Lir	03-15-22			
SCALE	SHEET	OF	REV:	
	2 0	F 2	5.0	

DATE

DRAWING No
MHDTPPK SERIES

DRAWN

THIS IS A C.A.D. GENERATED DRAWING DO NOT MAKE MANUAL REVISIONS TO MASTER.

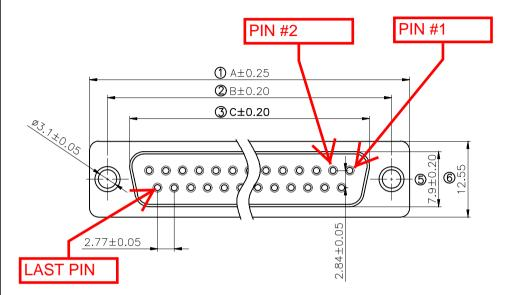


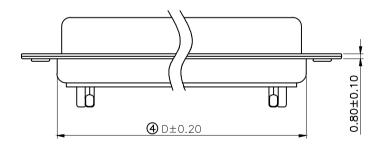
* UNLESS OTHERWISE SPECIFIED TOLERANCES
ON DECIMAL IS: X.X ±0.15
UNIT: MM X.XX ±0.05 UNIT: MM

ANGLE ±1°

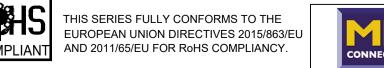
ISSUE NUMBER Original

Update the drawing frame;Current is updated from 5 AMP to 3 AMP. (4) Iven Ou 2024/01/16





PN	PIN	Α	В	С	D
MHDB9SS	09	30.88	24.88	16.17	18.94
MHDB15SS	15	39.20	33.30	24.66	27.50
MHDB25SS	25	53.02	47.04	38.38	41.20
MHDB37SS	37	69.40	63.50	55.20	57.40





Remark:

1.SPECIFICATION:

Rated voltage:250V Rates current:3AMP

Contact resistance:20MΩ MAX

Insulation resistance:1000MΩ MIN.at 500V DC

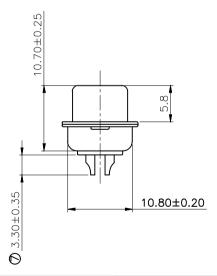
Withstand voltage:500V Per mintute Temperature range:-55 -105 °C

2.MATERIAL:

Plastic:PBT+30% G.F (UL94V-0) BLACK

Terminal:brass ,tin-gold plated

Spcc shell:Spcc front shell is nickel plated back shell is nickel plated



THESE DRAWINGS AND SPECIFICATIONS ARE THE PROPERTY OF MH CONNECTORS AND SHALL NOT BE REPRODUCED. COPIED OR USED AS THE BASIS FOR	DRAWN Johnn	DATE 2012/07/16		
THE MANUFACTURE OR SALE OF APPARATUS WITHOUT WRITTEN PERMISSION.	APPROVED		DATE	
	SCALE	SHEET	OF	REV:
MH CONNECTORS ,	1 : 1	1 0)F 1	4.0
DIVISION OF FDAC	DRAWING No			·

MHDB

SS