

\* UNLESS OTHERWISE SPECIFIED TOLERANCES ON DECIMAL IS:

DRAWING UPDATED 3
Johnny DEC.04-2020

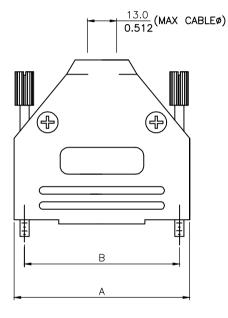
DRAWING UPDATED 4
Johnny March.15-2022

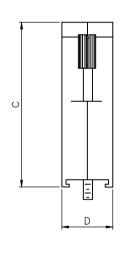
## BACKSHELL KIT INCLUDES:

- (2)BACKSHELL HALVES
- (2)4-40 THUMBSCREWS
- (2)HOUSING SCREWS & (2)NUTS
- (1)SET OF COMPRESSION INSERTS-VARIOUS SIZES DIAMETERS:4mm(.157"),5mm(.197"),7mm(.276"),9mm(.351")

NOTE: 37 POSITION HAS (4) HOUSING

SCREWS & (4)NUTS





MHDTPK9-DB9S-K=MHDTPK9-K + MHDB9SS MHDTPK15-DB15S-K=MHDTPK15-K + MHDB15SS MHDTPK25-DB25S-K=MHDTPK25-K + MHDB25SS MHDTPK37-DB37S-K=MHDTPK37-K + MHDB37SS

| DIMENSIONS(mm/in) |      |         |      |         |      |         |      |         |
|-------------------|------|---------|------|---------|------|---------|------|---------|
|                   | Α    |         | В    |         | С    |         | D    |         |
|                   | ММ   | (±0.50) | ММ   | (±0.50) | ММ   | (±0.50) | ММ   | (±0.50) |
| SIZE              | INCH | (±0.02) | INCH | (±0.02) | INCH | (±0.02) | INCH | (±0.02) |
| 9                 | ММ   | 31.50   | ММ   | 24.99   | ММ   | 40.50   | ММ   | 15.00   |
| 9                 | INCH | 1.240   | INCH | 0.984   | INCH | 1.594   | INCH | 0.591   |
| 4.5               | ММ   | 40.00   | ММ   | 33.32   | ММ   | 40.50   | MM   | 15.00   |
| 15                | INCH | 1.575   | INCH | 1.312   | INCH | 1.594   | INCH | 0.591   |
| 25                | ММ   | 54.00   | ММ   | 47.04   | ММ   | 49.50   | MM   | 15.00   |
|                   | INCH | 2.126   | INCH | 1.852   | INCH | 1.949   | INCH | 0.591   |
| 37                | ММ   | 70.50   | ММ   | 63.50   | ММ   | 54.50   | ММ   | 16.00   |
| 3/                | INCH | 2.776   | INCH | 2.500   | INCH | 2.146   | INCH | 0.630   |

#### ORDERING INFORMATON:

| SIZE   | P/N – KITTED | PRODUCT CODE |
|--------|--------------|--------------|
| 9-WAY  | 6560-0145-01 | MHDTPK9-K    |
| 15-WAY | 6560-0145-02 | MHDTPK15-K   |
| 25-WAY | 6560-0145-03 | MHDTPK25-K   |
| 37-WAY | 6560-0145-04 | MHDTPK37-K   |

PLASTIC: ABS UL 94-HB RATED

PLATING: NICKEL PLATED

JACKSCREWS: STEEL-ZINC PLATED M3 HOODSCREWS: STEEL-ZINC PLATED

COMPRESSION INSERTS: ABS UL 94-HB RATED

M3 NUTS: STEEL-ZINC PLATED OPERATING TEMP: -55°C TO+110°C



THIS SERIES FULLY CONFORMS TO THE EUROPEAN UNION DIRECTIVES 2002/95/EC AND 2002/96/EC FOR RoHS COMPLIANCY.



MH CONNECTORS, DIVISION OF EDAC

THESE DRAWINGS AND SPECIFICATIONS ARE THE PROPERTY OF MH CONNECTORS AND SHALL NOT BE

REPRODUCED. COPIED OR USED AS THE BASIS FOR

WRITTEN PERMISSION.

THE MANUFACTURE OR SALE OF APPARATUS WITHOUT

| DRAWN      | DATE  |          |       |  |  |
|------------|-------|----------|-------|--|--|
| Johnny     |       | 03–1     | 5-22  |  |  |
| APPROVED   |       | DATE     |       |  |  |
| Victor Lir | 1     | 03-15-22 |       |  |  |
| SCALE      | SHEET | OF       | RE\/· |  |  |

 SCALE
 SHEET
 OF
 REV:

 1
 OF
 2
 4.0

DRAWING No

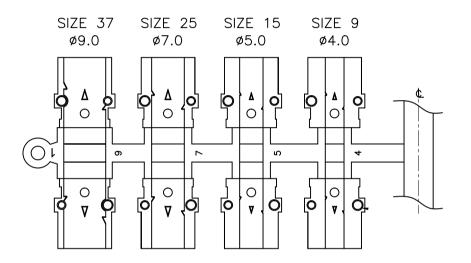
MHDTPK SERIES

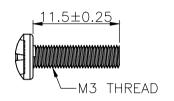


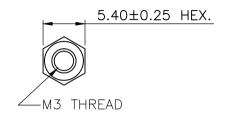
\* UNLESS OTHERWISE SPECIFIED TOLERANCES ON DECIMAL IS:


DRAWING UPDATED 3
Johnny DEC.04-2020

DRAWING UPDATED 4
Johnny March.15-2022









R S COMPLIANT

THIS SERIES FULLY CONFORMS TO THE EUROPEAN UNION DIRECTIVES 2002/95/EC AND 2002/96/EC FOR RoHS COMPLIANCY.



MH CONNECTORS, DIVISION OF EDAC

THESE DRAWINGS AND SPECIFICATIONS ARE THE

PROPERTY OF MH CONNECTORS AND SHALL NOT BE

REPRODUCED, COPIED OR USED AS THE BASIS FOR

WRITTEN PERMISSION.

THE MANUFACTURE OR SALE OF APPARATUS WITHOUT

SCALE SHEET OF REV: 2 OF 2 4.0

DRAWING No
MHDTPK SERIES

THIS IS A C.A.D. GENERATED DRAWING DO NOT MAKE MANUAL REVISIONS TO MASTER.

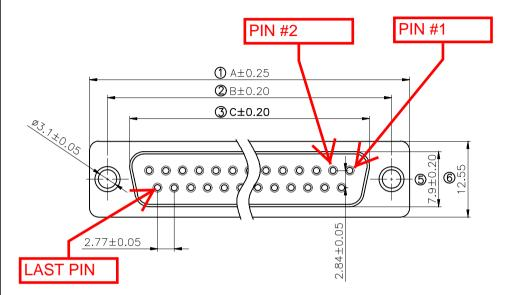


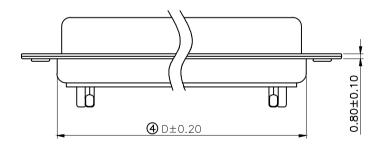
\* UNLESS OTHERWISE SPECIFIED TOLERANCES
ON DECIMAL IS: X.X ±0.15
UNIT: MM X.XX ±0.05 UNIT: MM

ANGLE ±1°

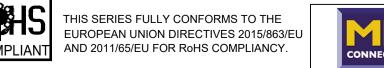
ISSUE NUMBER Original

Update the drawing frame;Current is updated from 5 AMP to 3 AMP. (4) Iven Ou 2024/01/16





| PN       | PIN | Α     | В     | С     | D     |
|----------|-----|-------|-------|-------|-------|
| MHDB9SS  | 09  | 30.88 | 24.88 | 16.17 | 18.94 |
| MHDB15SS | 15  | 39.20 | 33.30 | 24.66 | 27.50 |
| MHDB25SS | 25  | 53.02 | 47.04 | 38.38 | 41.20 |
| MHDB37SS | 37  | 69.40 | 63.50 | 55.20 | 57.40 |





## Remark:

# 1.SPECIFICATION:

Rated voltage:250V Rates current:3AMP

Contact resistance:20MΩ MAX

Insulation resistance:1000MΩ MIN.at 500V DC

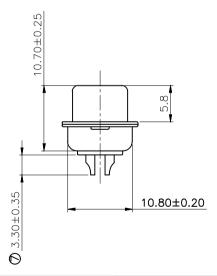
Withstand voltage:500V Per mintute Temperature range:-55 -105 °C

### 2.MATERIAL:

Plastic:PBT+30% G.F (UL94V-0) BLACK

Terminal:brass ,tin-gold plated

Spcc shell:Spcc front shell is nickel plated back shell is nickel plated



| THESE DRAWINGS AND SPECIFICATIONS ARE THE PROPERTY OF MH CONNECTORS AND SHALL NOT BE REPRODUCED. COPIED OR USED AS THE BASIS FOR | DRAWN<br>Johnn | DATE<br>2012/07/16 |      |      |
|--|----------------|--------------------|------|------|
| THE MANUFACTURE OR SALE OF APPARATUS WITHOUT WRITTEN PERMISSION.   | APPROVED       |                    | DATE |      |
|  | SCALE          | SHEET              | OF   | REV: |
| MH CONNECTORS ,  | 1 : 1          | 1 0                | )F 1 | 4.0  |
| DIVISION OF FDAC   | DRAWING No     |                    |      | ·    |

MHDB

SS