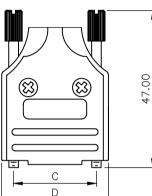
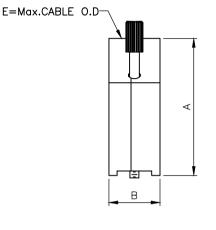
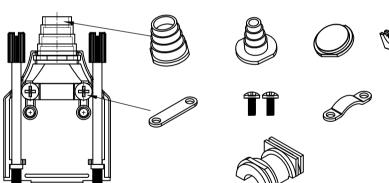
THIS IS A C.A.D. GENERATED DRAWING DD NDT MAKE MANUAL REVISIONS TD MASTER.

BACKSHELL KIT INCLUDES: (2)BACKSHELL HALVES (2)STRAIN RELIEF CLAMPS (2)STRAIN RELIEF SCREWS (2)MOUNTING SCREWS (2)THUMBSCREWS (1)GORMMET (1)GORMMET SET







BACKSHELL: MATERIAL: PLATING: COMPRESSION INSERT: 4-40 THUMBSCREWS: HOUSING SCREWS: STRAIN RELIEF CLAMP: STRAIN RELIEF SCREWS: OPERATING TEMP: DIE CAST ZINC ALLOY NICKEL PLATED ABS-UL RECOGNIZED STEEL-Zn PLATED STEEL-Zn PLATED STEEL-NICKEL PLATED STEEL-Zn PLATED -40°C TO+120°C



THIS SERIES FULLY CONFORMS TO THE EUROPEAN UNION DIRECTIVES 2002/95/EC AND 2002/96/EC FOR RoHS COMPLIANCY.



With '

With '

With '

NO "

* UNLESS OTHERWISE SPECIFIED TOLERANCES ON DECIMAL IS: ANGLE ± 1* UNIT: MM

No "MH" Logo 9Pin =MHEE-9-NL-K No "MH" Logo 15Pin=MHEE-15-NL-K No "MH" Logo 25Pin=MHEE-25-NL-K

DIMENSIONS(mm/in)						
SIZE	A ±.30 ±.012	B ±.50 ±.020	C ±.25 ±.010	D ±1.3 ±.051	E	
9	41.3	15.4	24.99	32.2	13.0	
	1.626	0.606	0.984	1.268	0.512	
15	43.3	15.4	33.32	40.6	13.0	
	1.705	0.606	1.312	1.598	0.512	
25	49.5	15.4	47.04	54.5	13.0	
	1.949	0.606	1.852	2.146	0.512	
37	54.3	15.4	63.50	70.7	13.0	
	2.138	0.606	2.500	2.783	0.512	

DRAWN

DRAWING No

	SIZE	P/N – KITTED	
"MH" Logo	9-WAY	6560-0137-01	
"MH" Logo	15-WAY	6560-0137-02	
"MH" Logo	25-WAY	6560-0137-03	
MH" Logo	37-WAY	6560-0137-04	

THESE DRAWINGS AND SPECIFICATIONS ARE THE PROPERTY OF MH CONNECTORS AND SHALL NOT BE REPRODUCED, COPIED OR USED AS THE BASIS FOR THE MANUFACTURE OR SALE OF APPARATUS WITHOUT WRITTEN PERMISSION.

MH CONNECTORS .

DIVISION OF EDAC

Johnny 11-24-15 APPROVED DATE Victor Lin 11-24-15 SCALE SHEET OF 1 : 1 1 OF

MHEEXX-K

PRODUCT CODE

MHEE-9-K

MHFF-15-K

MHEE-25-K

MHEE-37-K

DATE