

可LUII 10/	ATION FOR A 、 认	书 书
Product	DYNAMIC	SPEAKER
Part No.	HDK-181308ZA-6P2 (RoHS)	
Customer		
Sustomer Part No.		
Approved By	Checked By	Made By
王台平 OCT-18-2018	曹丽萍 OCT-18-2018	LILY OCT-18-2018
常州华	龙电子有	限公司



1. Specification

HDK-181308ZA-6P2 (RoHS)

	ITEM	SPECIFICATIONS			
01	Туре	Dynamic speaker			
02	Dimension	External diameter 18*13 mm			
03	Rated Input Power	0.7W In 1cc Box			
04	Max. Input Power	1.0W In 1cc Box For 1 Minute			
05	Impedance	8 ohm ± 15% at 1000Hz.			
06	Resonance Frequency (Fo)	600Hz ± 20% (in free air)			
	Resonance Frequency (Fo)	900Hz ± 20% (in 1cc box)			
07	Sensitivity (S.P.L.)	100±3 dB /2.37V/5cm at 2.0KHz In 1cc Box			
08	Frequency Range	Fo – 10KHz			
09	Total Harmonics Distortion	Max 10% at 1 KHz,1.0V In 1cc Box			
10	Dustproof and waterproof	IP67			
11	Weight	1.5g ± 5%g			
12	Appearance	Should not exist any obstacle to be harmful to normal operation; damages, cracks, rusts and distortions, etc.			
13	Operation Test	Must be normal at program source – 0.7W			
14	Buzz, Rattle, etc.	Must be normal at sine wave 0.89Vrms (in free air) /2.37Vrms(in 1.0cc box) from F0~10KHz			
15	Polarity	When positive voltage is applied to the terminal marked (+), diaphragm should move to the front.			
16	Terminal Strength	Capable of withstand 1kg load for 30 seconds without resulting in any damage or rejection.			
17	Temperature	Operating temperature: -30℃ to +70℃ Storage temperature: -40℃ to +85℃			



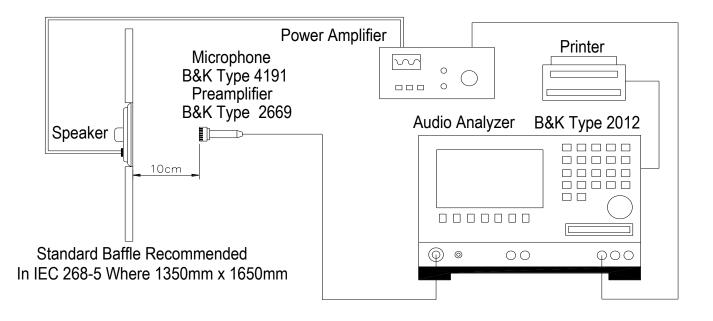
2-1.Test Condition

Standard Temperature : $15 \sim 35 ^{\circ}$ C Relative humidity : $25\% \sim 85\%$, Atmospheric pressure : 860mbar to 1060mbar. Basic Temperature : $20\pm3 ^{\circ}$ C Relative humidity : $60\% \sim 70\%$,

Atmospheric pressure : 860mbar to 1060mbar

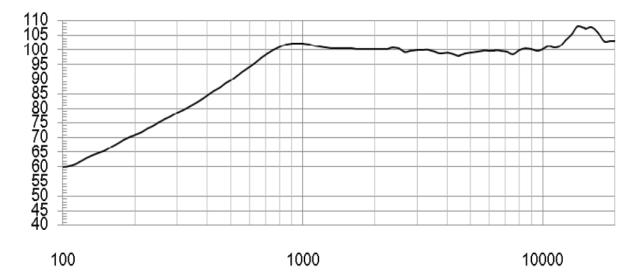
2-2.Standard Test Fixture

Input Power : 0.7W (2.37V)
Zero Level : -dB
Mode : SPEAKER
potentiometer Range : 50dB
Sweep Time : 0.5sec

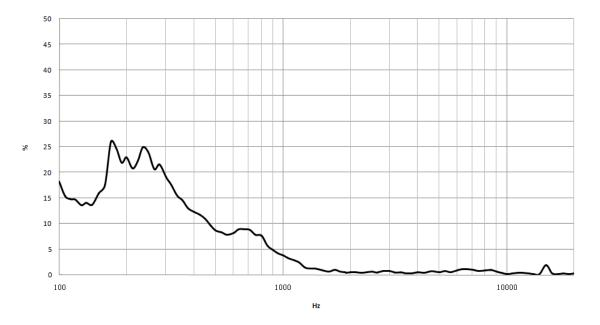




2-3. Frequency Response Curve

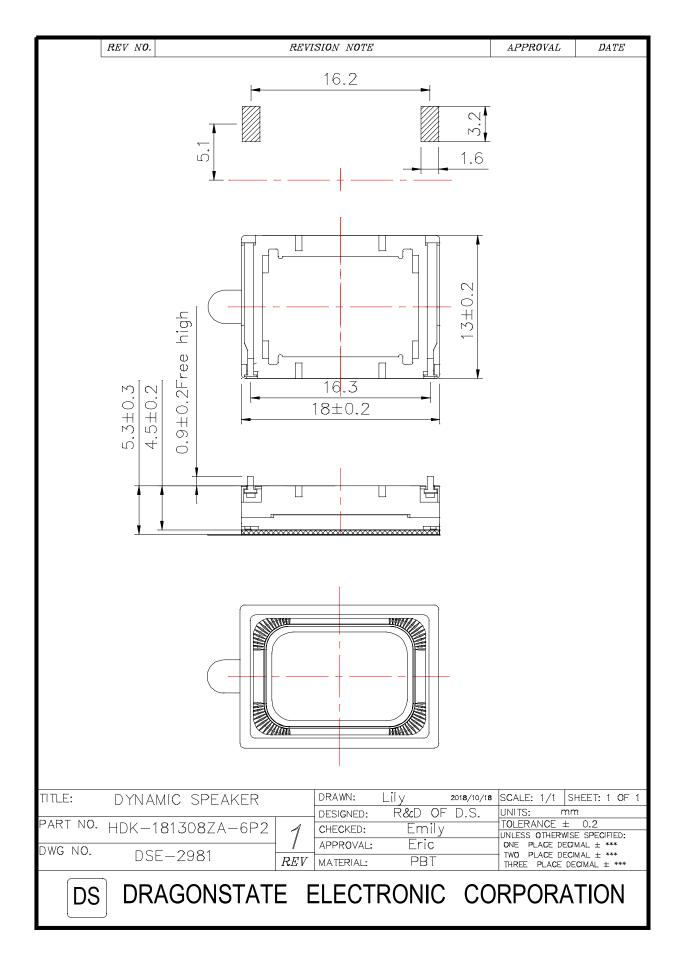


Typical Thd Curve





3.Dimension





4.Reliablity Tests

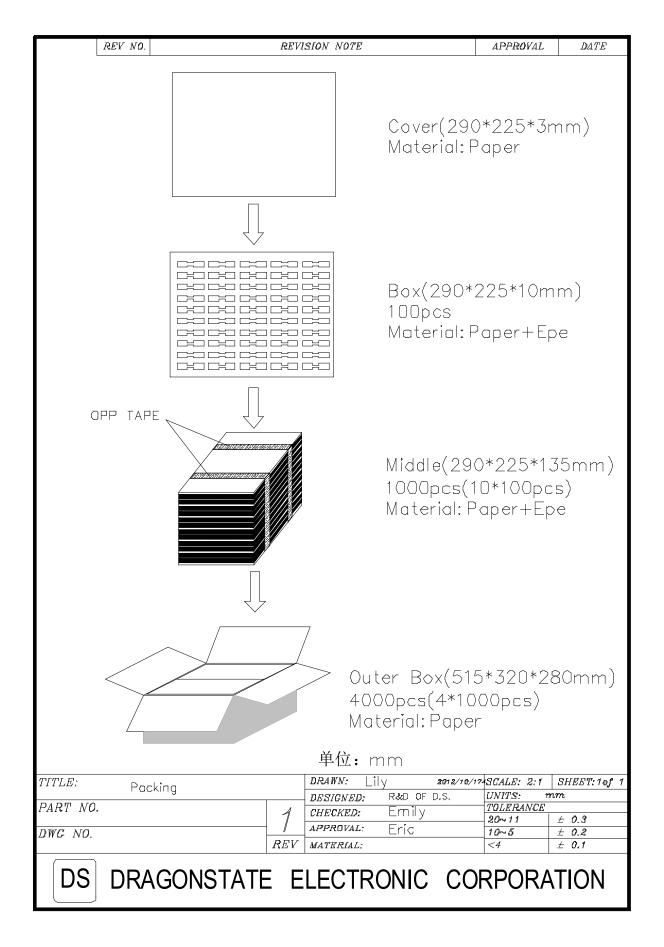
Items.		Specifications				
01	High temp. Test	Keep 96 hours at +70 $^\circ\!\mathrm{C}\pm\!3^\circ\!\mathrm{C}$ and leave 3 hours in normal temperature and then check				
02	Low temp. Test	Keep 96 hours at -30 $^\circ\!\mathrm{C}$ $\pm 3 ^\circ\!\mathrm{C}$ and leave 3 hours in normal temperature and then check				
03	Humidity test	Keep 96 hours at + $60^{\circ}C \pm 3^{\circ}C$ relative humidity 95% and leave 3 hours in normal temperature and then checked.				
04	Temp./Humidity cycle	The part shall be subjected 5 cycles. One cycle shall be 12 hours and consist of; $90 \sim 95 \% \text{ RH}$ 25°C 0.5hr 0.5hr 0.5hr 0.5hr 0.5hr 0.5hr 0.5hr 0.5hr 0.5hr				
05	Thermal cycle test.	Low temperature: $-30^{\circ}C \pm 3^{\circ}C$, temperature:+70 $^{\circ}C \pm 3^{\circ}C$, cycle: 1 hour/cycle each, and then keep 5 cycles in a room.				
06	Vibration	10~200~10Hz sin-wave sweep 15min. 5G(constant) X,Y, Z 3 direction. 2 hours each, total 6 hours.				
07	Fix drop test	Fix on jig. Then drop from 152cm height to the concrete floor X, y, z 6 direction. 5 times each, total 30 times.				
08	Free drop test	Free drop from 100cm height to the concrete floor X, y, z 6 direction. 1 times each, total 6 times.				
09	Rated Power test	Rated Power white noise is applied for 96 hours in 1cc box				
10	Max Power test	Max power 1 min on – 2 min off 10 cycles in 1cc box				
11	Terminal strength test	Capable of withstand 1kg load for 30 seconds without resulting in any damage or rejection.				
12	Protection against liquids	Protected against 30 minutes of immersion under 1M pressure				
Crit	Criterion: After these test , the change of S.P.L shall be within $\pm 3~ extrm{dB}$.					

SOLDERING CONDITION

Recommend using constant branding iron in **15 ~ 30W**, and in temperature range **350±10°C**. Soldering time not over **3** seconds.



5.Packing





6. . History Change Record

Change Items	Date	Note	Drawn by	Checked by
	2018-10-18	First Issue	Lily 2018-10-18	王台平 2018-10-18