





# VLQ69273x21J

Vehicular 4-Port MIMO Antenna 698-960 MHz/1710-2700 MHz/2300-2700 MHz/4900-5900 MHz/GNSS

The Laird Connectivity vehicular four-port MIMO antenna covers the 698-960/1710-2700 MHz and 2300-2700/4900-5900 MHz frequency ranges with an added global navigational antenna. Configured with two 3G/4G ports, one dual band Wi-Fi port and a fourth port configured with a GNSS navigational antenna.

Connector options include, but not limited to, SMA male connectors for 3G/4G LTE and GNSS ports with an RPSMA male connector for the Wi-Fi port. The housing incorporates a low-profile, rugged design that meets IP67, EN61373 Shock & Vibration and EN50155 Temperature and Humidity standards. The antenna also features high impact, UV-resistant polycarbonate plastic radome available in black or white.

#### **APPLICATIONS**

- FirstNet/Public Safety
- Passenger Fleet

- Commercial Vehicle Fleet
- Rail Transit

ELECTRICAL SPECIFICATIONS				
Number of Ports	2x- 3G/4G LTE		1x- Wi-Fi	
Operating Frequency, (MHz)	698-960	1710-2700	2300-2700	4900-5900
Peak Gain - Average* (dBi)	2.0	3.6	4.8	4.4
Peak Gain - Max* (dBi)	3.3	4.6	5.5	5.3
Gain Horizon 30° - Max (dBi)*	N/A	N/A	N/A	4.1
VSWR- Average**	1.3	1.3	1.3	1.2
VSWR- Max**	2.0	2.0	2.0	2.0
Isolation** LTE1 to LTE2 (dB)	-13	-19	-23	-38
Isolation** LTE1 to Wi-Fi (dB)	-24	-18	-22	-38
Isolation** LTE2 to Wi-Fi (dB)	-24	-19	-24	-39
Nominal Impedance (Ohms)	50			
Max Power - Ambient 25°C/77oF (W)	50			
Polarization	Vertical Linear			
Azimuth Beamwidth	360o- Omnidirectional			

<sup>\*</sup> Measured on 1 ft (30.48 cm) diameter ground plane

<sup>\*\*</sup> Measured on 1 ft (30.48 cm) diameter ground plane and 17 ft (518 cm)

MECHANICAL SPECIFICATIONS			
Dimensions - diameter x height - mm (in.)	132 x 75 (5.20 x 2.9)		
Weight - kg (lbs)	0.95 (2.1)		
Cable Type	LMR®-195 or equivalent		
Mounting	P- Mount		
Radome and Base Plate Material	PC, UL94 - VO Rating, UV Stable		

ENVIRONMENTAL SPECIFICATIONS			
Operating Temperature - °C (°F)	-30 to +70 (-22 to +158)		
Storage Temperature - °C (°F)	-40 to +85 (-40 to +185)		
Shock and Vibration Tests	EN61373 Compliant		
Temperature and Humidity Tests	EN50155 Compliant		
Ingress Protection Rating	IP67		
Material Substance Compliance	RoHS		

GNSS ANTENNA SPECIFICATIONS				
Model Number	VHP69273x21J			
Number of Ports	1x- GNSS			
Frequency Band (MHz)	Beidou GPS GLONASS			
Frequency of Operation (MHz)	1561.098 ± 2.046	1602.0 ± 5.0		
Amplifier Gain (dB)	28 dB ± 3			
Nominal Impedance (Ohms)	50 Ω			
Output VSWR	< 2:1			
DC Voltage	2.5 - 7 Vdc			
Current Consumption, mA	8.5 ± 3 ( at 3.0V)			
Input Max Power, dBm	-10			
Out of Band Rejection, dBc	> 80 (698- 960 MHz)	> 80 (1428- 2700 MHz)	> 70 (4900- 5800 MHz)	
Working/Storage Temperature	-40°C - +85°C (-40°F - +185°F)			
Connector	SMA-Male			
Cable - Exposed Length	RG174-518.2 cm (17 ft.)			

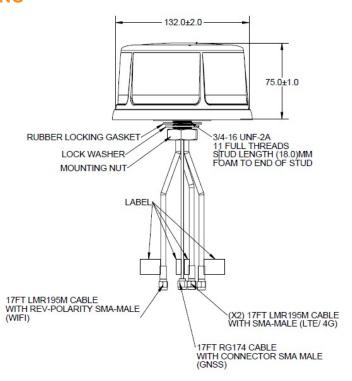
# **CONFIGURATION**

PART NUMBER	CABLE LENGTH	CONNECTOR LTE PORTS	CONNECTOR WI-FI PORTS	COLOR	NAVIGATION
VLQ69273B21J-518A	5.18m (17ft)	SMA Male	RPSMA Male	Black	GNSS
VLQ69273W21J-518A	5.18m (17ft)	SMA Male	RPSMA Male	White	GNSS

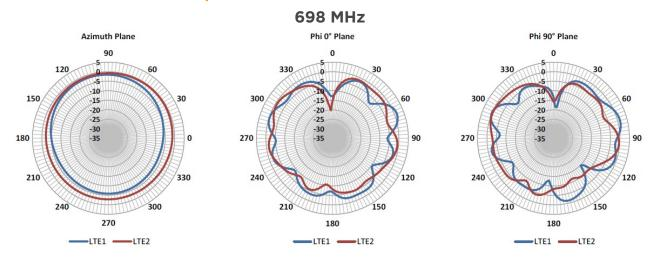
#### PACKAGING INFORMATION

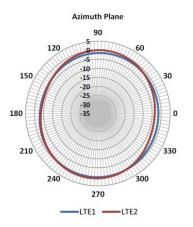
PACKAGE DIMENSIONS	CARTON	MASTER CARTON	AIR PALLET	OCEAN PALLET
Number of Antennas	4	8	192	240
Height- mm (in.)	305 (12.0)	305 (12.0)	1363 (53.66)	1668 (65.67)
Length- mm (in.)	525 (20.7)	525 (20.7)	1200 (47.24)	1200 (47.24)
Width- mm (in.)	132 (5.22)	265 (10.4)	800 (31.5)	800 (31.5)
Shipping Weight- kg (lb.)	4.3 (9.4)	8.5 (19)	215 (474)	266 (586)

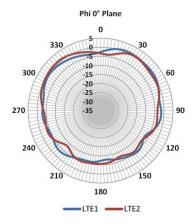
## **MECHANICAL DRAWING**

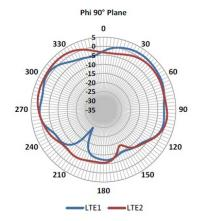


## **RADIATION PATTERNS-LTE/CELL PORTS**

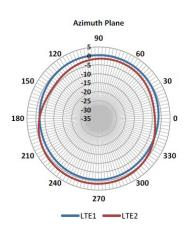


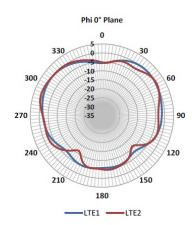


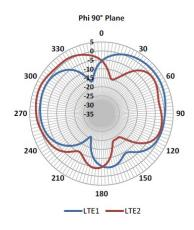


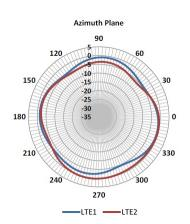


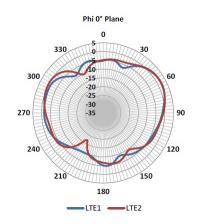
## 960 MHz

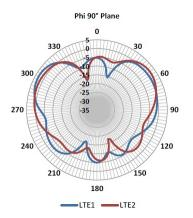


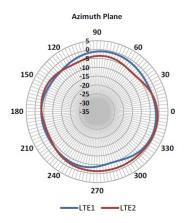


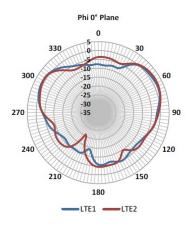


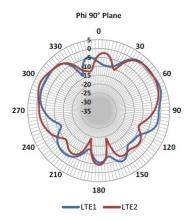




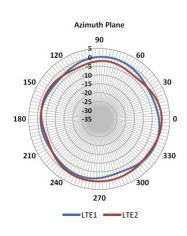


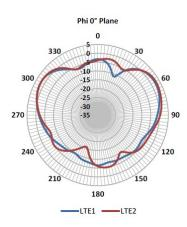


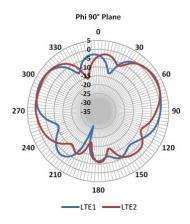


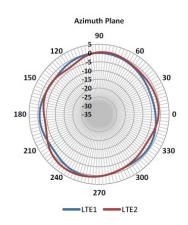


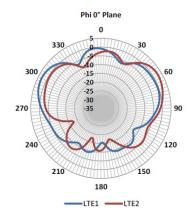
## 1930 MHz

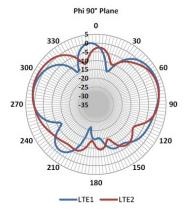


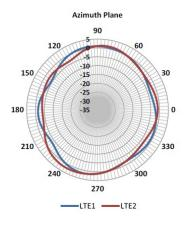


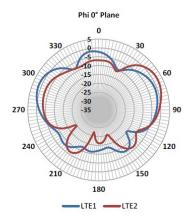


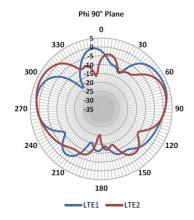




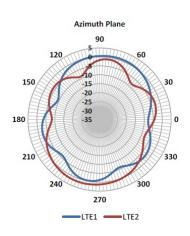


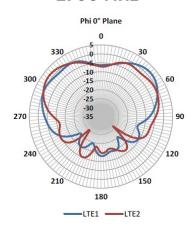


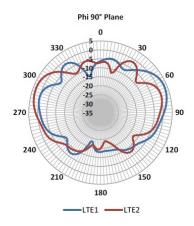




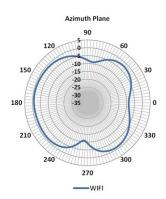
## 2700 MHz

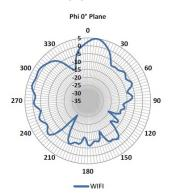


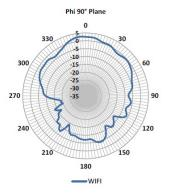


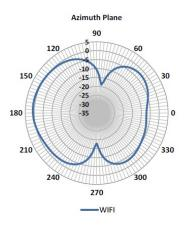


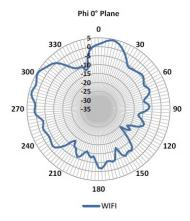
## **RADIATION PATTERNS- WIFI PORTS**

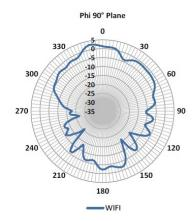




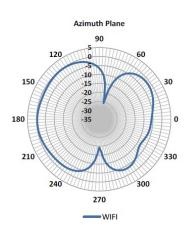


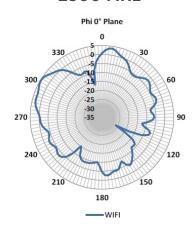


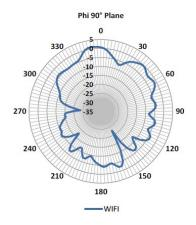


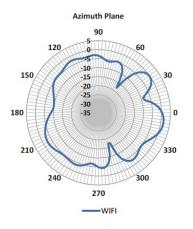


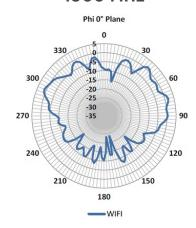
## 2500 MHz

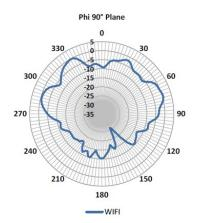


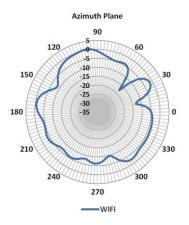


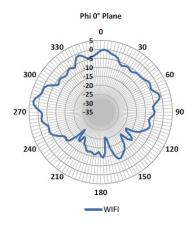


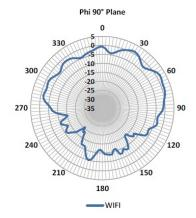




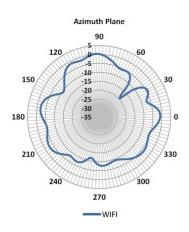


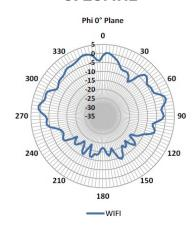


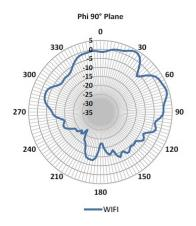


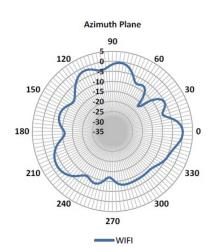


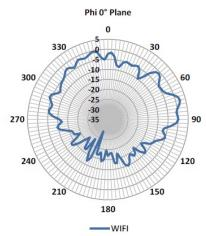
## 5725MHz

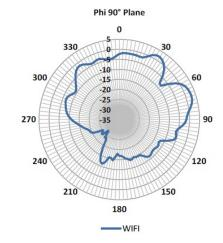












#### TE TECHNICAL SUPPORT CENTER

USA: +1 (800) 522-6752 +1 (905) 475-6222 Canada: Mexico: +52 (0) 55-1106-0800 Latin/S. America: +54 (0) 11-4733-2200 Germany: +49 (0) 6251-133-1999 +44 (0) 800-267666 UK: +33 (0) 1-3420-8686 France: Netherlands: +31 (0) 73-6246-999 China: +86 (0) 400-820-6015

#### te.com

TE Connectivity, TE Connectivity (logo) and Every Connection Counts are trademarks. All other logos, products and/or company names referred to herein might be trademarks of their respective owners.

The information given herein, including drawings, illustrations and schematics which are intended for illustration purposes only, is believed to be reliable. However, TE Connectivity makes no warranties as to its accuracy or completeness and disclaims any liability in connection with its use. TE Connectivity's obligations shall only be as set forth in TE Connectivity's Standard Terms and Conditions of Sale for this product and in no case will TE Connectivity be liable for any incidental, indirect or consequential damages arising out of the sale, resale, use or misuse of the product. Users of TE Connectivity products should make their own evaluation to determine the suitability of each such product for the specific application.

TE warrants to the original end user customer of its products that its products are free from defects in material and workmanship. Subject to conditions and limitations TE will, at its option, either repair or replace any part of its products that prove defective because of improper workmanship or materials. This limited warranty is in force for the useful lifetime of the original end product into which the TE product is installed. Useful lifetime of the original end product may vary but is not to exceed five (5) years from the original date of the end product purchase.

©2021 TE Connectivity. All Rights Reserved.

11/21 Original

