

Description: 25254 GNSS-GPS

&GLONASS&BEIDOU Patch Antenna

PART NUMBER: ANT2525B00FTGNSSS

Features:

- Size: 25x25x4 mm
- Support BD2 & GPS & Glonass
- · High radiation efficiency
- · Pin-solder process
- RoHS compliant



Applications:

- Navigation device
- Telematics box
- Fleet management

In the effort to improve our products, we reserve the right to make changes judged to be necessary. CONFIDENTIAL AND PROPRIETARY INFORMATION

This document contains confidential and proprietary information of Pulse Electronics, Inc. (Pulse) and is protected by copyright, trade secret and other state and Yede all laws. Its receipt or possession does not convey any rights to reproduce, disclose its contents, or to manufacture, use or sell anything it may describe. Reproduction, disclosure or use without specific written authorization of Pulse is strictly forbidden. For more information:



Description: 25254 GNSS-GPS

&GLONASS&BEIDOU Patch Antenna

PART NUMBER: ANT2525B00FTGNSSS

ELECTRICAL SPECIFICATIONS

Working Frequency

Gain

VSWR./Return Loss

Polarization

Axis Ratio

Impedance

Operating Temperature

1559~1610 MHz 5.16 dBic (Typ.) 2.0 Max. /10.0 dB Min

Right Hand Circular Polarization

≦12 dB

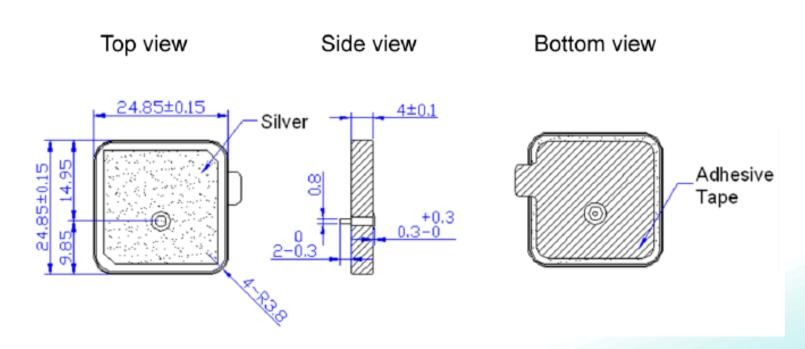
50 Ω

- 40~105 °C

NOTE

- 1. Based on 70×70 mm² square ground plane.
- 2. Centre frequency will be offset to working frequency while changes of customer's housing and ground plane.
- 3. Please contact local sales if you need customized design to gain optimum antenna performance.

MECHANICAL DRAWING



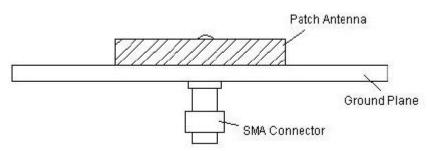


Description: 25254 GNSS-GPS

&GLONASS&BEIDOU Patch Antenna

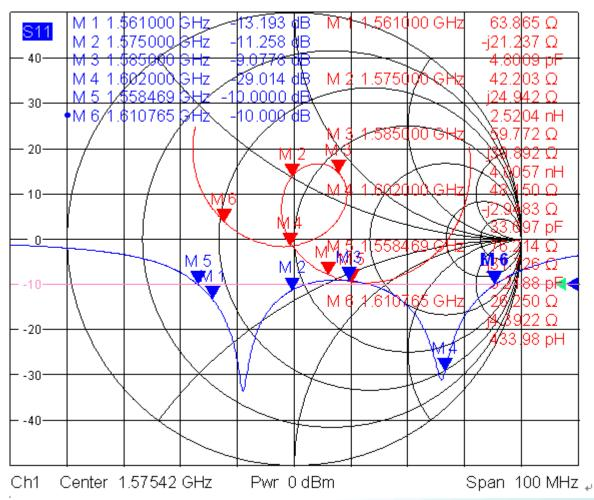
PART NUMBER: ANT2525B00FTGNSSS

REFERENCE DESIGN OF EVALUATION BOARD



GND plane size: 70 *70 mm2

Evaluation Board



Return Loss

In the effort to improve our products, we reserve the right to make changes judged to be necessary. CONFIDENTIAL AND PROPRIETARY INFORMATION



Description: 25254 GNSS-GPS

&GLONASS&BEIDOU Patch Antenna

PART NUMBER: ANT2525B00FTGNSSS

REFERENCE DESIGN OF EVALUATION BOARD

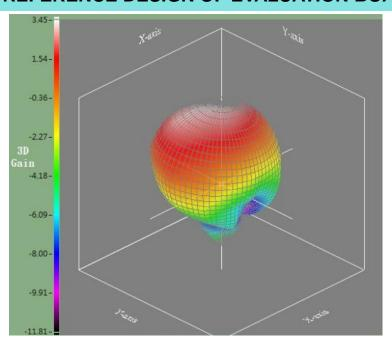


Fig. 4 Radiation Pattern (Frequency = 1559 MHz)

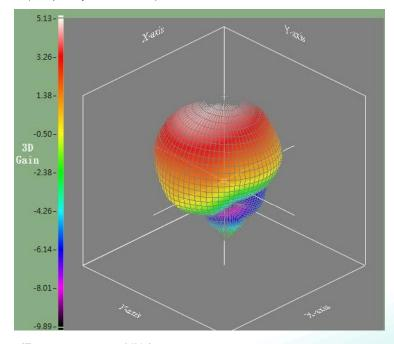


Fig 5 Radiation Pattern (Frequency = 1575 MHz)

In the effort to improve our products, we reserve the right to make changes judged to be necessary. CONFIDENTIAL AND PROPRIETARY INFORMATION



Description: 25254 GNSS-GPS

&GLONASS&BEIDOU Patch Antenna

PART NUMBER: ANT2525B00FTGNSSS

REFERENCE DESIGN OF EVALUATION BOARD

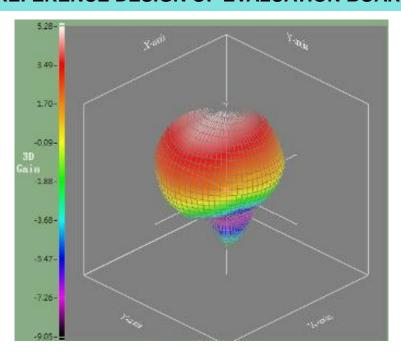


Fig. 6 Radiation Pattern (Frequency = 1585 MHz)

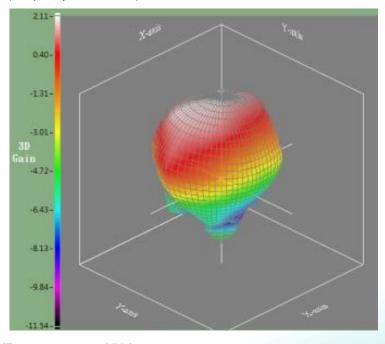


Fig 7 Radiation Pattern (Frequency = 1602 MHz)

In the effort to improve our products, we reserve the right to make changes judged to be necessary. CONFIDENTIAL AND PROPRIETARY INFORMATION



Description: 25254 GNSS-GPS

&GLONASS&BEIDOU Patch Antenna

PART NUMBER: ANT2525B00FTGNSSS

REVISION HISTORY

Revision	Date	Description	
Version 1	Oct 14 2020	- New issue	