Data sheet

3RA2125-0JA23-0AK6



Fuseless motor starter Direct start 600VAC Size S0 0.7-1A 110/120VAC 50/60HZ screw connection For screw mounting Or 35 mm rail-mounting Type of coordination 2 IQ = 150 KA Also full fills type Of coordination 1 1NO+1NC (MSP) 1NO+1NC (contactor)

product brand name	SIRIUS		
product designation	non-fused motor starter 3RA2		
design of the product	direct starter		
manufacturer's article number			
of the supplied contactor	3RT2023-1AK60		
 of the supplied circuit-breakers 	3RV2011-0JA15		
of the supplied link module	3RA2921-1AA00		
General technical data			
size of the circuit-breaker	S00		
size of load feeder	S0		
product extension auxiliary switch	Yes		
insulation voltage with degree of pollution 3 at AC rated value	690 V		
degree of pollution	3		
surge voltage resistance rated value	6 kV		
shock resistance according to IEC 60068-2-27	6g / 11 ms		
mechanical service life (switching cycles) of contactor typical	10 000 000		
type of assignment	2		
Ambient conditions			
ambient temperature			
during operation	-20 +60 °C		
during storage	-50 +80 °C		
during transport	-55 +80 °C		
Main circuit			
number of poles for main current circuit	3		
design of the switching contact	electromechanical		
adjustable current response value current of the current-dependent overload release	0.7 1 A		
operating voltage			
rated value	690 V		
at AC-3 rated value maximum	690 V		
operating frequency rated value	50 60 Hz		
operational current at AC-3 at 400 V rated value	0.85 A		
operating power at AC-3			
at 400 V rated value	250 W		
● at 500 V rated value	370 W		
at 690 V rated value	550 W		
Control circuit/ Control			
control supply voltage at AC			

at 50 Hz rated value		110 \	1		
at 50 Hz rated value at 50 Hz rated value		110 V 88 121 V			
at 60 Hz rated value at 60 Hz rated value		120 \			
at 60 Hz rated value at 60 Hz rated value		96 132 V			
apparent holding power of magnet coil at	AC:	7.2 VA			
inductive power factor with the holding po		0.28			
Auxiliary circuit					
number of NC contacts for auxiliary conta	ects	2			
number of NO contacts for auxiliary contact		2			
Protective and monitoring functions		2			
trip class		CLASS 10			
design of the overload release		thermal (bimetallic)			
response value current of instantaneous sho	rt-circuit trip	13 A			
unit					
UL/CSA ratings					
yielded mechanical performance [hp]					
 for 3-phase AC motor 					
— at 575/600 V rated value		0.5 h	р		
Short-circuit protection					
product function short circuit protection		Yes			
design of the short-circuit trip		magnetic			
conditional short-circuit current (Iq)					
• at 400 V according to IEC 60947-4-1 r	ated value	153 000 A			
Installation/ mounting/ dimensions					
mounting position		vertical			
fastening method		Snap-mounted to DIN rail or screw-mounted with additional push-in lug			
height		193.1 mm			
width		45 mm			
depth		97.1 mm			
required spacing					
 for grounded parts 					
— forwards		10 mm			
— backwards		0 mm			
— upwards		30 mm			
— at the side		9 mm			
— downwards		10 m	m		
for live parts					
— forwards		10 mm			
— backwards		0 mm			
— upwards		30 mm			
— downwards		10 m			
— at the side		9 mm			
Connections/ Terminals					
type of electrical connection for main current	ctrical connection for main current circuit screw-type terminals				
type of connectable conductor cross-sect	tions				
for main contacts stranded			1 10 mm², 2x (2.5 6 mm²)		
at AWG cables for main contacts		2x (16 12), 2x (14 8)			
connectable conductor cross-section for main finely stranded with core end processing	n contacts	1 6 mm²			
Safety related data					
3			1 000 000		
proportion of dangerous failures with high demand rate according to SN 31920		73 %	73 %		
protection class IP on the front according to IEC 60529		IP20	IP20		
touch protection on the front according to IEC 60529 finger-safe, for vertical contact from the front					
Certificates/ approvals					
General Product Approval	For use in ha		Declaration of Conformity	other	





Further information

Information- and Downloadcenter (Catalogs, Brochures,...)

https://www.siemens.com/ic10

Industry Mall (Online ordering system)

https://mall.industry.siemens.com/mall/en/en/Catalog/product?mlfb=3RA2125-0JA23-0AK6

Cax online generator

http://support.automation.siemens.com/WW/CAXorder/default.aspx?lang=en&mlfb=3RA2125-0JA23-0AK6

Service&Support (Manuals, Certificates, Characteristics, FAQs,...)

https://support.industry.siemens.com/cs/ww/en/ps/3RA2125-0JA23-0AK

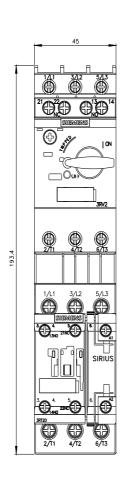
Image database (product images, 2D dimension drawings, 3D models, device circuit diagrams, EPLAN macros, ...)

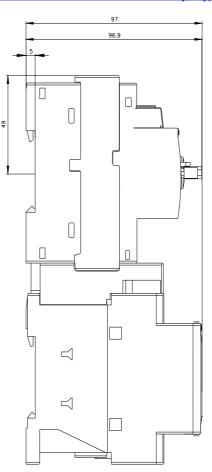
http://www.automation.siemens.com/bilddb/cax_de.aspx?mlfb=3RA2125-0JA23-0AK6&lang=en

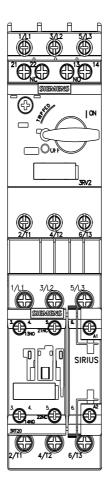
Characteristic: Tripping characteristics, I2t, Let-through current

https://support.industry.siemens.com/cs/ww/en/ps/3RA2125-0JA23-0AK6/char

Further characteristics (e.g. electrical endurance, switching frequency)
http://www.automation.siemens.com/bilddb/index.aspx?view=Search&mlfb=3RA2125-0JA23-0AK6&objecttype=14&gridview=view1







last modified: 12/15/2020 ☑