Potter & Brumfield | Potter & Brumfield KUP

TE Internal #: 5-1393117-5

Power Relays, Industrial Panel Plug-In, Monostable, DC, 1250 mW Coil Power Rating DC, 10000 Ω Coil Resistance, Potter & Brumfield KUP

View on TE.com >



Relays & Contactors > Relays > Power Relays



Power Relay Type: Industrial Panel Plug-In Coil Magnetic System: Monostable, DC

Coil Power Rating DC: 1250 mW

Coil Resistance: 10000Ω

Coil Special Features: UL Coil Insulation Class B

Features

Product Type Features

Power Relay Type	Industrial Panel Plug-In
Electrical Characteristics	
Insulation Initial Dielectric Between Coil & Contact Class	1500 – 2500 V
Insulation Initial Dielectric Between Contacts & Coil	2200 Vrms
Actuating System	DC
Insulation Initial Dielectric Between Open Contacts	1200 Vrms
Contact Limiting Making Current	10 A
Contact Limiting Short-Time Current	10 A
Contact Limiting Continuous Current	10 A
Coil Power Rating Class	1000 – 1500 mW
Insulation Initial Dielectric Between Adjacent Contacts	2200 Vrms
Insulation Initial Resistance	100 ΜΩ
Contact Limiting Breaking Current	10 A
Coil Magnetic System	Monostable, DC
Coil Power Rating DC	1250 mW
Coil Resistance	10000 Ω
Coil Special Features	UL Coil Insulation Class B
Coil Voltage Rating	110 VDC



Contact Switching Load (Min)	300mA @ 12V
Contact Voltage Rating	240 VAC
Body Features	
Product Weight	85 g[2.988 oz]
Contact Features	
Contact Arrangement	2 Form C (CO)
Contact Current Class	16 A
Contact Current Rating (Max)	10 A
Contact Material	AgCdO
Contact Number of Poles	2
Relay Terminal Type	Quick Connect, Solder
Mechanical Attachment	
Relay Mounting Type	Bracket, Panel Mount
Dimensions	
Dimensions Length Class (Mechanical)	40 – 50 mm
	40 – 50 mm 30 – 40 mm
Length Class (Mechanical)	
Length Class (Mechanical) Height Class (Mechanical)	30 – 40 mm
Length Class (Mechanical) Height Class (Mechanical) Width Class (Mechanical)	30 – 40 mm 30 – 40 mm
Length Class (Mechanical) Height Class (Mechanical) Width Class (Mechanical) Product Width	30 – 40 mm 30 – 40 mm 38.9 mm[1.531 in]
Length Class (Mechanical) Height Class (Mechanical) Width Class (Mechanical) Product Width Product Length	30 – 40 mm 30 – 40 mm 38.9 mm[1.531 in] 48.4 mm[1.906 in]
Length Class (Mechanical) Height Class (Mechanical) Width Class (Mechanical) Product Width Product Length Product Height	30 – 40 mm 30 – 40 mm 38.9 mm[1.531 in] 48.4 mm[1.906 in]
Length Class (Mechanical) Height Class (Mechanical) Width Class (Mechanical) Product Width Product Length Product Height Usage Conditions	30 – 40 mm 38.9 mm[1.531 in] 48.4 mm[1.906 in] 35.7 mm[1.405 in]
Length Class (Mechanical) Height Class (Mechanical) Width Class (Mechanical) Product Width Product Length Product Height Usage Conditions Environmental Ambient Temperature Class	30 – 40 mm 38.9 mm[1.531 in] 48.4 mm[1.906 in] 35.7 mm[1.405 in]
Length Class (Mechanical) Height Class (Mechanical) Width Class (Mechanical) Product Width Product Length Product Height Usage Conditions Environmental Ambient Temperature Class Environmental Ambient Temperature (Max)	30 – 40 mm 30 – 40 mm 38.9 mm[1.531 in] 48.4 mm[1.906 in] 35.7 mm[1.405 in] 50 – 70 °C 70 °C[158 °F]
Length Class (Mechanical) Height Class (Mechanical) Width Class (Mechanical) Product Width Product Length Product Height Usage Conditions Environmental Ambient Temperature Class Environmental Ambient Temperature (Max) Operating Temperature Range	30 – 40 mm 30 – 40 mm 38.9 mm[1.531 in] 48.4 mm[1.906 in] 35.7 mm[1.405 in] 50 – 70 °C 70 °C[158 °F]

Product Compliance

For compliance documentation, visit the product page on TE.com>

EU RoHS Directive 2011/65/EU	Compliant with Exemptions
EU ELV Directive 2000/53/EC	Not Compliant
China RoHS 2 Directive MIIT Order No 32, 2016	Restricted Materials Above Threshold



EU REACH Regulation (EC) No. 1907/2006

Current ECHA Candidate List: JUNE 2023

(235)

Candidate List Declared Against: JUNE

2022 (224)

SVHC > Threshold:

Cadmium oxide (10% in component part)

Article Safe Usage Statements:

Use personal protective equipment as required. Do not eat, drink or smoke when using this product. Recycle if possible and dispose of the article by following all applicable governmental regulations relevant to your geographic location.

Halogen Content

Low Halogen - Br, Cl, F, I < 900 ppm per homogenous material. Also BFR/CFR/PVC

Free

Solder Process Capability

Not applicable for solder process capability

Product Compliance Disclaimer

This information is provided based on reasonable inquiry of our suppliers and represents our current actual knowledge based on the information they provided. This information is subject to change. The part numbers that TE has identified as EU RoHS compliant have a maximum concentration of 0.1% by weight in homogenous materials for lead, hexavalent chromium, mercury, PBB, PBDE, DBP, BBP, DEHP, DIBP, and 0.01% for cadmium, or qualify for an exemption to these limits as defined in the Annexes of Directive 2011/65/EU (RoHS2). Finished electrical and electronic equipment products will be CE marked as required by Directive 2011/65/EU. Components may not be CE marked. Additionally, the part numbers that TE has identified as EU ELV compliant have a maximum concentration of 0.1% by weight in homogenous materials for lead, hexavalent chromium, and mercury, and 0.01% for cadmium, or qualify for an exemption to these limits as defined in the Annexes of Directive 2000/53/EC (ELV). Regarding the REACH Regulation, the information TE provides on SVHC in articles for this part number is based on the latest European Chemicals Agency (ECHA) 'Guidance on requirements for substances in articles' posted at this URL: https://echa.europa.eu/guidance-documents/guidance-on-reach

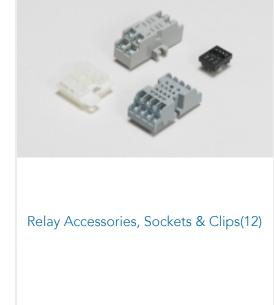
Compatible Parts






Also in the Series | Potter & Brumfield KUP



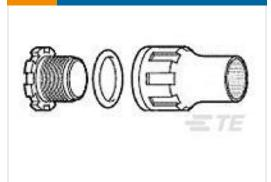


Customers Also Bought





TE Part #5499160-9 A/L UNIV HDR 40P VERT SHT LAT



TE Part #967279-001 CES-2



TE Part #52264-1 TERMINAL R PG 6 3/8





TE Part #4-1393104-6 KRPA-11DG-48=KRPA



TE Part #NB10802001 ATUM-32/8-0-STK



7022AC=RLY,STD,OFF,2P 120VAC,1





TE Part #4-1423164-8 7022SD=RLY,STD,O,FF,2P,250VDC



Documents

CAD Files

3D PDF

3D

Customer View Model

ENG_CVM_CVM_5-1393117-5_D.2d_dxf.zip

English

Customer View Model

ENG_CVM_CVM_5-1393117-5_D.3d_igs.zip

English

Customer View Model

ENG_CVM_CVM_5-1393117-5_D.3d_stp.zip

English

By downloading the CAD file I accept and agree to the **Terms and Conditions** of use

Datasheets & Catalog Pages

KUP Series Panel Plug-in Relay

English

Product Specifications

Power Relays, Industrial Panel Plug-In, Monostable, DC, 1250 mW Coil Power Rating DC, 10000 Ω Coil Resistance, Potter & Brumfield KUP



Definitions General Purpose Relays

English

Agency Approvals

UL

English