





MTRA61274Cx2

M2M MIMO Antenna 617-960 MHz/1350-2700 MHz

The user experience requirements will become more demanding over the next couple of years. The resources of today's mobile broadband networks are becoming insufficient as operators offer broadband multimedia access anywhere to meet the increased demand. The MIMO Phantom MTRAxx antennas are multi-protocol to support multiple applications with one antenna and are new members of Laird Connectivity's industry-leading Phantom series. They support high quality 2G, 3G, 4G, 5G, Cellular, ISM 868, ISM 900, SIGFOX, LoRaWAN, and the unlicensed 2.4 GHz band.

They are engineered for high reliability and they support 2x2 MIMO for better throughput. The MTRA61274Cx2 antenna is an excellent addition to new designs, or as a replacement for existing SISO phantom antennas suitable for both metallic and nonmetallic surfaces.

FEATURES AND BENEFITS

- Covers 617-960 MHz and 1350-2700 MHz
- 2G, 3G, 4G, 5G, Cellular, WLAN, ISM, SIGFOX, LoRaWAN, unlicensed 2.4 GHz

APPLICATIONS

- IoT and M2M
- Smart metering and AMI
- Remote monitoring and control

- Omnidirectional high gain patterns
- Rugged IP67 for vehicle and fixed installations
- Industrial and energy
- Automation, robotics, and AI

ELECTRICAL SPECIFICATIONS

					MEDAG	10740.0				
Antenna Model	MTRA61274Cx2									
Number of Ports	2									
Operating Frequency (MHz)	617-698	698- 824	824- 894	880- 960	1350- 1550	1690- 1880	1850- 1990	1910- 2180	2300- 2500	2500 2700
Peak Gain – Average (dBi)*	2.4	3.1	2.8	2.7	2.7	3.6	3.9	3.5	3.6	2.9
Peak Gain - Max (dBi)*	3.2	4.0	4.0	3.4	4.7	4.1	4.1	4.2	4.0	3.4
Peak Gain- Max, No Ground Plane (dBi)	3.6	3.9	5.1	5.1	2.5	3.1	2.9	2.8	2.6	2.8
VSWR - Max*	2.5									
VSWR – Max, No Ground Plane	3.0									
VSWR Average*, Port 1	1.4	1.8	1.9	1.9	1.5	1.3	1.4	1.8	1.8	1.9
VSWR Average*, Port 2	1.4	1.8	1.9	1.9	1.5	1.3	1.4	1.8	1.8	1.8
Port-to-Port Isolation* (dB)	-8	-10	-10	-10	-15	-17	-18	-18	-18	-25
Port-to-Port Isolation, No Ground Plane (dB)	-7	-7	-8	-8	-15	-23	-22	-21	-24	-30
Nominal Impedance (Ohms)	50									
Polarization	Linear vertical									
Azimuth Beamwidth (°)	360, Omnidirectional									
Max Power - Ambient 25°C (W)	50									

* - Measured on a one-foot ground plane.

MECHANICAL SPECIFICATIONS	
Dimensions – L x W x H – mm (inches)	130 x 84 x 95 (5.12 x 3.31 x 3.74)
Weight - g (oz.)	343 (12.1)
Radome/Baseplate Material	PC, UL94 VO Rating, UV Stable

ENVIRONMENTAL SPECIFICATIONS	
Operating Temperature - °C (°F)	-30 to +70°C (-22 to +158°F)
Storage Temperature – °C (°F)	-40 to +85°C (-40 to +185°F)
Material Substance Compliance	RoHS
Ingress Protection	IP67 (when installed on a hard, flat surface)

CONFIGURATION

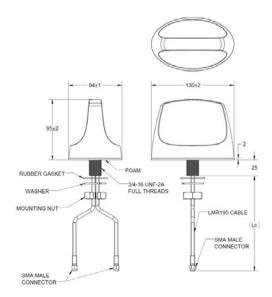
PART NUMBER	CABLE TYPE	CABLE LENGTH	CONNECTOR	COLOR
MTRA61274CB2-001	LMR®-195 or equivalent	610 mm (24 in.)	SMA- male	Black
MTRA61274CW2-001	LMR®-195 or equivalent	610 mm (24 in.)	SMA- male	White

Note: Specifications vary with different types of cable, different lengths of cables and connectors. Contact Laird for detailed specifications.

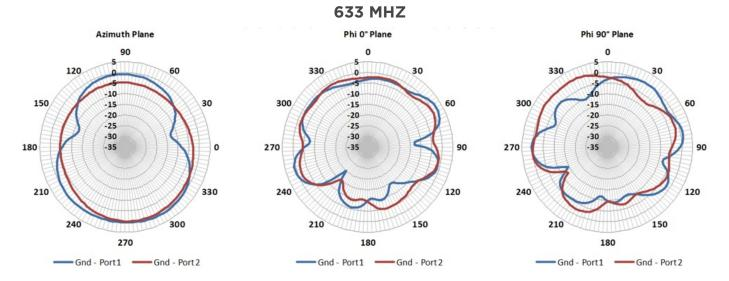
PACKAGING INFORMATION

PACKAGED DIMENSIONS	MASTER CARTON	AIR PALLET	OCEAN PALLET
Number of Antennas	20	480	600
Height – cm (in.)	30.0 (11.8)	135 (53.2)	165 (65.0)
Length – cm (in.)	52.5 (20.7)	105 (41.3)	105 (41.3)
Width – cm (in.)	26.5 (10.4)	79.5 (31.3)	79.5 (31.3)
Shipping Weight - kg (lbs.)	7.36 (16.2)	190 (419)	230 (507)

MECHANICAL DRAWING

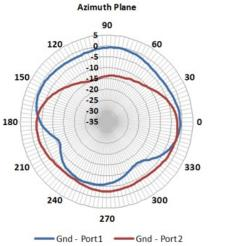


RADIATION PATTERNS- ON GROUND PLANE

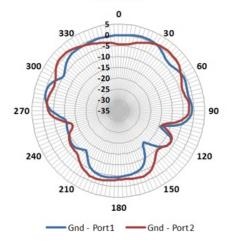


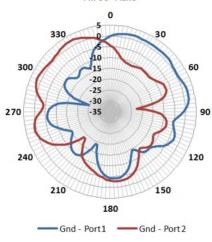


725 MHZ Phi 0° Plane

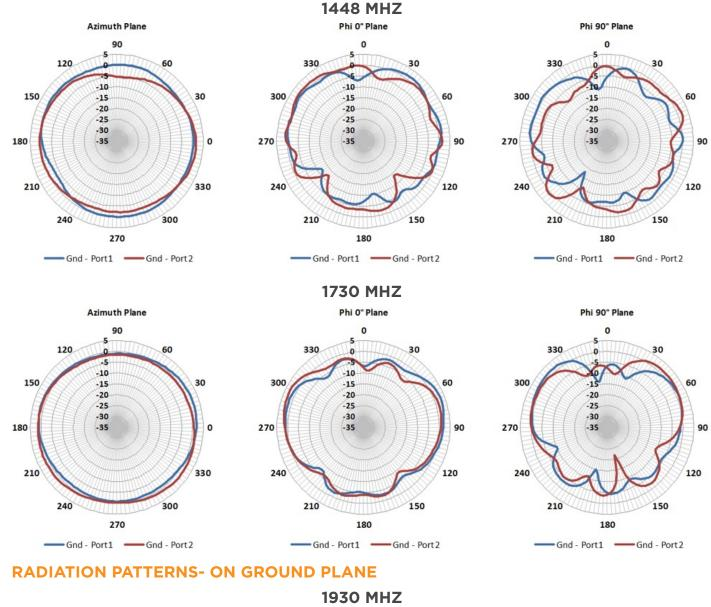


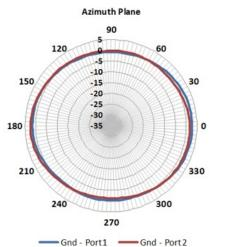
Azimuth Plane

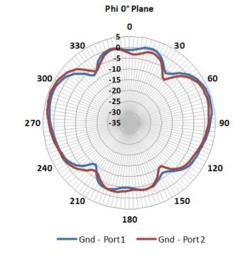


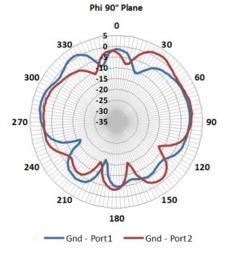


Phi 90° Plane

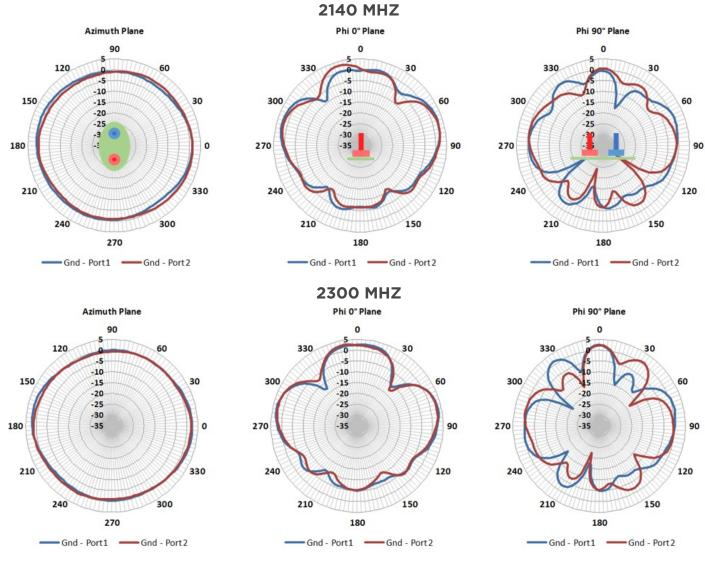




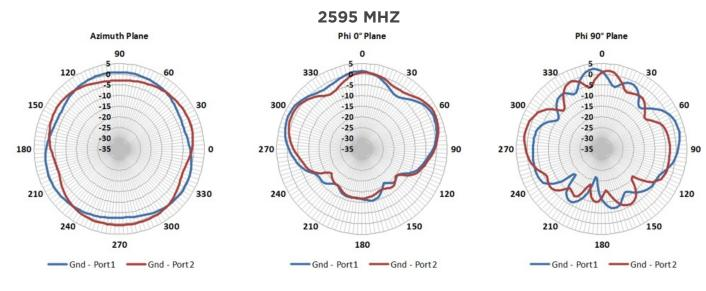


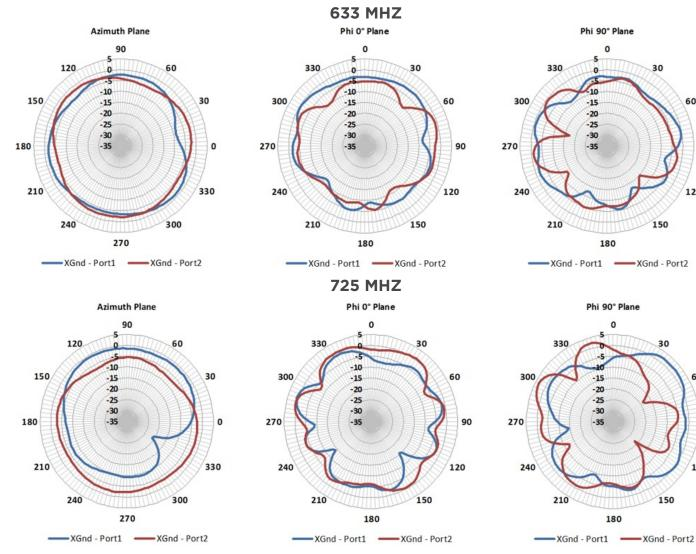


DATA AND DEVICES / MTRA61274CX2



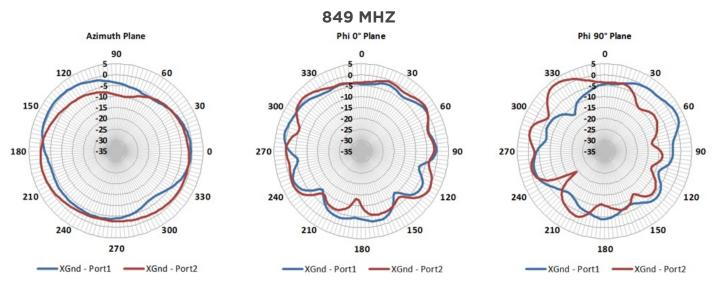
RADIATION PATTERNS- ON GROUND PLANE

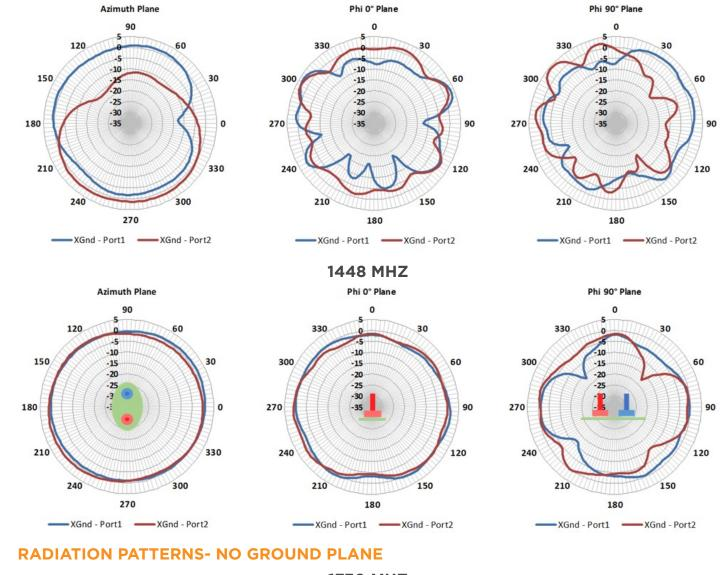




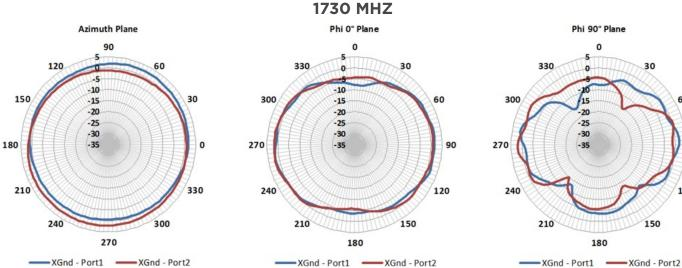
RADIATION PATTERNS- NO GROUND PLANE

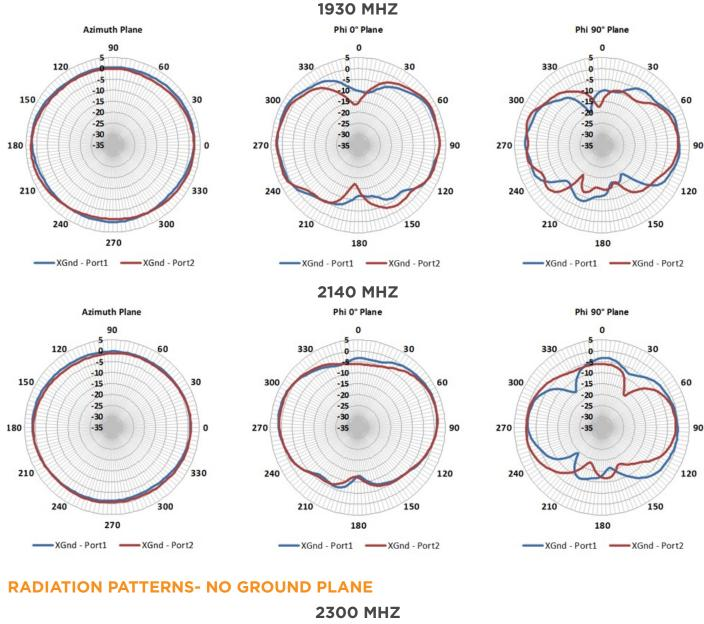
RADIATION PATTERNS- NO GROUND PLANE

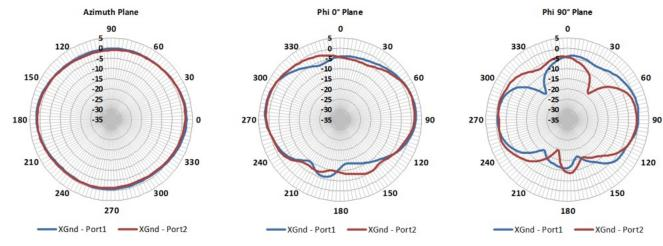


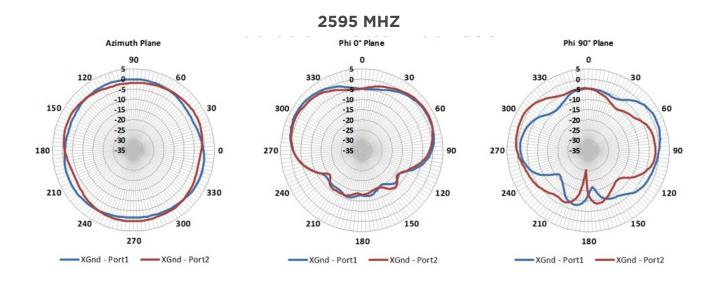


925 MHZ









TE TECHNICAL SUPPORT CENTER

USA:	+1 (800) 522-6752
Canada:	+1 (905) 475-6222
Mexico:	+52 (0) 55-1106-0800
Latin/S. America:	+54 (0) 11-4733-2200
Germany:	+49 (0) 6251-133-1999
UK:	+44 (0) 800-267666
France:	+33 (0) 1-3420-8686
Netherlands:	+31 (0) 73-6246-999
China:	+86 (0) 400-820-6015

te.com

TE, and TE connectivity (logo) are trademarks owned or licensed by the TE Connectivity Ltd. family of companies. All other logos, products and/or company names referred to herein might be trademarks of their respective owners.

The information given herein, including drawings, illustrations and schematics which are intended for illustration purposes only, is believed to be reliable. However, TE Connectivity makes no warranties as to its accuracy or completeness and disclaims any liability in connection with its use. TE Connectivity's obligations shall only be as set forth in TE Connectivity's Standard Terms and Conditions of Sale for this product and in no case will TE Connectivity be liable for any incidental, indirect or consequential damages arising out of the sale, resale, use or misuse of the product. Users of TE Connectivity products should make their own evaluation to determine the suitability of each such product for the specific application.

TE Connectivity warrants to the original end user customer of its products that its products are free from defects in material and workmanship. Subject to conditions and limitations TE Connectivity will, at its option, either repair or replace any part of its products that prove defective because of improper workmanship or materials. This limited warranty is in force for the useful lifetime of the original end product into which the TE Connectivity product is installed. Useful lifetime of the original end product may vary but is not warrantied to exceed one (1) year from the original date of the end product purchase.

©2022 TE Connectivity. All Rights Reserved.

08/22 Original

