

PSG4/PSF4

current sensing power shunt



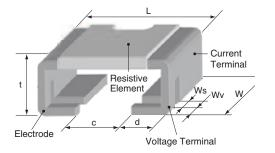


features

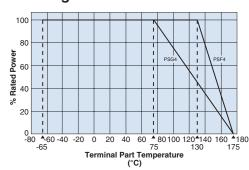
- Correcter electric current detection is possible with 4-terminal construction
- Excellent T.C.R. achieved (±50×10⁻⁶/K)
- Ultra low resistance, suitable for large current sensing
- Automatic mounting machines are applicable
- Suitable for reflow soldering (Not suitable for flow soldering)
- Products meet EU RoHS requirements
- AEC-Q200 tested

dimensions and construction

Туре	Resist.	Dimensions inches (mm)						
(Inch Size Code)	(Ω)	L	W	d	С	Ws	Wv	t
PSG4	0.5m	.272±.010 (6.9±0.25)		.079±.004 (2.0±0.1)	_	.039±.004 (1.0±0.1)	.028±.010 (0.7±0.1)	.120±.008 (3.05±0.2)
(2725)	1m							.110±.008 (2.8±0.2)
PSF4 (1216)	0.5m	.118±.004 (3.0±0.1)	.150±.004 (3.8±0.1)		.037±.006 (0.95±0.15)			.071±.004
	1m							(1.8±0.1)



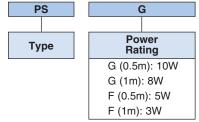
Derating Curve

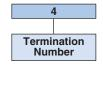


When the terminal part temperature of the resistor exceeds the rated terminal part temperature shown, the power shall be derated according to the derating curve.

Please refer to "Introduction of the derating curve based on the terminal part temperature" in the beginning of our catalog before use.

ordering information










L5	00
	ninal stance
4 digits: values le 100mΩ expresse	ess than are
mΩ with	

 $\begin{array}{l} \text{decimal Ex:} \\ 0.5\text{m}\Omega \text{ - L500} \\ \text{1m}\Omega \text{ - 1L00} \end{array}$



Contact us when you have control request for environmental hazardous material other than the substance specified by EU RoHS.

For further information on packaging, please refer to Appendix A.

Specifications given herein may be changed at any time without prior notice. Please confirm technical specifications before you order and/or use.

4/13/20



PSG4/PSF4

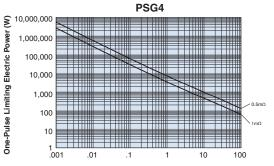
current sensing power shunt

applications and ratings

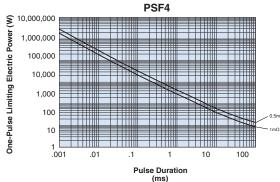
Part Designation	Power Rating (Current Rating)	T.C.R. (ppm/°C) Max.	Resistance Range	Resistance Tolerance	Rated Terminal Part Temperature	Operating Temperature Range
PSG4	10W (141A)	. 50	0.5 m Ω	F: ±1%	75°C	-65°C to +175°C
P5G4	8W (89A)	±50	1mΩ			
PSF4	5W (100A)	. 50	0.5 m Ω	F: ±1%	130°C	
P3F4	3W (54A)	±50	1mΩ			

environmental applications

One-Pulse Limiting Electric Power



Pulse Duration (ms)



The maximum applicable voltage is equal to the max. overload voltage. Please ask us about the resistance characteristic of continuous applied pulse.

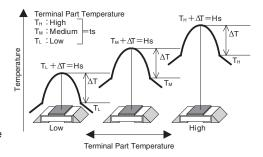
The pulse endurance values are not assured values, so be sure to check the products on actual equipment when you use them.

Thermal Resistance

Туре	Resistance (Ω)	Rth (°C/W)		
PSG4	0.5m	9		
	1m	12		
PSF4	0.5m	8		
	1m	14		

Rth=(Hs-ts)/Power

Regarding the temperature rise, the value of the temperature varies per conditions and board for use since the temperature is measured under our measuring conditions. Please refer to us before use.



The temperature of the resistor will increase the same ⊿T from the standard terminal part temperature regardlless of the ambient temperature when the same power is applied. This is because there is hardly any heat dissipation from the resistor surface to the ambient air.

Performance Characteristics

	Requirement Δ R ±%			
Parameter	Limit	Typical	Test Method	
T.C.R.	Within specified		+25°C/+125°C	
Overload (Short time)	±0.5%	±0.1%	PSG4 $(0.5m\Omega)$: 30W for 5 seconds; PSG4 $(1m\Omega)$: 20W for 5 seconds PSF4 $(0.5m\Omega)$: 15W for 5 seconds; PSF4 $(1m\Omega)$: 9W for 5 seconds	
Resistance to Solder Heat	±0.5%	±0.1%	260°C ± 5°C, 15 seconds ± 1 second	
Rapid Change of Temperature	±0.5%	±0.1%	-55°C (30 minutes), +150°C (30 minutes), 1,000 cycles	
Moisture Resistance	±0.5%	±0.05%	85°C ± 3°C, 85% ± 3% RH, 1000 hours, 10% Bias	
Endurance at Rated Terminal Part Temperature	±1.0%	±0.5%	PSG4: Terminal part temperature: 75°C ± 3°C, 1000 hours, 1.5 hr ON, 0.5 hr OFF cycle PSF4: Terminal part temperature: 130°C ± 3°C, 1000 hours, 1.5 hr ON, 0.5 hr OFF cycle	
Low Temperature Exposure ±0.5% ±0.01%		±0.01%	-65°C, 1000 hours	
High Temperature Exposure	±1%	±0.6%	+175°C, 1,000 hours	

Specifications given herein may be changed at any time without prior notice. Please confirm technical specifications before you order and/or use.