

TE Internal #: 2085117-1

Rectangular Power Connectors, Connector Assembly, Plug, Wire-to-

Board, 24 Position, 2.5 mm [.098 in] Centerline, Printed Circuit


Board, UL 94V-0

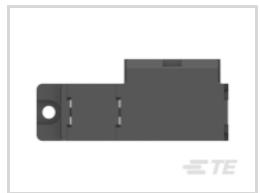
View on TE.com >




Connectors > Power Connectors > Rectangular Power > Rectangular Power Connectors











Rectangular Power Connector Type: Connector Assembly

Connector & Housing Type: Plug
Connector System: Wire-to-Board

Number of Positions: 24

Centerline (Pitch): 2.5 mm [.098 in]

## **Features**

## Product Type Features

Rectangular Power Connector Type	Connector Assembly
Connector & Housing Type	Plug
Connector System	Wire-to-Board
Sealable	No
Connector & Contact Terminates To	Printed Circuit Board

## **Configuration Features**

Number of Positions	24
PCB Mount Orientation	Right Angle
Number of Signal Positions	24
Number of Rows	3

### **Contact Features**

Contact Mating Area Plating Material	Gold
Contact Retention Within Housing	Without
Contact Type	Pin



PCB Contact Termination Area Platir	g Material Tin
-------------------------------------	----------------

#### **Termination Features**

Termination Method to Wire & Cable	Crimp
Termination Method to Printed Circuit Board	Through Hole - Press-Fit
Mechanical Attachment	

**Board Mount** 

# Housing Features

Connector Mounting Type

Centerline (Pitch)	2.5 mm[.098 in]
Housing Color	Black
Housing Material	Polyphthalamide

## **Dimensions**

## Operation/Application

Circuit Application	Signal	

## **Industry Standards**

UL Flammability Rating	UL 94V-0
Glow Wire Rating	Standard Part - Not Glow Wire

## **Packaging Features**

# **Product Compliance**

For compliance documentation, visit the product page on TE.com>

EU RoHS Directive 2011/65/EU	Compliant
EU ELV Directive 2000/53/EC	Compliant
China RoHS 2 Directive MIIT Order No 32, 2016	No Restricted Materials Above Threshold
EU REACH Regulation (EC) No. 1907/2006	Current ECHA Candidate List: JUNE 2023 (235) Candidate List Declared Against: JAN 2021 (211) Does not contain REACH SVHC
Halogen Content	Not Low Halogen - contains Br or Cl > 900 ppm.
Solder Process Capability	Wave solder capable to 265°C



#### Product Compliance Disclaimer

This information is provided based on reasonable inquiry of our suppliers and represents our current actual knowledge based on the information they provided. This information is subject to change. The part numbers that TE has identified as EU RoHS compliant have a maximum concentration of 0.1% by weight in homogenous materials for lead, hexavalent chromium, mercury, PBB, PBDE, DBP, BBP, DEHP, DIBP, and 0.01% for cadmium, or qualify for an exemption to these limits as defined in the Annexes of Directive 2011/65/EU (RoHS2). Finished electrical and electronic equipment products will be CE marked as required by Directive 2011/65/EU. Components may not be CE marked. Additionally, the part numbers that TE has identified as EU ELV compliant have a maximum concentration of 0.1% by weight in homogenous materials for lead, hexavalent chromium, and mercury, and 0.01% for cadmium, or qualify for an exemption to these limits as defined in the Annexes of Directive 2000/53/EC (ELV). Regarding the REACH Regulation, the information TE provides on SVHC in articles for this part number is based on the latest European Chemicals Agency (ECHA) 'Guidance on requirements for substances in articles' posted at this URL: https://echa.europa.eu/guidance-documents/guidance-on-reach

# **Compatible Parts**



# **Customers Also Bought**











#### **Documents**

**Product Drawings** 

CONN SOCKET ASSY STRAIGHT SOLDER FLATPAQ

English

**CAD Files** 



3D PDF

3D

**Customer View Model** 

ENG\_CVM\_CVM\_2085117-1\_A.2d\_dxf.zip

English

**Customer View Model** 

ENG\_CVM\_CVM\_2085117-1\_A.3d\_igs.zip

English

**Customer View Model** 

ENG\_CVM\_CVM\_2085117-1\_A.3d\_stp.zip

English

By downloading the CAD file I accept and agree to the **Terms and Conditions** of use.

**Product Specifications** 

**Application Specification** 

English