

6A, 50V - 1000V Standard Bridge Rectifier

FEATURES

- Glass passivated chip junction
- Ideal for printed circuit board
- Reliable low cost construction
- UL Recognized File # E-326243
- RoHS Compliant

APPLICATIONS

- Switching mode power supply (SMPS)
- Adapters
- Lighting application

MECHANICAL DATA

• Case: KBL

_ _ _ _ _ _ _

- Molding compound meets UL 94V-0 flammability rating
- Terminal: Matte tin plated leads, solderable per J-STD-002
- Meet JESD 201 class 1A whisker test

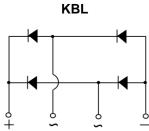
_ _ _ _ _ _ _ _ _ _ _ _ _ _ _ _ _ _ _

- Polarity: As marked
- Weight: 5.60g (approximately)

KEY PARAMETERS		
PARAMETER	VALUE	UNIT
١ _F	6	А
V _{RRM}	50 - 1000	V
I _{FSM}	175	А
T _{J MAX}	150	°C
Package	KBL	
Configuration	Quac	1







ABSOLUTE MAXIMUM RATINGS ($T_A = 25^{\circ}C$ unless otherwise noted)									
PARAMETER	SYMBOL	KBL 601G	KBL 602G	KBL 603G	KBL 604G	KBL 605G	KBL 606G	KBL 607G	UNIT
Marking code on the device		KBL 601G	KBL 602G	KBL 603G	KBL 604G	KBL 605G	KBL 606G	KBL 607G	
Repetitive peak reverse voltage	V_{RRM}	50	100	200	400	600	800	1000	V
Reverse voltage, total rms value	V _{R(RMS)}	35	70	140	280	420	560	700	V
Forward current	I _F				6				Α
Peak forward surge current, 8.3ms single half sine-wave superimposed on rated load	I _{FSM}				175				A
Rating for fusing (t<8.3ms)	l ² t				127				A ² s
Junction temperature	TJ			- !	55 to +1	50			°C
Storage temperature	T _{STG}			- ;	55 to +1	50			°C





THERMAL PERFORMANCE			
PARAMETER	SYMBOL	ТҮР	UNIT
Junction-to-lead thermal resistance	R _{ejl}	7.5	°C/W
Junction-to-ambient thermal resistance	R _{eja}	13	°C/W

ELECTRICAL SPECIFICATIONS ($T_A = 25^{\circ}C$ unless otherwise noted)					
PARAMETER	CONDITIONS	SYMBOL	ТҮР	MAX	UNIT
	$I_F = 3A, T_J = 25^{\circ}C$	V _F	-	1.0	V
Forward voltage per diode ⁽¹⁾	I _F = 6A, T _J = 25°C		-	1.1	V
Reverse current @ rated V _R per diode ⁽²⁾	$T_J = 25^{\circ}C$	I _R	-	10	μA
Reverse current @ rated v _R per diode	T _J = 125°C		-	500	μA

Notes:

- 1. Pulse test with PW = 0.3ms
- 2. Pulse test with PW = 30ms

ORDERING INFORMATION

ORDERING CODE ⁽¹⁾	PACKAGE	PACKING
KBL60xG	KBL	100 / Tray

Notes:

1. "x" defines voltage from 50V(KBL601G) to 1000V(KBL607G)



INSTANTANEOUS REVERSE CURRENT (µA)

10

1

0.1

0.01

10

CHARACTERISTICS CURVES

 $(T_A = 25^{\circ}C \text{ unless otherwise noted})$

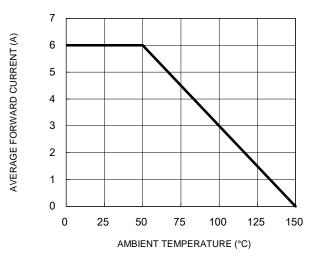


Fig.1 Forward Current Derating Curve

Fig.3 Typical Reverse Characteristics

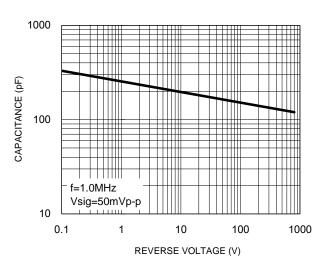
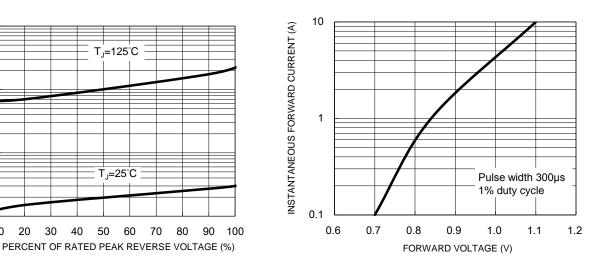


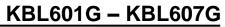
Fig.2 Typical Junction Capacitance

Fig.4 Typical Forward Characteristics



180 160 PEAK FORWARD SURGE CURRENT (A) 8.3ms single half sine wave 140 120 100 80 60 40 20 0 10 100 1000 1 NUMBER OF CYCLES AT 60 Hz

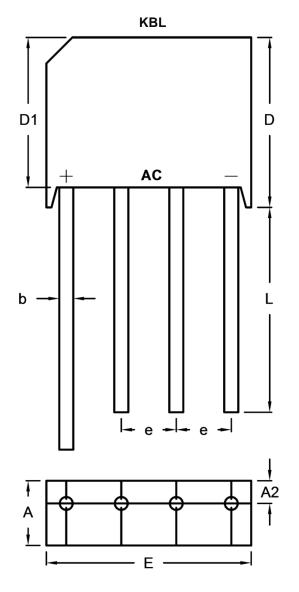
Fig.5 Maximum Non-Repetitive Forward Surge Current



Taiwan Semiconductor



PACKAGE OUTLINE DIMENSIONS



DIM.	Unit	(mm)	Unit	(inch)	
	Min.	Min. Max.		Max.	
A	5.50	6.50	0.217	0.256	
A2	2.10) (TYP)	0.083	(TYP)	
b	1.20	1.40	0.047	0.055	
D	15.20	16.30	0.598	0.642	
D1	13.70	14.10	0.539	0.555	
E	18.50	19.50	0.728	0.768	
е	4.60	5.60	0.181	0.220	
L	19.00	-	0.748	-	

MARKING DIAGRAM



P/N	= Marking Code
YWW	= Date Code
F	= Factory Code



Taiwan Semiconductor

Notice

Specifications of the products displayed herein are subject to change without notice. TSC or anyone on its behalf, assumes no responsibility or liability for any errors or inaccuracies.

Purchasers are solely responsible for the choice, selection, and use of TSC products and TSC assumes no liability for application assistance or the design of Purchasers' products.

Information contained herein is intended to provide a product description only. No license, express or implied, to any intellectual property rights is granted by this document. Except as provided in TSC's terms and conditions of sale for such products, TSC assumes no liability whatsoever, and disclaims any express or implied warranty, relating to sale and/or use of TSC products including liability or warranties relating to fitness for a particular purpose, merchantability, or infringement of any patent, copyright, or other intellectual property right.

The products shown herein are not designed for use in medical, life-saving, or life-sustaining applications. Customers using or selling these products for use in such applications do so at their own risk and agree to fully indemnify TSC for any damages resulting from such improper use or sale.