Acoustic Product Specification

Product Number: SP-1511S-1



Release | Revision: B/2018

CONTENTS

This document contains the technical specifications for the dynamic speaker unit.

Page 1 Speaker Electroacoustic Characteristics

General Specifications

Page 2 **Frequency Measuring Circuit** (Receiver Mode)

Typical Frequency Response Curve (Speaker Mode)

Test Climatic Conditions

Page 3 Reliability Tests

Dynamic Speaker Electroacoustic Characteristics

Sound Pressure Level

83±3dB SPL @ 2KHz 1.0V(Sine wave) 0.1m measured with baffler shown in Fig.1. (1CC BOX)

Measuring Diagram

Shown in Fig.1

Typical Frequency Response Curve

Shown in Fig. 2

Resonance Frequency

850±20%Hz @ 1Vrms. (In 1CC BOX)

Input Power (Nominal and Maximum)

Rated Noise Power: 0.7W (In 1CC Box)

Short Term Max Power: 0.8W (In 1CC Box)

Operation Test

Must be free audible noise (buzzes and rattles)

400 ~ 5000Hz frequency range, input level up to 2.0Vrms (In 1CC BOX)

Distortion

Less than 5% at 1KHz 1V

General Specifications

Operating Temperature Range

-25°C ~ +65°C

Storage Temperature Range

-40°C ~ +75°C

AC Impedance

8Ω±15% (@2KHz 1Vrms)

Dimension

Page 4 Heat Shock Test

Temp. Cycle Test

Page 5 Dimensions

Page 6 Packing 15 x 11 x 3.3 mm

IP Rating

No rating





1

ntl soberton inc.

SP DYNAMIC SPEAKER UNIT

Acoustic Product Specification

Product Number: SP-1511S-1



Release | Revision: B/2018

CONTENTS

This document contains the technical specifications for the dynamic speaker unit.

Page 1 Speaker Electroacoustic **Characteristics**

General Specifications

Page 2

Frequency Measuring Circuit (Receiver Mode)

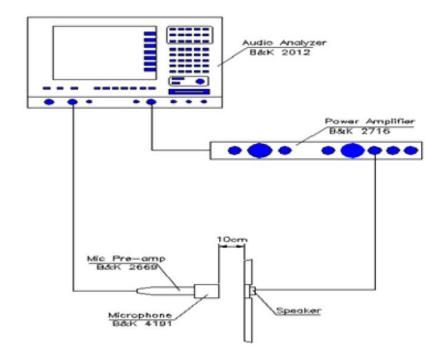
Typical Frequency Response Curve (Speaker Mode)

Test Climatic Conditions

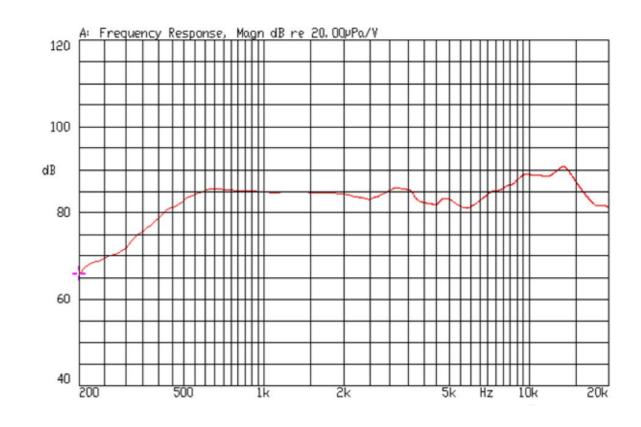
Page 3

Reliability Tests

Frequency Measuring Circuit - Receiver Mode (Fig, 1)



Typical Frequency Response Curve - Speaker Mode (Fig, 2)



TEST CLIMATIC CONDITIONS

Standard Test Condition

Page 4 Heat Shock Test

Temp. Cycle Test

Page 5 Dimensions

Page 6 Packing **Temperature** 17 ~ 25°C

Relative humidity 45% ~ 80%(RH)

Air pressure 860~1060 hPa

www.soberton.com



Acoustic Product Specification

Product Number: SP-1511S-1



Release | Revision: B/2018

CONTENTS

This document contains the technical specifications for the dynamic speaker unit.

Page 1 Speaker Electroacoustic Characteristics

General Specifications

Page 2 **Frequency Measuring Circuit** (Receiver Mode)

Typical Frequency Response Curve (Speaker Mode)

Test Climatic Conditions

Page 3 **Reliability Tests**

Reliability Tests

The sound pressure as specified will neither deviate more than ±3dB from the initial value, nor have any significant damage after any of following testing.

High Temperature Test

High Temperature +80±2°C

Duration 48 hours

Low Temperature Test

Low Temperature -30±2°C

Duration 48 hours

Heat Shock Test (See in Fig. 3)

High Temperature +80±2°C

Low Temperature -30±2°C

Changeover Time < 5 min

Duration 1 hour

Cycle 10

Humidity Test

Temperature +40±2°C

Relative Humidity 90%~95%

Duration 48 hours

Temperature Cycle Test (See in Fig. 4)

Temperature -40°C +75°C

Duration 45 minutes 45 minutes

Temperature gradient 1~3°C/min

Cycle 10

Drop Test

Mounted with dummy set mass 100 g

Height 1.5 m

Cycle 6 (1 each plain) onto the concrete board

Page 4 Heat Shock Test

Temp. Cycle Test

Page 5 Dimensions

Page 6 Packing Load Test

Speaker mode: White noise (EIA filter) for 96 hours @ 0.7W (1CC BOX) (2.0Vrms)

www.soberton.com



Acoustic Product Specification

Product Number: SP-1511S-1



Release | Revision: B/2018

CONTENTS

This document contains the technical specifications for the dynamic speaker unit.

Page 1 Speaker Electroacoustic Characteristics

General Specifications

Page 2

Frequency Measuring Circuit (Receiver Mode)

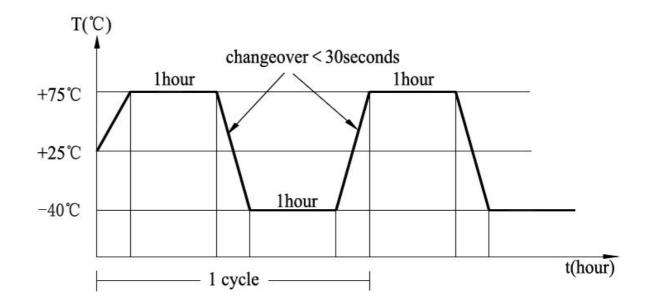
Typical Frequency Response Curve (Speaker Mode)

Test Climatic Conditions

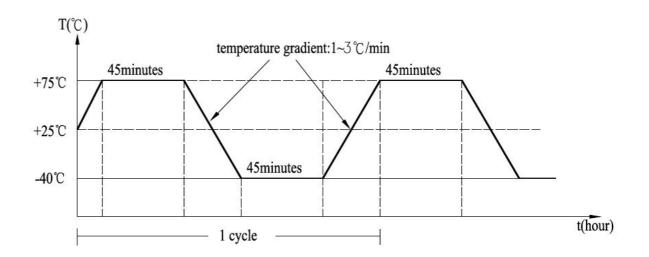
Page 3

Reliability Tests

Heat Shock Test (Fig. 3)



Temp. Cycle Test (Fig. 4)



Page 4 Heat Shock Test

Temp. Cycle Test

Page 5 Dimensions

Page 6 Packing

www.soberton.com



4

Acoustic Product Specification

Product Number: SP-1511S-1



Release | Revision: B/2018

CONTENTS

This document contains the technical specifications for the dynamic speaker unit.

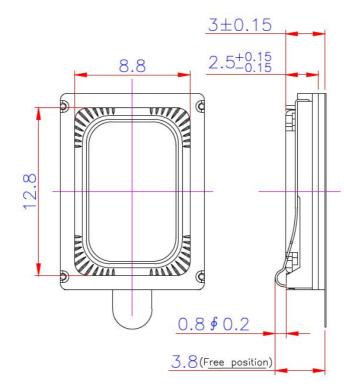
Page 1

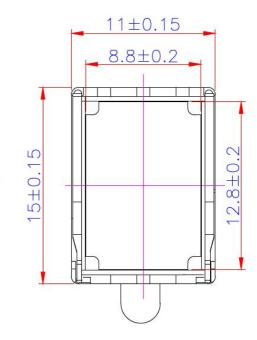
Speaker Electroacoustic Characteristics

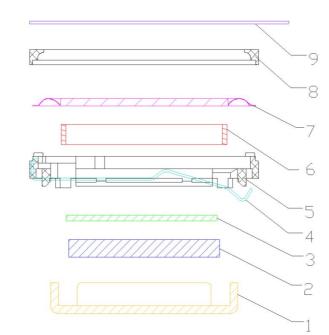
General Specifications

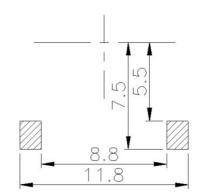
Page 2

Tolerance: ±0.5 (unit: mm)









Pad Layout

Frequency Measuring Circuit (Receiver Mode)	No.	Part Name	Material	Quantity
Typical Frequency Response Curve (Speaker Mode)	1	Yoke	Iron	1
Test Climatic Conditions	2	Magnet	Nd Fe B	1
Page 3	3	Plate	Iron	1
Reliability Tests	4	Spring Terminal	SUS	2
Page 4 Heat Shock Test	5	Frame	PPA	1
Temp. Cycle Test	6	Voice Coil	Copper	1
Page 5	7	Diaphragm	PEEK	1
Dimensions	8	Сар	PPA	1
Page 6 Packing	9	PAD	PE	1

soberton inc.

www.soberton.com

Acoustic Product Specification

Product Number: SP-1511S-1



Release | Revision: B/2018

CONTENTS

This document contains the technical specifications for the dynamic speaker unit.

Page 1 Speaker Electroacoustic Characteristics

General Specifications

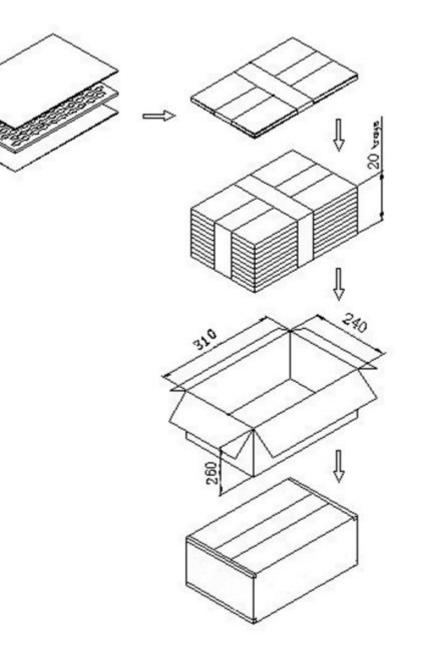
Page 2 Frequency Measuring Circuit (Receiver Mode)

Typical Frequency Response Curve (Speaker Mode)

Test Climatic Conditions

Page 3 Reliability Tests

Packing



Page 4 Heat Shock Test

Temp. Cycle Test

Page 5 Dimensions

Page 6 Packing

www.soberton.com



6