SIEMENS

Data sheet

3SU1501-1AG20-1NA0



holder, 3-way, plastic, 1 NO, 1 NO, LED module, red, 6-24 V AC/DC, screw terminal

product brand name	SIRIUS ACT
product designation	Holders
product type designation	3SU1
manufacturer's article number	
 of supplied contact module 	3SU1400-1AA10-1BA0, 3SU1400-1AA10-1BA0
 of supplied contact module at position 1 	3SU1400-1AA10-1BA0
 of supplied contact module at position 2 	3SU1400-1AA10-1BA0
 of supplied LED module 	3SU1401-1BG20-1AA0
 of the supplied holder 	3SU1500-0AA10-0AA0
Actuator	
design of the actuating element	3-way with module
number of contact modules	2
Holder	
material of the holder	Plastic
Display	
number of LED modules	1
General technical data	
product function positive opening	Yes
product component	
• diode	Yes
 lamp transformer 	No
light source	Yes
series resistor	No
insulation voltage rated value	320 V
degree of pollution	3
surge voltage resistance rated value	4 kV
protection class IP of the terminal	IP20
shock resistance	
• acc. to IEC 60068-2-27	Sinusoidal half-wave 50g / 11 ms
 for railway applications acc. to DIN EN 61373 	Category 1, Class B
vibration resistance	
• acc. to IEC 60068-2-6	10 500 Hz: 5g
 for railway applications acc. to DIN EN 61373 	Category 1, Class B
operating frequency maximum	3 600 1/h
mechanical service life (switching cycles) typical	10
thermal current	10 A
reference code acc. to IEC 81346-2	U

continuous current of the quick DIAZED fuse link gG 10 A continuous current of the DIAZED fuse link gG 10 A • operating voltage at AC	installation depth Certificates/ approvals	Declaration of Conformity Declaration of Conformity Miscellaneous
continuous current of the quick DIAZED fuse link 0 A continuous current of the DIAZED fuse link gG 10 A - operating voltage at AC - at 50 Hz rated value 6 24 V - operating voltage at AC 6 24 V 6 24 V - operating voltage at AC 6 24 V 6 24 V contact reliability 0 nemaloperation per 100 million (17 V, 5 mA), one maloperation per 1 mush current of LED module maximum 2 A uxiliary circuit One maloperation per 100 million (17 V, 5 mA), one maloperation per 1 mush current of LED module maximum 2 A uxiliary contacts 0 operation accurrent at AC-15 at 230 V rated value 6 A Onnections/ Torminals 10 A type of electrical connection 6 A • of modules and accessories Screw-type terminal type of electrical connection 6 A • of modules and accessories 2x (0.5 1.5 mm?) solid without core end processing 2x (1.0 1.5 mm?) • solid without core end processing 2x (1.0 1.5 mm?) • allythening torque with screw-type terminals 0.8 0.9 N:m amp	installation depth Certificates/ approvals	Declaration of Conformity
continuous current of the quick DIAZED fuse link gG 10 A continuous current of the DIAZED fuse link gG 10 A • operating voltage at AC	installation depth Certificates/ approvals	
continuous current of the quick DIAZED fuse link gG 10 A continuous current of the DIAZED fuse link gG 10 A • operating voltage at AC	installation depth	
continuous current of the quick DIAZED fuse link gC 10 A continuous current of the DIAZED fuse link gC 10 A • operating voltage at AC		
continuous current of the quick DIAZED fuse link continuous current of the DIAZED fuse link gG 10 A • operating voltage at AC at 60 Hz rated value 6 24 V at 60 Hz rated value 6 24 V at 60 Hz rated value 6 24 V • operating voltage at DC rated value 6 24 V • operating voltage at DC rated value 6 24 V control circuit/ Control 0ne maloperation per 100 million (17 V, 5 mA), one maloperation per 10 million (5 V, 1 mA) control circuit/ Control Imush current of LED module maximum design of the contact of auxiliary contacts Silver alloy number of NC contacts for auxiliary contacts 0 operating accessories 2 connections/Terminals 10 A type of electrical connection 5crew-type terminal vigor of the conduct or cross-sections 2x (10		49.8 mm
continuous current of the quick DIAZED fuse link continuous current of the DIAZED fuse link gG 10 A • operating voltage at AC at 60 Hz rated value 6 24 V at 60 Hz rated value 6 24 V • operating voltage at AC at 60 Hz rated value 6 24 V • operating voltage at DC rated value 6 24 V • operating voltage at DC rated value 6 24 V • operating voltage at DC rated value 6 24 V • operating voltage at AC - at 60 Hz rated value 7 24 V control circuit/ Control 0 Inrush current of LED module maximum voltage voltage 2.A working voltage at AC - at 60 Ac 0 number of NC contacts for auxiliary contacts 0 operational current at AC-15 at 230 V rated value 6.A onnections/ Terminals 5crew-type terminal type of connectable conduct cross-sections 5crew-type terminal • solid with core end processing • at AWG cables 2x (1.0 1.5 mm ²) • inely stranded withour core end processing • at AWG cables 2x (1.0 1.5 mm ²) • bightening torque with screw-type terminals 0.8 0.9 N·m amp • work 0.8 0.9 N·m	installation width	30 mm
continuous current of the quick DIAZED fuse link gG 10 A continuous current of the DIAZED fuse link gG 10 A • operating voltage at AC 6 24 V at 60 Hz rated value 6 24 V • operating voltage at DC rated value 6 24 V • operating voltage at DC rated value 6 24 V • operating voltage at DC rated value 6 24 V • operating voltage at DC rated value 6 24 V contact reliability One maloperation per 100 million (17 V, 5 mA), one maloperation per 1 infursh current of LED module maximum 2A withing victorit 0 design of the contact of auxillary contacts 0 operational current at AC-15 at 230 V rated value 6 A onnectoins/ Terminals 5 type of electrical connection 5 • of modules and accessories Screw-type terminal type of onectable conductor cross-sections 9 • of modules and accessories 2x (1015 mm ²) • of with core end processing 2x (1015 mm ²) • finely stranded without core end processing 2x (1015 mm ²) • at AWG cables 2x (1015 mm ²) • of bight sour	shape of the installation opening	round
continuous current of the quick DIAZED fuse link gG 10 A e operaling voltage at AC 0 A - at 50 Hz rated value 6 24 V - at 60 Hz rated value 6 24 V - at 60 Hz rated value 6 24 V - operating voltage at DC rated value 6 24 V - operating voltage at DC rated value 6 24 V - operating voltage at DC rated value 6 24 V control circuit/ Control 6 24 V inrush current of LED module maximum 2 A wxillary circuit 0 design of the contact for auxiliary contacts 0 number of NC contacts for auxiliary contacts 0 operational current at AC-15 at 230 V rated value 6 A connections/ Terminals 5 Screw-type terminal type of electrical connection 9 oelid with core end processing 2x (10 1.5 mm ³) oild with core end processing 2x (10 1.5 mm ³) oild with core end processing 2x (10 1.5 mm ³) oild with core end processing 2x (10 1.5 mm ³) oild with core end processing 2x (10 1.5 mm ³) oild with core end processing 2x (10 1.5 mm ³)	width	30 mm
continuous current of the quick DIAZED fuse link gG 10 A operating voltage at AC 0 A - at 50 Hz rated value 6 24 V - at 50 Hz rated value 6 24 V - operating voltage at DC rated value 6 24 V operating voltage at DC rated value 6 24 V operating voltage at DC rated value 6 24 V operating voltage at DC rated value 6 24 V operating voltage at DC rated value 6 24 V operating voltage at DC rated value 6 24 V contact reliability One maloperation per 100 million (17 V, 5 mA), one maloperation per 100 million (10 V, 5 mA), one maloperation per 100 million (10 V, 5 mA), one maloperation pe		
continuous current of the quick DIAZED fuse link gG 10 A continuous current of the DIAZED fuse link gG 10 A • operating voltage at AC	-	
continuous current of the pulck DIAZED fuse link gG 10 A • operating voltage at AC	fastening method	front panel mounting
continuous current of the quick DIAZED fuse link gG 10 A • operating voltage at AC	nstallation/ mounting/ dimensions	
continuous current of the quick DIAZED fuse link gG 10 A eoperating voltage at AC 10 A - at 50 Hz rated value 6 24 V - at 60 Hz rated value 6 24 V operating voltage at DC rated value 6 24 V operating voltage at DC rated value 6 24 V operating voltage at DC rated value 6 24 V operating voltage at DC rated value 6 24 V ower Electronics 0 control circuit/ Control 0 inrush current of LED module maximum 2 A uxillary circuit 3/// weight and the contacts of auxillary contacts operational current at AC-15 at 230 V rated value 6 A connections/ Terminals 5/// crew-type terminal type of foleCricial connection 5/// crew-type terminal type of operating with core end processing 2x (1.015 mm ²) e finely stranded with core end processing 2x (1.015 mm ²) e lightening torque with screw-type terminals 112 N·m type of light source red ight intensity 450		
continuous current of the quick DIAZED fuse link gG 10 A operating voltage at AC 10 A - at 50 Hz rated value 6 24 V - at 60 Hz rated value 6 24 V operating voltage at DC rated value 6 24 V operating voltage at DC rated value 6 24 V over Electronics 6 24 V contact reliability One maloperation per 100 million (17 V, 5 mA), one maloperation per 1 inrush current of LED module maximum 2 A vallary circuit design of the contact of auxiliary contacts design of the contact of auxiliary contacts 0 number of NC contacts for auxiliary contacts 0 operational current at AC-15 at 230 V rated value 6 A connections/ Terminals Screw-type terminal type of connectable conductor corse-sections screw-type terminal isolid with our end processing 2x (0.5 0.75 mm ²) e solid with our end processing 2x (0.5 1.5 mm ²) e solid with our end processing 2x (0.5 1.5 mm ²) e solid with our end processing 2x (0.5 1.5 mm ²) e solid with our end processing 2x (0.5 1.5 mm ²) e solid with our end processing 2		
continuous current of the quick DIAZED fuse link gG 10 A operating voltage at AC 10 A - at 50 Hz rated value 6 24 V - at 60 Hz rated value 6 24 V operating voltage at DC rated value 6 24 V operating voltage at DC rated value 6 24 V ower Electronics Contact reliability contact reliability One maloperation per 100 million (17 V, 5 mA), one maloperation per 1 inrush current of LED module maximum 2 A uxiliary circuit 2 A design of the contact of auxiliary contacts Silver alloy operational current at AC-15 at 230 V rated value 6 A operational current at AC-15 at 230 V rated value 6 A of modules and accessories Screw-type terminal type of electrical connection 9 oild with core end processing 2x (1.015 mm ²) e solid with core end processing 2x (1.015 mm ²) e tables 2x (1.015 mm ²) e lightening torque of the screws in the bracket 1		
continuous current of the quick DIAZED fuse link gG 10 A operating voltage at AC 10 A - at 50 Hz rated value 6 24 V - operating voltage at DC rated value 6 24 V operating voltage at DC rated value 6 24 V operating voltage at DC rated value 6 24 V ower Electronics 0 contact reliability One maloperation per 100 million (17 V, 5 mA), one maloperation per 100 million (5 V, 1 mA) control circuit/ Control 2 control circuit/ Control 2 control circuit/ Control 2 uxiliary circuit 6 design of the contact of auxiliary contacts 0 number of NC contacts for auxiliary contacts 0 operational current at AC-15 at 230 V rated value 6 A of modules and accessories Screw-type terminal type of electrical connection 6 o of modules and accessories 2x (1015 mm²) solid with core end processing 2x (1015 mm²) e finely stranded with core end processing 2x (1015 mm²) o finely stranded with core end processing 2x (1012 m² intely stranded with core end processing <t< td=""><td></td><td></td></t<>		
continuous current of the quick DIAZED fuse link gG 10 A continuous current of the DIAZED fuse link gG 10 A • operating voltage at AC		400 T 120 IIICU
continuous current of the quick DIAZED fuse link gG 10 A continuous current of the DIAZED fuse link gG 10 A • operating voltage at AC 6 24 V - at 50 Hz rated value 6 24 V • operating voltage at DC rated value 6 24 V • operating voltage at DC rated value 6 24 V • operating voltage at DC rated value 6 24 V • operating voltage at DC rated value 6 24 V • operating voltage at DC rated value 6 24 V • operating voltage at DC rated value 6 24 V • operating voltage at DC rated value 6 24 V • operating voltage at DC rated value 6 24 V • operating voltage at DC rated value 7 24 V • other circuit/ Control million (5 V, 1 mA) control circuit/ Control 2 uxiliary circuit 2 24 design of the contact of auxiliary contacts 0 number of NC contacts for auxiliary contacts 0 number of NC contacts for auxiliary contacts 2 operational current at AC-15 at 230 V rated value 6 A • onnections/ Terminals 5 type of connectable conductor cross-sections		
continuous current of the quick DIAZED fuse link gG 10 A continuous current of the DIAZED fuse link gG 10 A • operating voltage at AC		
continuous current of the quick DIAZED fuse link 10 A continuous current of the DIAZED fuse link gG 10 A • operating voltage at AC		
continuous current of the quick DIAZED fuse link 10 A continuous current of the DIAZED fuse link gG 10 A • operating voltage at AC		U.8 U.9 N°M
continuous current of the quick DIAZED fuse link gG 10 A continuous current of the DIAZED fuse link gG 10 A • operating voltage at AC		
continuous current of the quick DIAZED fuse link 10 A continuous current of the DIAZED fuse link gG 10 A • operating voltage at AC		
continuous current of the quick DIAZED fuse link gG 10 Å continuous current of the DIAZED fuse link gG 10 Å • operating voltage at AC		
continuous current of the quick DIAZED fuse link gG 10 A continuous current of the DIAZED fuse link gG 10 A • operating voltage at AC		
continuous current of the quick DIAZED fuse link gG 10 A continuous current of the DIAZED fuse link gG 10 A • operating voltage at AC 10 A		
continuous current of the quick DIAZED fuse link 10 Å continuous current of the DIAZED fuse link gG 10 Å • operating voltage at AC 10 Å - at 50 Hz rated value 6 24 V - at 60 Hz rated value 6 24 V • operating voltage at DC rated value 6 24 V • operating voltage at DC rated value 6 24 V • operating voltage at DC rated value 6 24 V • operating voltage at DC rated value 6 24 V • operating voltage at DC rated value 6 24 V • operating voltage at DC rated value 6 24 V • operating voltage at DC rated value 6 24 V • operating voltage at DC rated value 6 24 V ower Electronics One maloperation per 100 million (17 V, 5 mA), one maloperation per 100 million (5 V, 1 mA) control circuit/ Control inrush current of LED module maximum 2 A uxuliary circuit 2 A design of the contact of auxiliary contacts 0 N number of NC contacts for auxiliary contacts 2 operational current at AC-15 at 230 V rated value 6 A connections/ Terminals Screw-type terminal type of connectable conductor cross-		· · ·
continuous current of the quick DIAZED fuse link 10 A continuous current of the DIAZED fuse link gG 10 A • operating voltage at AC		$2x (0.5 - 0.75 \text{ mm}^2)$
continuous current of the quick DIAZED fuse link 10 A continuous current of the DIAZED fuse link gG 10 A • operating voltage at AC		Screw-type terminal
continuous current of the quick DIAZED fuse link 10 A continuous current of the DIAZED fuse link gG 10 A • operating voltage at AC		Sarow type terminal
continuous current of the quick DIAZED fuse link 10 A continuous current of the DIAZED fuse link gG 10 A • operating voltage at AC - at 50 Hz rated value - at 60 Hz rated value 6 24 V • operating voltage at DC rated value 6 24 V • operating voltage at DC rated value 6 24 V • operating voltage at DC rated value 6 24 V • operating voltage at DC rated value 6 24 V • operating voltage at DC rated value 6 24 V • operating voltage at DC rated value 6 24 V • operating voltage at DC rated value 7 24 V • operating voltage at DC rated value 6 24 V • operating voltage at DC rated value 0 ne maloperation per 100 million (17 V, 5 mA), one maloperation per 1 million (5 V, 1 mA) million (5 V, 1 mA) control circuit/ Control 2 A uxiliary circuit 2 A design of the contact of auxiliary contacts Silver alloy number of NC contacts for auxiliary contacts 0 number of NO contacts for auxiliary contacts 2 operational current at AC-15 at 230 V rated value 6 A		
continuous current of the quick DIAZED fuse link 10 A continuous current of the DIAZED fuse link gG 10 A • operating voltage at AC - at 50 Hz rated value - at 60 Hz rated value 6 24 V • operating voltage at DC rated value 6 24 V • operating voltage at DC rated value 6 24 V • operating voltage at DC rated value 6 24 V • operating voltage at DC rated value 6 24 V • operating voltage at DC rated value 6 24 V • operating voltage at DC rated value 6 24 V • operating voltage at DC rated value 6 24 V • operating voltage at DC rated value 6 24 V • operating voltage at DC rated value 6 24 V • operating voltage at DC rated value 6 24 V • operating voltage at DC rated value 6 24 V • operating voltage at DC rated value 7 24 V • operating voltage at DC rated value 7 24 V • operating voltage at DC rated value 7 24 V • operating voltage at DC rated value 7 24 V • operating voltage at DC rated value 7 24 V • operatereliability 7 24 V	•	0 A
continuous current of the quick DIAZED fuse link 10 A continuous current of the DIAZED fuse link gG 10 A • operating voltage at AC - - at 50 Hz rated value 6 24 V - at 60 Hz rated value 6 24 V • operating voltage at DC rated value 6 24 V • operating voltage at DC rated value 6 24 V • operating voltage at DC rated value 6 24 V • operating voltage at DC rated value 6 24 V • operating voltage at DC rated value 6 24 V • operating voltage at DC rated value 6 24 V • operating voltage at DC rated value 6 24 V • operating voltage at DC rated value 7 24 V • operating voltage at DC rated value 6 24 V • operating voltage at DC rated value 7 24 V • operating voltage at DC rated value 7 24 V • operating voltage at DC rated value 2 A • operating voltage at DC rotacts for auxiliary contacts 5 liver alloy number of NC contacts for auxiliary contacts 0		
continuous current of the quick DIAZED fuse link 10 A continuous current of the DIAZED fuse link gG 10 A • operating voltage at AC		
continuous current of the quick DIAZED fuse link 10 A continuous current of the DIAZED fuse link gG 10 A • operating voltage at AC 10 A		
continuous current of the quick DIAZED fuse link 10 A continuous current of the DIAZED fuse link gG 10 A • operating voltage at AC 10 A		
continuous current of the quick DIAZED fuse link 10 A continuous current of the DIAZED fuse link gG 10 A • operating voltage at AC 10 A		2 A
continuous current of the quick DIAZED fuse link 10 A continuous current of the DIAZED fuse link gG 10 A • operating voltage at AC 10 A at 50 Hz rated value 6 24 V at 60 Hz rated value 6 24 V • operating voltage at DC rated value 6 24 V • operating voltage at DC rated value 6 24 V • operating voltage at DC rated value 6 24 V • operating voltage at DC rated value 6 24 V • operating voltage at DC rated value 6 24 V • operating voltage at DC rated value 6 24 V • ower Electronics One maloperation per 100 million (17 V, 5 mA), one maloperation per 1		
continuous current of the quick DIAZED fuse link 10 A continuous current of the DIAZED fuse link gG 10 A • operating voltage at AC 10 A — at 50 Hz rated value 6 24 V — at 60 Hz rated value 6 24 V • operating voltage at DC rated value 6 24 V • operating voltage at DC rated value 6 24 V	-	
continuous current of the quick DIAZED fuse link 10 A continuous current of the DIAZED fuse link gG 10 A • operating voltage at AC		One maloperation per 100 million (17 V 5 mA), one maloperation per 1
continuous current of the quick DIAZED fuse link 10 A continuous current of the DIAZED fuse link gG 10 A • operating voltage at AC - at 50 Hz rated value - at 50 Hz rated value 6 24 V - at 60 Hz rated value 6 24 V		
continuous current of the quick DIAZED fuse link 10 A continuous current of the DIAZED fuse link gG 10 A • operating voltage at AC		
continuous current of the quick DIAZED fuse link 10 A continuous current of the DIAZED fuse link gG 10 A • operating voltage at AC 10 A		
continuous current of the quick DIAZED fuse link10 Acontinuous current of the DIAZED fuse link gG10 A		6 24 V
continuous current of the quick DIAZED fuse link 10 A		
continuous current of the C characteristic MCB 10 A; for a short-circuit current smaller than 400 A		

Test Certificates

other



Confirmation

Further information

Information- and Downloadcenter (Catalogs, Brochures,...)

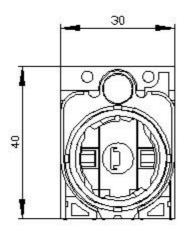
https://www.siemens.com/ic10 Industry Mall (Online ordering system)

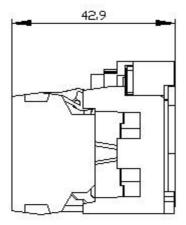
https://mall.industry.siemens.com/mall/en/en/Catalog/product?mlfb=3SU1501-1AG20-1NA0

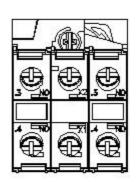
Cax online generator

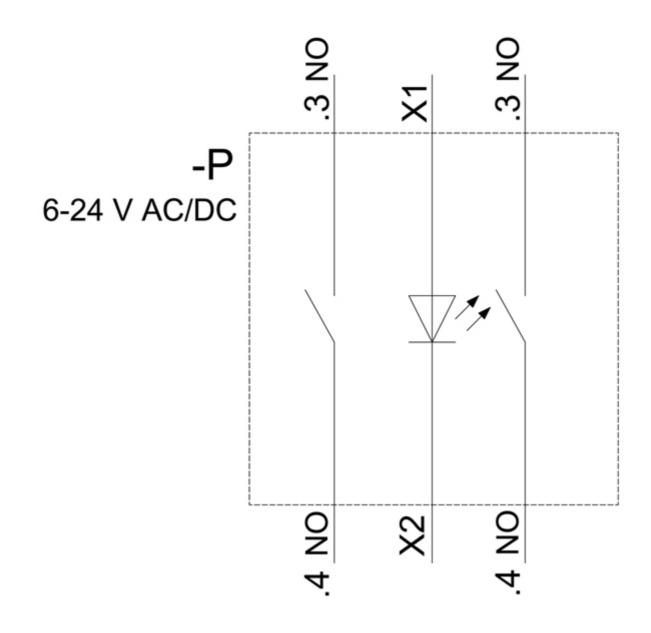
http://support.automation.siemens.com/WW/CAXorder/default.aspx?lang=en&mlfb=3SU1501-1AG20-1NA0

- Service&Support (Manuals, Certificates, Characteristics, FAQs,...)
- https://support.industry.siemens.com/cs/ww/en/ps/3SU1501-1AG20-1NA0
- Image database (product images, 2D dimension drawings, 3D models, device circuit diagrams, EPLAN macros, ...) http://www.automation.siemens.com/bilddb/cax_de.aspx?mlfb=3SU1501-1AG20-1NA0&lang=en









last modified:

8/29/2020 🖸