# **Technical Data Sheet**



DPDT Ramses SMA2.9 40GHz Failsafe 12Vdc Pins Terminals with bracket

PAGE 1/2 ISSUE 11-04-17 SERIE : DPDT PART NUMBER : R577812000

# RF CHARACTERISTICS

Frequency range : 0 - 40 GHz Impedance : 50 Ohms

Frequency (GHz)	DC - 6	6 - 12.4	12.4 - 18	18 - 26.5	26.5 - 40
VSWR max	1.30	1.40	1.50	1.70	1.90
Insertion loss max	0.30 dB	0.40 dB	0.50 dB	0.70 dB	0.80 dB
Isolation min	70 dB	60 dB	60 dB	55 dB	50 dB
Average power (*)	80 W	60 W	50 W	20 W	10 W

### **ELECTRICAL CHARACTERISTICS**

Actuator : FAILSAFE
Nominal current \*\* : 340 mA

Actuator voltage (Vcc) : 12V (10.2 to 13V)

Terminals : solder pins (250°C max. / 30 sec.)

### MECHANICAL CHARACTERISTICS

Connectors : SMA 2.9 female per MIL-C 39012

Life : 2.5 million cycles

Switching Time\*\*\* : <15 ms

Construction : Splashproof

Weight : <100 g

### **ENVIRONMENTAL CHARACTERISTICS**

Operating temperature range : -40°C to +85°C Storage temperature range : -55°C to +85°C

(\* Average power at 25°C per RF Path)

(\*\* At 25° C ±10%)

(\*\*\* Nominal voltage; 25° C)



This document contains proprietary information and such information shall not be disclosed to any third party for any purpose whatsoever or used for manufacturing purposes without prior written agreement from Radiall. The data defined in this document are given as an indication, in the effort to improve our products; we reserve the right to make any changes judged necessary.

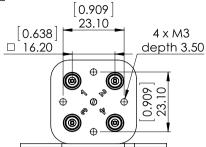
## **Technical Data Sheet**

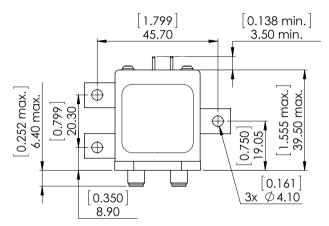


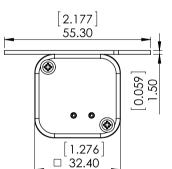
DPDT Ramses SMA2.9 40GHz Failsafe 12Vdc Pins Terminals with bracket

PAGE 2/2 ISSUE 11-04-17 SERIE : DPDT PART NUMBER : R577812000

#### **DRAWING**



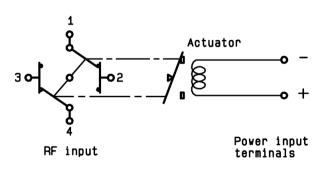


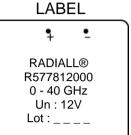


General tolerances: ±0,5 mm [0,02 in]

### SCHEMATIC DIAGRAM

### Position: De energized





Voltage	RF Continuity		
energized	$1 \leftrightarrow 3 / 2 \leftrightarrow 4$		
De-energized	$1 \leftrightarrow 2 / 3 \leftrightarrow 4$		