



DPDT Ramses SMA 18GHz Latching Indicators 12Vdc Positive common

Pins Terminals with bracket

PAGE 1/2 ISSUE 16-04-20 SERIE : DPDT PART NUMBER : R577442010

### **RF CHARACTERISTICS**

Frequency range : 0 - 18 GHz Impedance : 50 Ohms

Frequency (GHz)	DC - 3	3 - 8	8 - 12.4	12.4 - 18
VSWR max	1.20	1.30	1.40	1.50
Insertion loss max	0.20 dB	0.30 dB	0.40 dB	0.50 dB
Isolation min	80 dB	70 dB	65 dB	60 dB
Average power (*)	240 W	150 W	120 W	100 W

### **ELECTRICAL CHARACTERISTICS**

Actuator : LATCHING
Nominal current \*\* : 320 mA

Actuator voltage (Vcc) : 12V (10.2 to 13V) / POSITIVE COMMON Terminals : solder pins (250°C max. / 30 sec.)

Indicator rating : 1 W / 30 V / 100 mA

# MECHANICAL CHARACTERISTICS

Connectors : SMA female per MIL-C 39012

Life : 2.5 million cycles

Switching Time\*\*\* : < 15 msConstruction : Splashproof
Weight : < 100 g

# **ENVIRONMENTAL CHARACTERISTICS**

Operating temperature range : -40°C to +85°C
Storage temperature range : -55°C to +85°C

(\* Average power at 25°C per RF Path)

(\*\* At 25° C ±10%)

(\*\*\* Nominal voltage; 25° C)





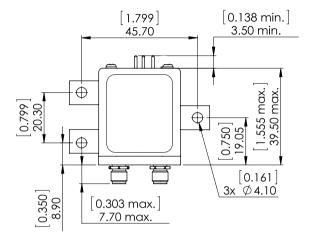


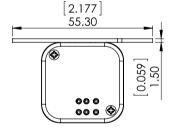
DPDT Ramses SMA 18GHz Latching Indicators 12Vdc Positive common

Pins Terminals with bracket

PAGE 2/2 ISSUE 16-04-20 SERIE : DPDT PART NUMBER : R577442010

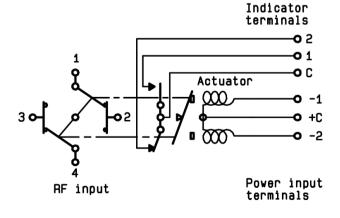
# [0.909] 23.10 [0.638] [0.638] [0.638] [0.638] [0.638] [0.638] [0.638] [0.638] [0.638]





General tolerances: ±0,5 mm [0,02 in]

# SCHEMATIC DIAGRAM



# LABEL -1 2 +8 -1 2 8 RADIALL® R577442010 0 - 18 GHz Un : 12V Lot : \_ \_ \_

Voltage	RF Continuity	Ind.
+C -1	$1 \leftrightarrow 3 / 2 \leftrightarrow 4$	C.1
+C -2	$1 \leftrightarrow 2 / 3 \leftrightarrow 4$	C.2