Technical Data Sheet



DPDT Ramses SMA 3GHz Latching Indicators 28Vdc TTL Diodes D-sub connector with bracket

PAGE 1/2 ISSUE 26-01-17 SERIE : DPDT PART NUMBER : R577343105

RF CHARACTERISTICS

Frequency range : 0 - 3 GHz Impedance : 50 Ohms

Frequency (GHz)	DC - 3
VSWR max	1.20
Insertion loss max	0.20 dB
Isolation min	80 dB
Average power (*)	240 W

ELECTRICAL CHARACTERISTICS

Actuator : LATCHING
Nominal current ** : 125 mA

Actuator voltage (Vcc) : 28V (24 to 30V)

Terminals : 9 pins D-SUB male connector

Indicator rating : 1 W / 30 V / 100 mA

TTL inputs (E) - High level : 2.2 to 5.5 V / 800μA at 5.5 V

- Low level : 0 to 0.8 V / 20µA at 0.8 V

MECHANICAL CHARACTERISTICS

Connectors : SMA female per MIL-C 39012

Life : 2.5 million cycles

Switching Time*** : < 15 ms

Construction : Splashproof

Weight : < 100 g

ENVIRONMENTAL CHARACTERISTICS

Operating temperature range : -40°C to +85°C
Storage temperature range : -55°C to +85°C

(* Average power at 25°C per RF Path)

(** At 25° C ±10%)

(*** Nominal voltage; 25° C)



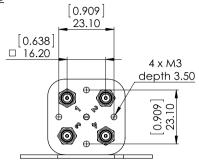


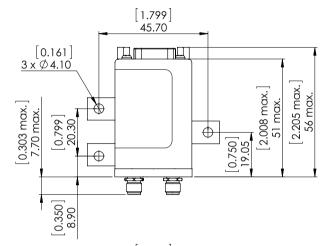


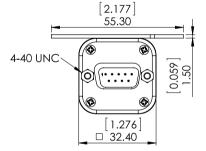
DPDT Ramses SMA 3GHz Latching Indicators 28Vdc TTL Diodes D-sub connector with bracket

PAGE 2/2 ISSUE 26-01-17 SERIE : DPDT PART NUMBER : R577343105

DRAWING

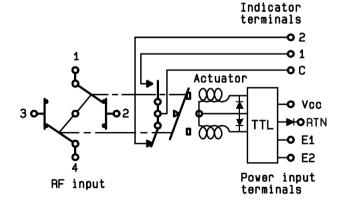






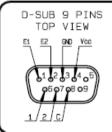
General tolerances: ±0,5 mm [0,02 in]

SCHEMATIC DIAGRAM





LABEL



RADIALL® R577343105 0 - 3 GHz Un : 28V Lot : _ _ _

TTL input	RF Continuity	Ind.
E1=1 / E2=0	$1 \leftrightarrow 3 \ / \ 2 \leftrightarrow 4$	C.1
E1=0 / E2=1	$1 \leftrightarrow 2 \ / \ 3 \leftrightarrow 4$	C.2
E1=0 / E2=0	Memory	-
E1=1 / E2=1	Forbidden	-