Technical Data Sheet



SP6T Terminated Ramses N 12.4GHz Normally open 12Vdc TTL Diodes

D-sub connector

PAGE 1/2 | ISSUE 22-03-22 | SERIE : SPnT | PART NUMBER : R574102625

RF CHARACTERISTICS

Number of ways : 6

Frequency range : 0 - 12.4 GHz Impedance : 50 Ohms

Frequency (GHz)	DC - 3	3 - 8	8 - 12.4
VSWR max	1.20	1.35	1.50
Insertion loss max	0.20 dB	0.35 dB	0.50 dB
Isolation min	80 dB	70 dB	60 dB
Average power (*)	400 W	250 W	200 W

TERMINATION IMPEDANCE : 50 Ohms

TERM. AVG. POWER AT 25° C : 1 W per termination / 3 W total power

ELECTRICAL CHARACTERISTICS

Actuator : NORMALLY OPEN

Nominal current ** : 250 mA

Actuator voltage (Vcc) : 12V (10.2 to 13V)

Terminals : 25 pins D-SUB male connector TTL inputs (E) - High level : 2.2 to 5.5 V / 800µA at 5.5 V

- Low level : 0 to 0.8 V / 20 μ A at 0.8 V

MECHANICAL CHARACTERISTICS

Connectors : N female per MIL-C 39012
Life : 2 million cycles per position

Switching Time*** : < 15 msConstruction : Splashproof
Weight : < 460 g

ENVIRONMENTAL CHARACTERISTICS

Operating temperature range : -40°C to +85°C
Storage temperature range : -55°C to +85°C

(* Average power at 25°C per RF Path)

(** At 25° C ±10%)

(*** Nominal voltage ; 25° C)



Technical Data Sheet

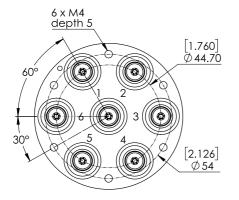


SP6T Terminated Ramses N 12.4GHz Normally open 12Vdc TTL Diodes

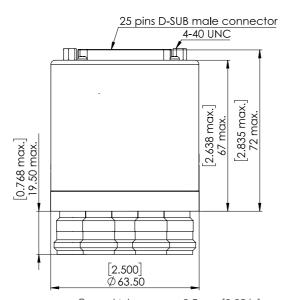
D-sub connector

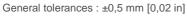
PAGE 2/2 ISSUE 22-03-22 SERIE : SPnT PART NUMBER : R574102625

DRAWING

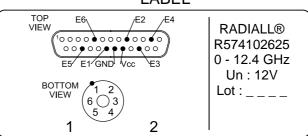


TTL input	RF Continuity	
E1 = 1	IN ↔ 1	
E2 = 1	$IN \leftrightarrow 2$	
E3 = 1	IN ↔ 3	
E4 = 1	IN ↔ 4	
E5 = 1	IN ↔ 5	
E6 = 1	IN ↔ 6	



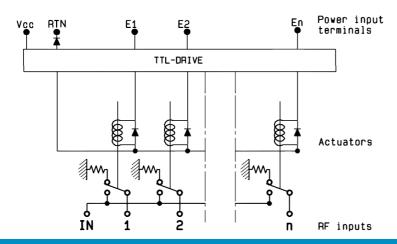


LABEL





SCHEMATIC DIAGRAM



This document contains proprietary information and such information shall not be disclosed to any third party for any purpose whatsoever or used for manufacturing purposes without prior written agreement from Radiall. The data defined in this document are given as an indication, in the effort to improve our products; we reserve the right to make any changes judged necessary.