Technical Data Sheet



SP6T Terminated Ramses 2.4mm 50GHz Normally open 12Vdc Pins Terminals

PAGE 1/2 ISSUE 10-07-19 SERIE : SPnT PART NUMBER : R574J02600

RF CHARACTERISTICS

Number of ways : 6

Frequency range : 0 - 50 GHz Impedance : 50 Ohms

Frequency (GHz)	DC - 6	6 - 12.4	12.4 - 18	18 - 26.5	26.5 - 40	40 - 50
VSWR max	1.30	1.40	1.50	1.70	1.90	2.20
Insertion loss max	0.20 dB	0.40 dB	0.50 dB	0.70 dB	0.90 dB	1.20 dB
Isolation min	70 dB	60 dB	60 dB	55 dB	50 dB	50 dB
Average power (*)	40 W	30 W	25 W	15 W	5 W	3 W

TERMINATION IMPEDANCE : 50 Ohms

TERM. AVG. POWER AT 25° C : 1 W per termination / 3 W total power

ELECTRICAL CHARACTERISTICS

Actuator : NORMALLY OPEN

Nominal current ** : 250 mA

Actuator voltage (Vcc) : 12V (10.2 to 13V) / NEGATIVE COMMON
Terminals : solder pins (250°C max. / 30 sec.)

MECHANICAL CHARACTERISTICS

Connectors : 2.4mm female (Accoding to IEEE STD 287)

Life : 2 million cycles per position

Switching Time*** : <15 ms

Construction : Splashproof

Weight : < 250 g

ENVIRONMENTAL CHARACTERISTICS

Operating temperature range : -25°C to +70°C Storage temperature range : -40°C to +85°C

(* Average power at 25°C per RF Path)

(** At 25° C ±10%)

(*** Nominal voltage; 25° C)



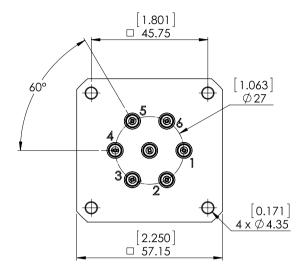
Technical Data Sheet



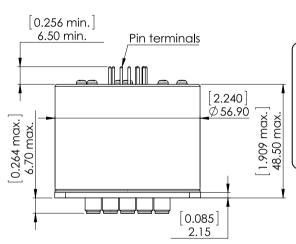
SP6T Terminated Ramses 2.4mm 50GHz Normally open 12Vdc Pins Terminals

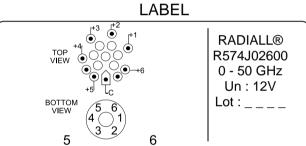
PAGE 2/2 ISSUE 10-07-19 SERIE : SPnT PART NUMBER : R574J02600

DRAWING



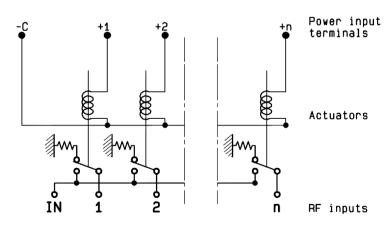
Voltage	RF Continuity		
-C +1	$IN \leftrightarrow 1$		
-C +2	$IN \leftrightarrow 2$		
-C +3	$IN \leftrightarrow 3$		
-C +4	$IN \leftrightarrow 4$		
-C +5	IN ↔ 5		
-C +6	$IN \leftrightarrow 6$		

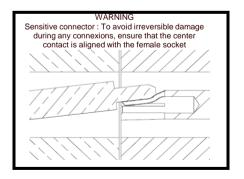




General tolerances: ±0,5 mm [0,02 in]

SCHEMATIC DIAGRAM





This document contains proprietary information and such information shall not be disclosed to any third party for any purpose whatsoever or used for manufacturing purposes without prior written agreement from Radiall. The data defined in this document are given as an indication, in the effort to improve our products; we reserve the right to make any changes judged necessary.