# **Technical Data Sheet**



SP6T Ramses SMA2.9 40GHz Normally open 28Vdc D-sub connector

PAGE 1/2 | ISSUE 22-03-22 | SERIE : SPNT | PART NUMBER : R573803605

### **RF CHARACTERISTICS**

Number of ways : 6

Frequency range : 0 - 40 GHz Impedance : 50 Ohms

Frequency (GHz)	DC - 6	6 - 12.4	12.4 - 18	18 - 26.5	26.5 - 40
VSWR max	1.30	1.40	1.50	1.70	2.20
Insertion loss max	0.20 dB	0.40 dB	0.50 dB	0.70 dB	1.10 dB
Isolation min	70 dB	60 dB	60 dB	55 dB	50 dB
Average power (*)	40 W	30 W	25 W	15 W	5 W

## **ELECTRICAL CHARACTERISTICS**

Actuator : NORMALLY OPEN

Nominal current \*\* : 102 mA

Actuator voltage (Vcc) : 28V (24 to 30V) / NEGATIVE COMMON

Terminals : 25 pins D-SUB male connector

### MECHANICAL CHARACTERISTICS

Connectors : SMA 2.9 female per MIL-C 39012
Life : 2 million cycles per position

Switching Time\*\*\* : < 15 ms

Construction : Splashproof

Weight : < 220 g

#### **ENVIRONMENTAL CHARACTERISTICS**

Operating temperature range : -40°C to +85°C Storage temperature range : -55°C to +85°C

(\* Average power at 25°C per RF Path)

(\*\* At 25° C ±10%)

(\*\*\* Nominal voltage; 25° C)



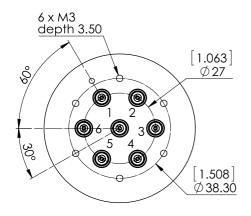
# **Technical Data Sheet**



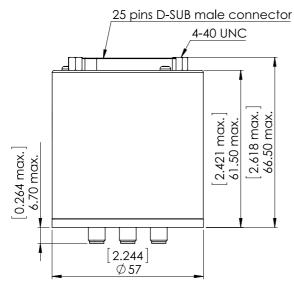
SP6T Ramses SMA2.9 40GHz Normally open 28Vdc D-sub connector

PAGE 2/2 ISSUE 22-03-22 SERIE : SPnT PART NUMBER : R573803605

#### **DRAWING**



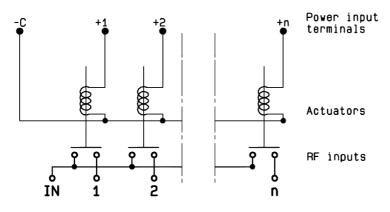
Voltage	RF Continuity		
-C +1	$IN \leftrightarrow 1$		
-C +2	$IN \leftrightarrow 2$		
-C +3	IN ↔ 3		
-C +4	$IN \leftrightarrow 4$		
-C +5	IN ↔ 5		
-C +6	$IN \leftrightarrow 6$		



#### 

General tolerances: ±0,5 mm [0,02 in]

### SCHEMATIC DIAGRAM



This document contains proprietary information and such information shall not be disclosed to any third party for any purpose whatsoever or used for manufacturing purposes without prior written agreement from Radiall. The data defined in this document are given as an indication, in the effort to improve our products; we reserve the right to make any changes judged necessary.