Technical Data Sheet



DPDT Ramses Low PIM N 12.4GHz Latching 12Vdc Positive common D-sub connector with bracket

PAGE 1/2 ISSUE 16-03-16 SERIE : DPDT PART NUMBER : R577132015LP

RF CHARACTERISTICS

Frequency range : 0 - 12.4 GHz Impedance : 50 Ohms

Frequency (GHz)	DC - 1	1 - 2	2 - 3	3 - 8	8 - 12.4
VSWR max	1.15	1.20	1.25	1.35	1.50
Insertion loss max	0.15 dB	0.20 dB	0.25 dB	0.35 dB	0.50 dB
Isolation min	85 dB	80 dB	75 dB	70 dB	60 dB
Average power (*)	700 W	500 W	400 W	250 W	200 W

	Passive intermodulation		
Tone 1	1810 MHz, approximately 43 dBm		
Tone 2	1850 MHz, approximately 43 dBm		
3 rd order PIM	- 160 dBc at 1770 MHz		

Depending on application, carrier powers and frequencies, PIM measurements can vary. PIM testing is not measured during product acceptance test.

ELECTRICAL CHARACTERISTICS

Actuator : LATCHING
Nominal current ** : 320 mA

Actuator voltage (Vcc) : 12V (10.2 to 13V) / POSITIVE COMMON

Terminals : 9 pins D-SUB male connector

MECHANICAL CHARACTERISTICS

Connectors***** : N female per MIL-C 39012

Life : 2 million cycles

Switching Time*** : <15 ms

Construction : Splashproof

Weight : < 215 g

ENVIRONMENTAL CHARACTERISTICS

Operating temperature range : -25°C to +70°C
Storage temperature range : -55°C to +85°C

(* Average power at 25°C per RF Path)

(** At 25° C ±10%)

(*** Nominal voltage; 25° C)

(***** Recommended mating torque: 300 N.cm)



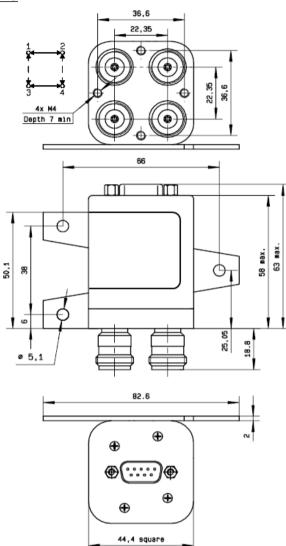




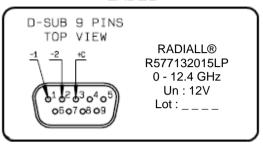
DPDT Ramses Low PIM N 12.4GHz Latching 12Vdc Positive common D-sub connector with bracket

PAGE 2/2 ISSUE 16-03-16 SERIE : DPDT PART NUMBER : R577132015LP

DRAWING

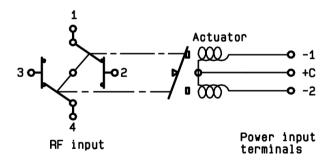


LABEL



General tolerances: ±0.5 mm

SCHEMATIC DIAGRAM



Voltage	RF Continuity		
+C -1	$1 \leftrightarrow 3 / 2 \leftrightarrow 4$		
+C -2	$1 \leftrightarrow 2 / 3 \leftrightarrow 4$		