Technical Data Sheet



DPDT Ramses SMA 18GHz Failsafe 12Vdc TTL Diodes Pins Terminals with bracket

PAGE 1/2 ISSUE 06-02-18 SERIE : DPDT PART NUMBER : R577412100

RF CHARACTERISTICS

Frequency range : 0 - 18 GHz Impedance : 50 Ohms

Frequency (GHz)	DC - 3	3 - 8	8 - 12.4	12.4 - 18
VSWR max	1.20	1.30	1.40	1.50
Insertion loss max	0.20 dB	0.30 dB	0.40 dB	0.50 dB
Isolation min	80 dB	70 dB	65 dB	60 dB
Average power (*)	240 W	150 W	120 W	100 W

ELECTRICAL CHARACTERISTICS

Actuator : FAILSAFE
Nominal current ** : 340 mA

Actuator voltage (Vcc) : 12V (10.2 to 13V)

Terminals : solder pins (250°C max. / 30 sec.)
TTL inputs (E) - High level : 2.2 to 5.5 V / 800µA at 5.5 V

- Low level : 0 to 0.8 V / 20µA at 0.8 V

MECHANICAL CHARACTERISTICS

Connectors : SMA female per MIL-C 39012

Life : 2.5 million cycles

Switching Time*** : <15 ms

Construction : Splashproof

Weight : <100 g

ENVIRONMENTAL CHARACTERISTICS

Operating temperature range : -40°C to +85°C Storage temperature range : -55°C to +85°C

(* Average power at 25°C per RF Path)

(** At 25° C ±10%)

(*** Nominal voltage; 25° C)



This document contains proprietary information and such information shall not be disclosed to any third party for any purpose whatsoever or used for manufacturing purposes without prior written agreement from Radiall. The data defined in this document are given as an indication, in the effort to improve our products; we reserve the right to make any changes judged necessary.

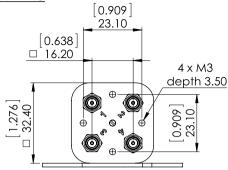
Technical Data Sheet

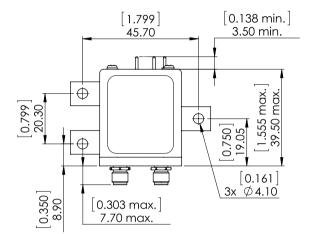


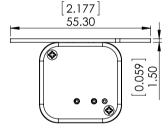
DPDT Ramses SMA 18GHz Failsafe 12Vdc TTL Diodes Pins Terminals with bracket

PAGE **2/2** ISSUE 06-02-18 SERIE: DPDT PART NUMBER: **R577412100**

DRAWING



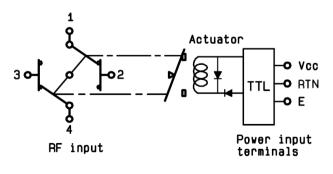




General tolerances: ±0,5 mm [0,02 in]

SCHEMATIC DIAGRAM

Position: De energized





LABEL

RADIALL® R577412100 0 - 18 GHz Un: 12V Lot : _ _ _ _

E GND Vcc

RF Continuity TTL input $1 \leftrightarrow 2 / 3 \leftrightarrow 4$ E = 0