Technical Data Sheet



SP6T Ramses SMA 18GHz Latching Self-cut-off Indicators 12Vdc

TTL Diodes D-sub connector

PAGE 1/2 ISSUE 09-03-21 SERIE : SPNT PART NUMBER : R573452625

RF CHARACTERISTICS

Number of ways : 6

Frequency range : 0 - 18 GHz Impedance : 50 Ohms

Frequency (GHz)	DC - 3	3 - 8	8 - 12.4	12.4 - 18
VSWR max	1.20	1.30	1.40	1.50
Insertion loss max	0.20 dB	0.30 dB	0.40 dB	0.50 dB
Isolation min	80 dB	70 dB	60 dB	60 dB
Average power (*)	240 W	150 W	120 W	100 W

ELECTRICAL CHARACTERISTICS

Actuator : LATCHING

Nominal current ** : 320 mA / RESET : 1920 mA ****

Actuator voltage (Vcc) : 12V (10.2 to 13V)

Terminals : 25 pins D-SUB male connector

TTL inputs (E) - High level : **2.2 to 5.5 V / 800μA at 5.5 V**

- Low level : 0 to 0.8 V / 20μA at 0.8 V

MECHANICAL CHARACTERISTICS

Connectors : SMA female per MIL-C 39012 Life : 5 million cycles per position

Switching Time*** : < 15 ms

Construction : Splashproof

Weight : < 220 g

ENVIRONMENTAL CHARACTERISTICS

Operating temperature range : -40°C to +85°C
Storage temperature range : -55°C to +85°C

(* Average power at 25°C per RF Path)

(** At 25° C ±10%)

(*** Nominal voltage; 25° C)

(**** Reset : supply voltage time 1sec. max. / duty cycle 10%)





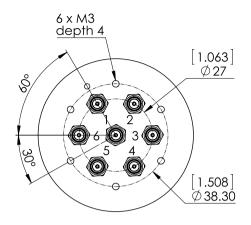


SP6T Ramses SMA 18GHz Latching Self-cut-off Indicators 12Vdc

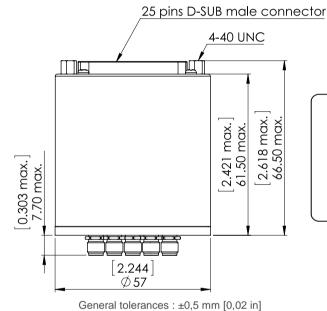
TTL Diodes D-sub connector

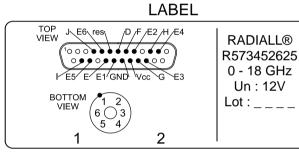
PAGE 2/2 ISSUE 09-03-21 SERIE : SPNT PART NUMBER : R573452625

DRAWING



TTL input	RF Continuity	Ind.
RESET = 1	All ports open	
E1 = 1	IN ↔ 1	D.E
E2 = 1	$IN \leftrightarrow 2$	D.F
E3 = 1	$IN \leftrightarrow 3$	D.G
E4 = 1	$IN \leftrightarrow 4$	D.H
E5 = 1	IN ↔ 5	D.I
E6 = 1	$IN \leftrightarrow 6$	D.J

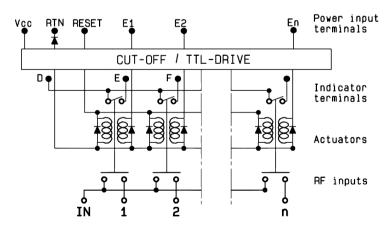






General tolerances . ±0,5 mm [0,02 m

SCHEMATIC DIAGRAM



This document contains proprietary information and such information shall not be disclosed to any third party for any purpose whatsoever or used for manufacturing purposes without prior written agreement from Radiall. The data defined in this document are given as an indication, in the effort to improve our products; we reserve the right to make any changes judged necessary.