

Description:

25254 GNSS Patch Antenna

PART NUMBER: ANT2525B00DTGNSSS

Features:

- Size: 25x25x4 mm
- High radiation efficiency
- · Pin-solder process
- RoHS compliant



Applications:

- Navigation device
- Telematics box
- Fleet management

In the effort to improve our products, we reserve the right to make changes judged to be necessary. CONFIDENTIAL AND PROPRIETARY INFORMATION

This document contains confidential and proprietary information of Pulse Electronics, Inc. (Pulse) and is protected by copyright, trade secret and other state and rederal laws. Its receipt or possession does not convey any rights to reproduce, disclose its contents, or to manufacture, use or sell anything it may describe. Reproduction, disclosure or use without specific written authorization of Pulse is strictly forbidden. For more information:



Description:

25254 GNSS Patch Antenna

PART NUMBER: ANT2525B00DTGNSSS

ELECTRICAL SPECIFICATIONS

BEIDOU: 1561 MHz **Working Frequency**

GPS: 1575 MHz

GLONASS: 1602 MHz

BEIDOU: 5.0 dBic (Typ.) GPS: 5.4 dBic (Typ.)

GLONASS: 5.6 dBic (Typ.)

VSWR. 3.0 Max.

Right Hand Circular Polarization

Axis Ratio ≤10 dBi

- 30~85 °C

50 Ω

Operating Temperature

Gain

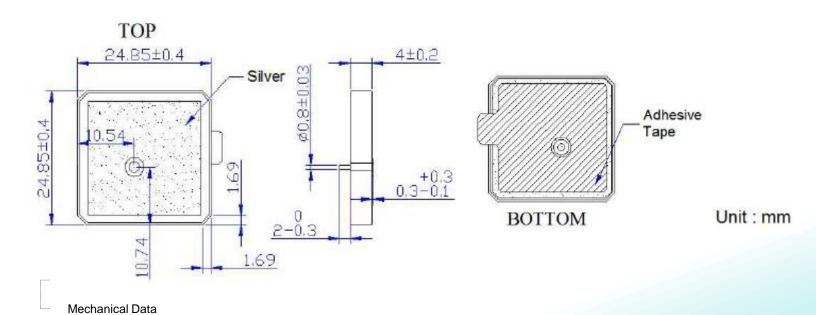
Polarization

Impedance

1. Based on 70×70 mm2 square ground plane.

2. Centre frequency will be offset to working frequency while changes of customer's housing and ground plane.

MECHANICAL DRAWING



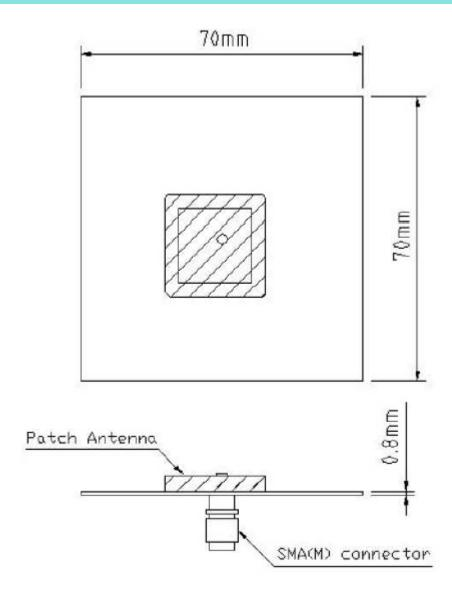


Description:

25254 GNSS Patch Antenna

PART NUMBER: ANT2525B00DTGNSSS

REFERENCE DESIGN OF EVALUATION BOARD



Ground Plane Size: 70x70 mm²



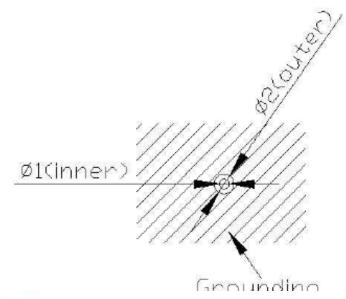
Description:

25254 GNSS Patch Antenna

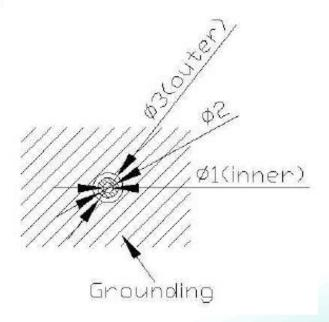
PART NUMBER: ANT2525B00DTGNSSS

REFERENCE DESIGN OF EVALUATION BOARD

Top View



Bottom View



Layout Footprint Recommendation

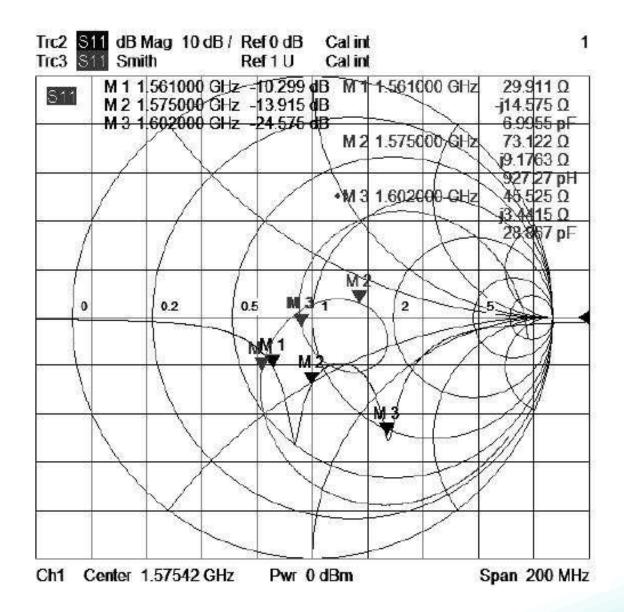


Description:

25254 GNSS Patch Antenna

PART NUMBER: ANT2525B00DTGNSSS

REFERENCE DESIGN OF EVALUATION BOARD



Return Loss

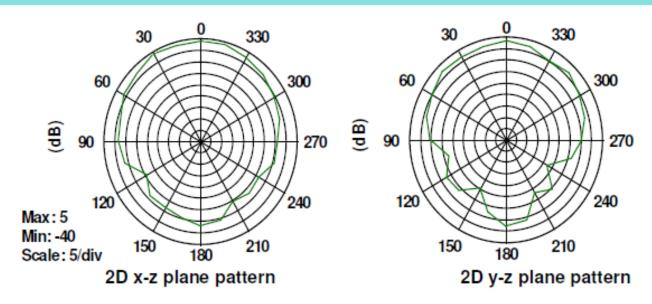


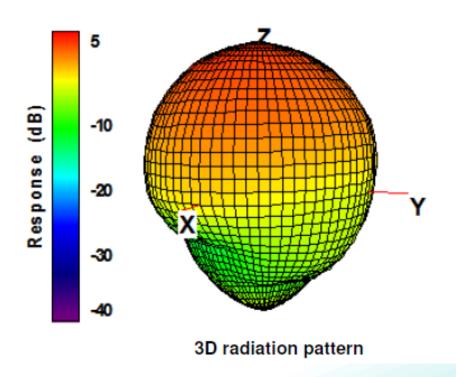
Description:

25254 GNSS Patch Antenna

PART NUMBER: ANT2525B00DTGNSSS

REFERENCE DESIGN OF EVALUATION BOARD





Radiation Pattern (Frequency = 1561MHz)

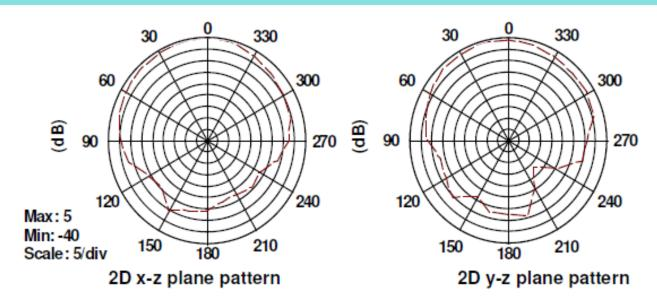


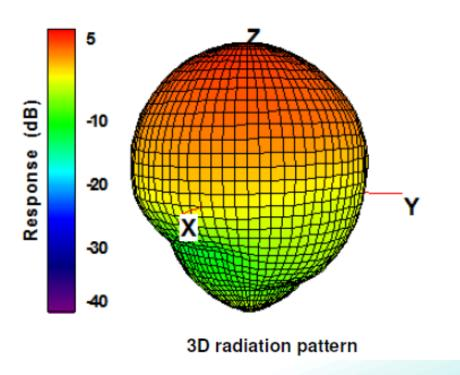
Description:

25254 GNSS Patch Antenna

PART NUMBER: ANT2525B00DTGNSSS

REFERENCE DESIGN OF EVALUATION BOARD





Radiation Pattern (Frequency = 1575MHz)

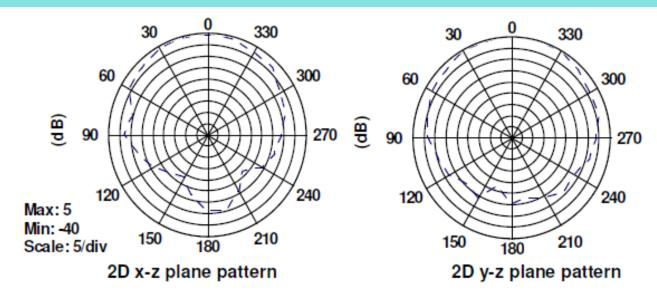


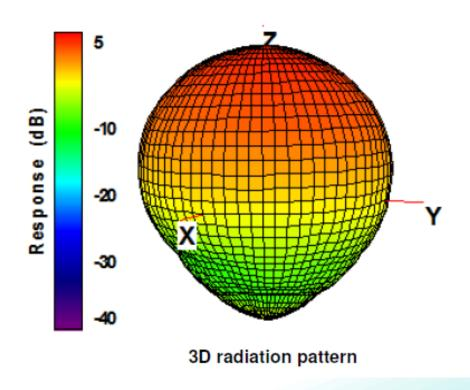
Description:

25254 GNSS Patch Antenna

PART NUMBER: ANT2525B00DTGNSSS

REFERENCE DESIGN OF EVALUATION BOARD





Radiation Pattern (Frequency = 1602MHz)



Description:

25254 GNSS Patch Antenna

PART NUMBER: ANT2525B00DTGNSSS

REVISION HISTORY

Revision	Date	Description	
Version 1	Oct 14 2020	- New issue	