soberton inc.

EM ELECTRET CONDENSER MICROPHONE

Acoustic Product Specification

Product No: EM-6027UN-38



Release | Revision: A/2019

TYPE: Noise Cancelling

CONTENTS

This document contains the technical specifications for the Unidirectional Noise Cancelling electret condenser microphone.

Page 1 Electrical Characteristics

Page 2 Typical Frequency Response Curve Measurement Circuit

Page 3 Measurement Setup Drawing Product External and Dimensions

Page 4 Exploded Drawing

Electrical Characteristics Temperature =20±2°C Humidity=65±5% Air pressure=86 to 106 KPa

Sensitivity

Symbol: S	Unit: dB
Condition:	0dB=1V/Pa, at 1KHz

Limits: Min: -41 Center: -38 Max: -35

Output impedance

Symbol: Z out **Unit:** $K\Omega$

Condition: f=1kHz

Limits: Max: 2.2

Current Consumption

 Symbol: IDSS
 Unit: μA

 Condition: V_{CC} = 2.0V, R_L=2.2KΩ

Limits: Max: 500

Signal to Noise Ratio

Symbol: S/N Unit: dB

Condition: at 1kHz S.P.L=1Pa (A-Weighted Curve)

Limits: Min: 70

Decreasing Voltage

Symbol: ∆S-VS Unit: dB

Condition: V_{CC} = 3.0V to 2.0V

Limits: Max: -3

Operating Voltage

Unit: V

Limits: Min: 1.0 Max: 10

Maximum input S.P.L

Unit: dB

Condition: THD<3%, 1kHz

Limits: Max: 110

Directional Sensitivity

Condition: 1kHz @ 180 degree

Material Table

Page 5 Temperature Conditions Reliability Test

Page 6 Soldering Condition Heat Sink

Page 7 Packing Limits: Min: 10

Unit: dB

Dimension

Ø 6.0x2.7mm

IP Level

IP50

www.soberton.com



mi ho

soberton inc.

EM ELECTRET CONDENSER MICROPHONE

Acoustic Product Specification

Product No: EM-6027UN-38



Release | Revision: A/2019

TYPE: Noise Cancelling

CONTENTS

This document contains the technical specifications for the Unidirectional Noise Cancelling electret condenser microphone.

Page 1

Electrical Characteristics

Page 2

Typical Frequency Response Curve Measurement Circuit

Page 3

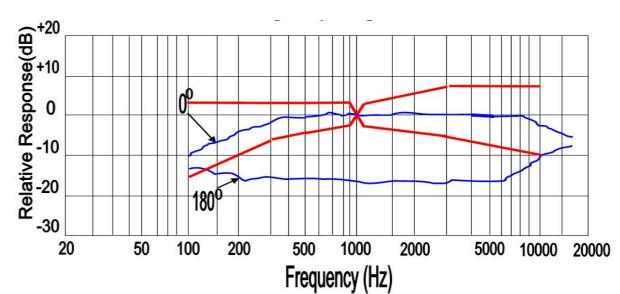
Measurement Setup Drawing Product External and Dimensions

Page 4

Exploded Drawing

Typical Frequency Response Curve

Frequency Response

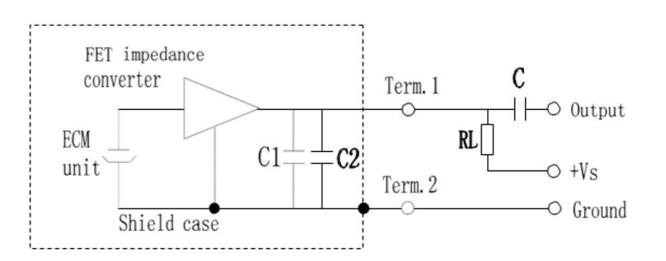


Microphone Response Tolerance Window

Frequency(Hz)	Lower Limit(dB)	Upper Limit(dB)
100	-15	+3
800	-4	+3
1000	0	0
1200	-4	+4
3000	-5	+8
5000	-6	+8
10000	-10	+8

Measurement Circuit

 $RL = 2.2K\Omega$ Vs = 2.0V C1 = 10pF C2=33pF C = 1µF



Material Table

Page 5 Temperature Conditions Reliability Test

Page 6 Soldering Condition Heat Sink

Page 7 Packing

2

www.soberton.com



soberton inc.

EM ELECTRET CONDENSER MICROPHONE

Acoustic Product Specification

Product No: EM-6027UN-38



Release | Revision: A/2019

TYPE: Noise Cancelling

CONTENTS

This document contains the technical specifications for the Unidirectional Noise Cancelling electret condenser microphone.

Page 1

Electrical Characteristics

Page 2

Typical Frequency Response Curve Measurement Circuit

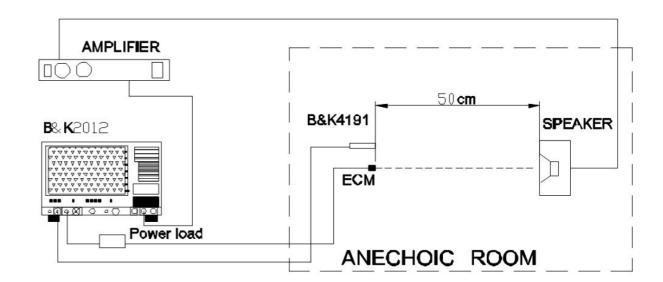
Page 3

Measurement Setup Drawing Product External and Dimensions

Page 4

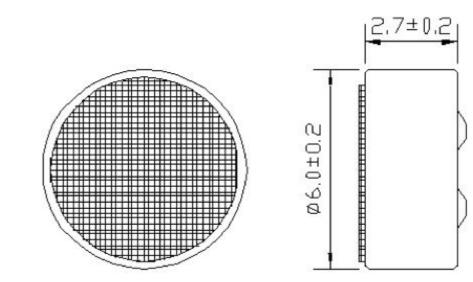
Exploded Drawing

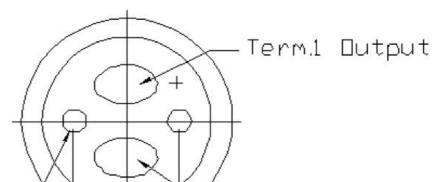
Measurement Setup Drawing



Product External and Dimension

Unit: mm



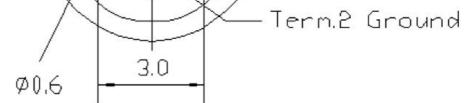


Material Table

Page 5 Temperature Conditions Reliability Test

Page 6 Soldering Condition Heat Sink

Page 7 Packing



www.soberton.com



soberton inc.

EM ELECTRET CONDENSER MICROPHONE

Acoustic Product Specification

Product No: EM-6027UN-38



Release | Revision: A/2019

TYPE: Noise Cancelling

CONTENTS

This document contains the technical specifications for the Unidirectional Noise Cancelling electret condenser microphone.

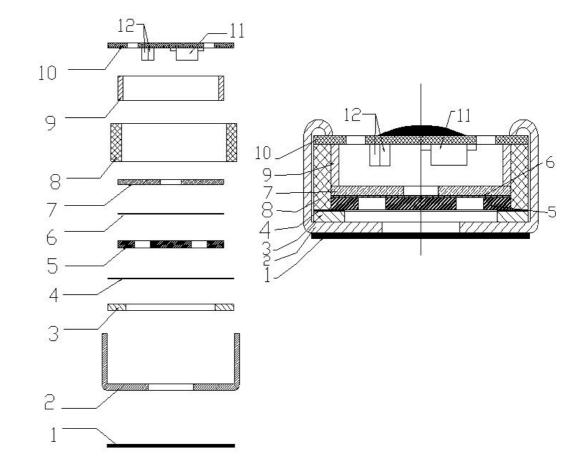
Page 1 Electrical Characteristics

Page 2 Typical Frequency Response Curve Measurement Circuit

Page 3 Measurement Setup Drawing Product External and Dimensions

Page 4 Exploded Drawing

Exploded Drawing and Material Table



No.	Part Name	Material	Quantity
1	Dustproof Gauze		1
2	Case	Al-Mg Alloy	1
3	Diaphragm		1
4	Spacer		1
5	Electret Plate		
6	Damping		1
7	One Hole Plate		
8	Chamber		1
9	Copper Ring		1
10	РСВ	FR-4	1
11	FET		1

Material Table

Page 5 Temperature Conditions Reliability Test

Page 6 Soldering Condition Heat Sink

Page 7 Packing

www.soberton.com



4

nul Inc

soberton inc.

EM ELECTRET CONDENSER MICROPHONE

Acoustic Product Specification

Product No: EM-6027UN-38



Release | Revision: A/2019

TYPE: Noise Cancelling

CONTENTS

This document contains the technical specifications for the Unidirectional Noise Cancelling electret condenser microphone.

Page 1 Electrical Characteristics

Page 2 Typical Frequency Response Curve Measurement Circuit

Page 3 Measurement Setup Drawing Product External and Dimensions

Page 4 Exploded Drawing

Temperature Conditions

Operating Temperature Range

-40°C~+85°C

Storage Temperature Range

-40°C~+85°C

Reliability Test

After each of the following tests, the sensitivity of the microphone should be within ± 3 dB of initial sensitivity after 3 hours of conditioning at 20°C.

Vibration Test

Frequency: 10Hz~55Hz

Amplitude: 1.52mm

Change of Frequency: 1 octave/min

2 hours in each of axis

High Temperature Test

+85°C for 240 hours.

Low Temperature Test

-40°C for 240 hours.

Humidity Test

90%~95%RH,+40°C for 240 hours.

Thermal Shock Test

-40°C, 30 minutes \leftrightarrow +80°C, 30 minutes, repeated 32 cycles \rightarrow room temperature, 3 hours.

Temperature Cycles

Packing Drop Test

Height: 1.5m

Procedure: 5 times from each of 3 axis

Electrostatic Discharge

Tested to IEC61000-4-2 level 3:

a) Contact Discharge: The microphone shall operate normally after 10 discharges to is 6KV DC and the discharge network is 150pF and 330Ω .

Material Table

Page 5 Temperature Conditions Reliability Test

Page 6 Soldering Condition Heat Sink

Page 7 Packing b) Air Discharge: The microphone shall operate normally after 10 discharges to is 8KV DC and the discharge network is 150pF and 330 Ω

www.soberton.com



soberton inc.

EM ELECTRET CONDENSER MICROPHONE

Acoustic Product Specification

Product No: EM-6027UN-38



Release | Revision: A/2019

TYPE: Noise Cancelling

CONTENTS

This document contains the technical specifications for the Unidirectional Noise Cancelling electret condenser microphone.

Page 1 Electrical Characteristics

Page 2 Typical Frequency Response Curve Measurement Circuit

Page 3 Measurement Setup Drawing Product External and Dimensions

Page 4 Exploded Drawing

Soldering Condition

We suggest using anti-static soldering machine which can control soldering temperature automatically.

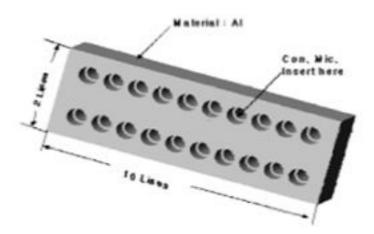
Soldering temperature should be controlled under 320° C and soldering time for each terminal should be 1~2 seconds.

Microphone should be fixed on the metal block (heat sink), which has high radiation effects, and heat sink shall contact with MIC tightly.

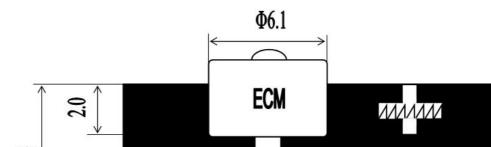
Microphone may easily be destroyed by the static electricity. The countermeasure for eliminating the static electricity shall be by grounding the worktable and operator.

Heat Sink

Shape of heat sink



Shape of hole at fixed part



Material Table

Page 5 Temperature Conditions Reliability Test

Page 6 Soldering Condition Heat Sink

Page 7 Packing € • • •

www.soberton.com



ml III.

soberton inc.

EM ELECTRET CONDENSER MICROPHONE

Acoustic Product Specification

Product No: EM-6027UN-38



Release | Revision: A/2019

TYPE: Noise Cancelling

CONTENTS

This document contains the technical specifications for the Unidirectional Noise Cancelling electret condenser microphone.

Page 1 Electrical Characteristics

Page 2 Typical Frequency Response Curve Measurement Circuit

Page 3 Measurement Setup Drawing Product External and Dimensions

Page 4 Exploded Drawing

Packing

Details

Dimension: (length x width x height) unit:mm

Anti-Static Bag: 80 x 80 x 2mm Small Box: 85 x 85 x 10mm Middle Box: 175 x 85 x 50mm Carton Size: 550 x 230 x 235mm

Quantity and Weight

C || **D** 400

Material Table

Page 5 Temperature Conditions Reliability Test

Page 6 Soldering Condition Heat Sink

Page 7 Packing Small Box: 100 pcs Middle Box: 1,000 pcs Carton: 30,000 pcs 1PC: 0.2g Net Weight: 6.0kg Gross Weight: 10.0kg

www.soberton.com

