

Acoustic Product Specification

Product Number: EM-4530



Release | Revision: A/2018

CONTENTS

This document contains the technical specifications for the omnidirectional back electret condenser microphone.

Page 1

Electrical Characteristics

Page 2

Typical Frequency Response Curve Measurement Circuit

Page 3

Measurement Setup Drawing Product External and Dimensions

Page 4

Exploded Drawing Material Table

Page 5

Temperature Conditions Reliability Test

Page 6

Soldering Condition Heat Sink

Page 7

Packing

Electrical Characteristics

Sensitivity

Symbol: S Unit: dB

Condition: 0dB=1V/Pa, at 1kHz

Limits: Min: -45 **Center: -42** Max: -39

Output impedance

Symbol: Z out **Unit:** $K\Omega$

Condition: F = 1kHz

Limits: Max: 2.2

Current Consumption

Symbol: IDSS **Unit:** μA

Condition: VCC = 2.0V, RL= $2.2K\Omega$

Limits: Max: 500

Signal to Noise Ratio

Symbol: S/N Unit: dB

Condition: at 1kHz S.P.L=1Pa (A-Weighted Curve)

Limits: Min: 58

Decreasing Voltage

Symbol: ΔS Unit: dB

Condition: VCC= 3.0V to 2.0V

Limits: Max: -3

Operating Voltage

Unit: V

Limits: Min: 1.0 Max: 10

Maximum input S.P.L

Unit: dB

Limits: Max: 110

Test Condition:

Temperature: 20±2°C

Humidity: 65±5%

Air Pressure: 86 ~ 106KPa

Dimension

Ø4.5 x 3.0mm

IP Level

IP50



Acoustic Product Specification

Product Number: EM-4530



Release | Revision: A/2018

CONTENTS

This document contains the technical specifications for the omnidirectional back electret condenser microphone.

Page 1

Electrical Characteristics

Page 2

Typical Frequency Response Curve Measurement Circuit

Page 3

Measurement Setup Drawing Product External and Dimensions

Page 4

Exploded Drawing Material Table

Page 5

Temperature Conditions Reliability Test

Page 6

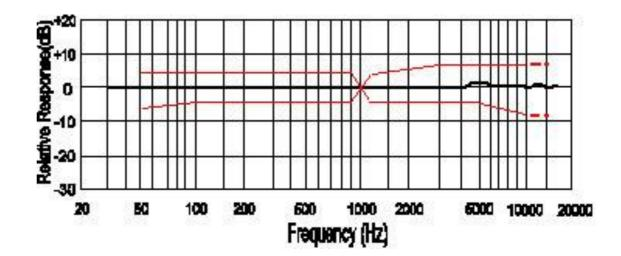
Soldering Condition Heat Sink

Page 7

Packing

Typical Frequency Response Curve

Frequency Response

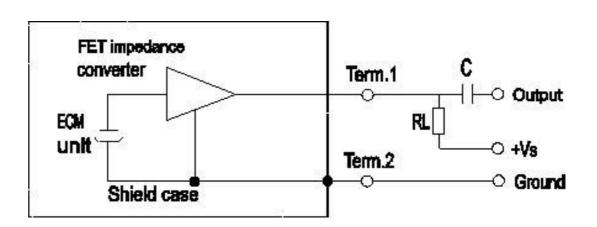


Standard Test Fixture

Frequency(Hz)	Lower Limit(dB)	Upper Limit(dB)
50	-6	+3
100	-3	-3
800	-3	+3
1000	0	0
1200	-3	+3
3000	-3	+8
5000	-3	+8
10000	+8	+8

Measurement Circuit

 $RL = 2.2K\Omega$ VS = 2.0V $C=1\mu F$





soberton inc.

EM ELECTRET CONDENSER MICROPHONE

Acoustic Product Specification

Product Number: EM-4530



Release | Revision: A/2018

CONTENTS

This document contains the technical specifications for the omnidirectional back electret condenser microphone.

Page 1

Electrical Characteristics

Page 2

Typical Frequency Response Curve Measurement Circuit

Page 3

Measurement Setup Drawing
Product External and Dimensions

Page 4

Exploded Drawing Material Table

Page 5

Temperature Conditions Reliability Test

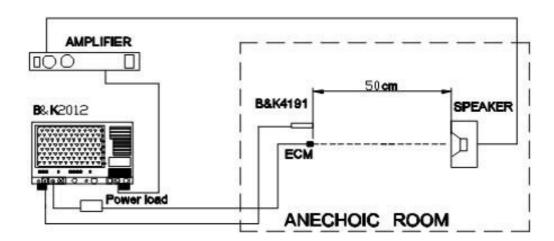
Page 6

Soldering Condition Heat Sink

Page 7

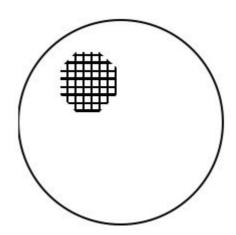
Packing

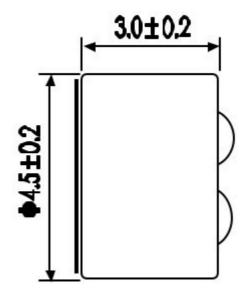
Measurement Setup Drawing

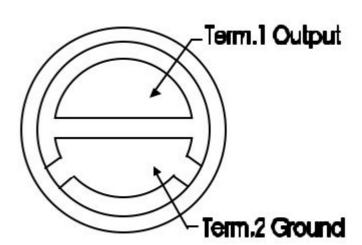


Product External and Dimension

Unit: mm







3





Acoustic Product Specification

Product Number: EM-4530



Release | Revision: A/2018

CONTENTS

This document contains the technical specifications for the omnidirectional back electret condenser microphone.

Page 1

Electrical Characteristics

Page 2

Typical Frequency Response Curve Measurement Circuit

Page 3

Measurement Setup Drawing Product External and Dimensions

Page 4

Exploded Drawing Material Table

Page 5

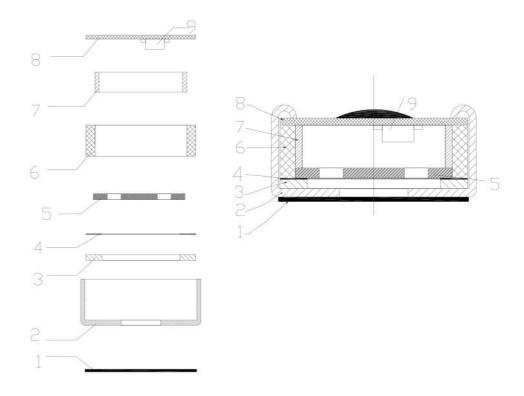
Temperature Conditions Reliability Test

Page 6

Soldering Condition Heat Sink

Page 7

Packing



No.	Part Name	Material	Quantity	Remark
1	Dustproof Gauze	Non-Weave cloth	1	
2	Case	Al & Mg Alloy	1	
3	Diaphragm		1	
4	Spacer		1	
5	Electret Plate		1	
6	Chamber		1	
7	Copper Ring		1	
8	РСВ	FR-4	1	
9	FET		1	



Acoustic Product Specification

Product Number: EM-4530



Release | Revision: A/2018

CONTENTS

This document contains the technical specifications for the omnidirectional back electret condenser microphone.

Page 1

Electrical Characteristics

Page 2

Typical Frequency Response Curve Measurement Circuit

Page 3

Measurement Setup Drawing
Product External and Dimensions

Page 4

Exploded Drawing Material Table

Page 5

Temperature Conditions Reliability Test

Page 6

Soldering Condition Heat Sink

Page 7

Packing

Temperature Conditions

Operating Temperature Range

-40°C~+85°C

Storage Temperature Range

-40°C~+85°C

Reliability Test

After each of the following tests, the sensitivity of the microphone should be within ± 3 dB of initial sensitivity after 3 hours of conditioning at 20°C.

Vibration Test

Frequency: 10Hz~55Hz

Amplitude: 1.52mm

Change of Frequency: 1 octave/min

2 hours in each of axis

High Temperature Test

+85°C for 240 hours.

Low Temperature Test

-40°C for 240 hours.

Humidity Test

90%~95%RH, +60°C for 240 hours.

Thermal Shock Test

-40°C, 30 minutes \leftrightarrow +80°C, 30 minutes, repeated 32 cycles \rightarrow room temperature, 3 hours.

Temperature Cycles

 $-40^{\circ}\text{C} \leftrightarrow +20^{\circ}\text{C} \leftrightarrow +85^{\circ}\text{C} \leftrightarrow +20^{\circ}\text{C} \leftrightarrow -40^{\circ}\text{C}$ (2h) (0.5h) (2h) (0.5h) (2h) (0.5h) (2h) (0.5h) (2h) for 5 cycles.

Packing Drop Test

Height: 1.5m

Procedure: 5 times from each of axis

Electrostatic Discharge

Tested to IEC61000-4-2 level 3:

- a) Contact Discharge: The microphone shall operate normally after 10 discharges to is 6KV DC and the discharge network is 150pF and 330 Ω .
- b) Air Discharge: The microphone shall operate normally after 10 discharges to is 8KV DC and the discharge network is 150pF and 330 Ω .

5



soberton inc.

EM ELECTRET CONDENSER MICROPHONE

Acoustic Product Specification

Product Number: EM-4530



Release | Revision: A/2018

CONTENTS

This document contains the technical specifications for the omnidirectional back electret condenser microphone.

Page 1

Electrical Characteristics

Page 2

Typical Frequency Response Curve Measurement Circuit

Page 3

Measurement Setup Drawing Product External and Dimensions

Page 4

Exploded Drawing Material Table

Page 5

Temperature Conditions Reliability Test

Page 6

Soldering Condition Heat Sink

Page 7

Packing

Soldering Condition

We suggest using anti-static welding machine which can control soldering temperature automatically.

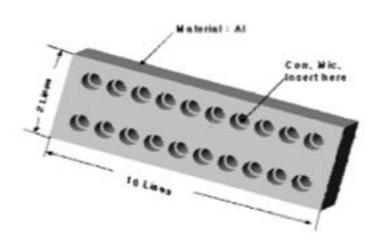
Soldering temperature should be controlled under 320°C and soldering time for each terminal should be 1~2 seconds.

Microphone should be fixed on the metal block (heat sink), which has high radiation effects, and heat sink shall contact with MIC tightly.

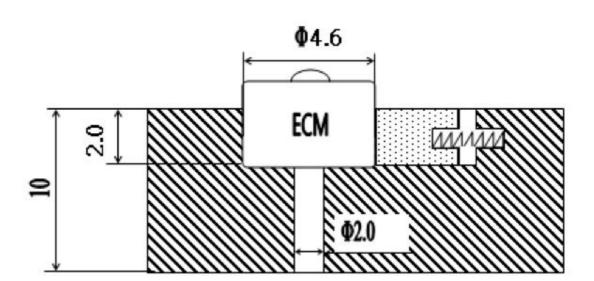
Microphone may easily be destroyed by the static electricity. The countermeasure for eliminating the static electricity shall be by grounding the worktable and operator.

Heat Sink

Shape of heat sink



Shape of hole at fixed part





soberton inc.

EM ELECTRET CONDENSER MICROPHONE

Acoustic Product Specification

Product Number: EM-4530



Release | Revision: A/2018

CONTENTS

This document contains the technical specifications for the omnidirectional back electret condenser microphone.

Page 1

Electrical Characteristics

Page 2

Typical Frequency Response Curve Measurement Circuit

Page 3

Measurement Setup Drawing Product External and Dimensions

Page 4

Exploded Drawing Material Table

Page 5

Temperature Conditions Reliability Test


Page 6

Soldering Condition Heat Sink

Page 7

Packing

Packing



Details

Dimension: (length x width x height) unit:mm

Anti-Static Bag: 80 x 80 x 2mm Small Packet: 80 x 80 x 10mm Middle Box: 175 x 85 x 50mm Carton Size: 550 x 230 x 235mm

Quantity and Weight

Small Box: 100 pcs MIddle Box: 1,000 pcs Carton: 30,000 pcs

1PC: 0.1g

Net Weight: 3.0kg Gross Weight: 7.0kg