

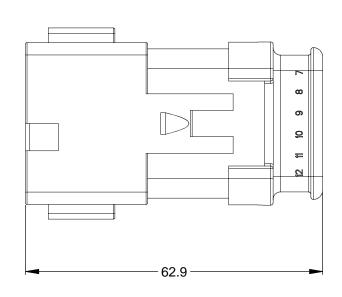
NOTES: UNLESS OTHERWISE SPECIFIED

1\SEE SHEET 2 FOR KEY ARRANGEMENTS AND COLORS.

2. MATERIAL:

HOUSING: THERMOPLASTIC SEAL: SILICONE RUBBER

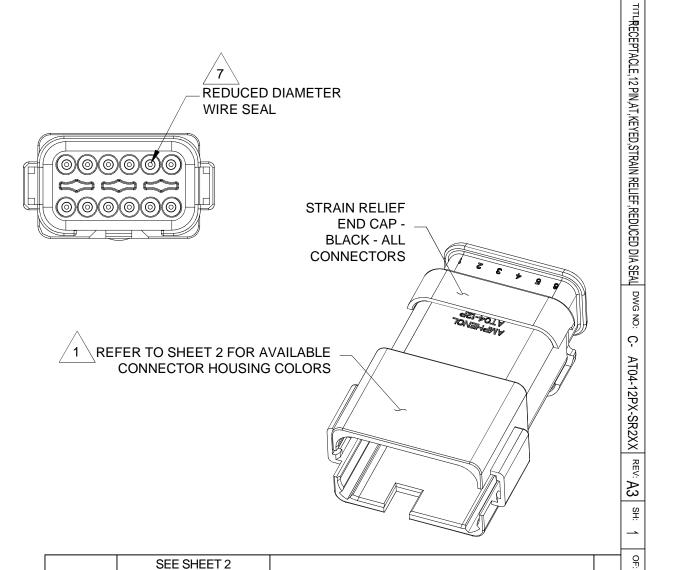
- 3. MODIFICATIONS: STRAIN RELIEF END CAP; REDUCED DIA. WIRE SEAL
- 4. SPECIFICATIONS:
 - 4.1 CURRENT RATING: 13 AMPS
 - 4.2 OPERATING TEMPERATURE: -55°C TO +125°C
 - 4.3 DIELECTRIC WITHSTANDING VOLTAGE: LESS THAN 2 MILLIAMPS CURRENT LEAKAGE @ 1500 VOLTS AC.
 - 4.4 INSULATION RESISTANCE: 1000 MEGOHMS MIN @ 25°C.
 - 4.5 MOISTURE RESISTANCE: IP67 (MATED CONDITION)
 - 4.6 MATING CYCLE DURABILITY: 100 CYCLES
 - 4.7 RoHS COMPLIANT
- 5. MATING PART: AT06-12SX* PLUG (X = A,B,C,D KEYS; * = MODIFICATIONS AND COLORS)
- 6. ALL DIMENSIONS ARE FOR REFERENCE USE ONLY.



7 CONTACT SIZE AND REAR SEAL WIRE RANGE:

CONTACT	MIN. INSUL	MAX. INSUL	TYPICAL
SIZE	O.D.	O.D.	WIRE RANGE
16	1.35 mm (.053 in)	3.05 mm (.120 in)	14 - 20 AWG

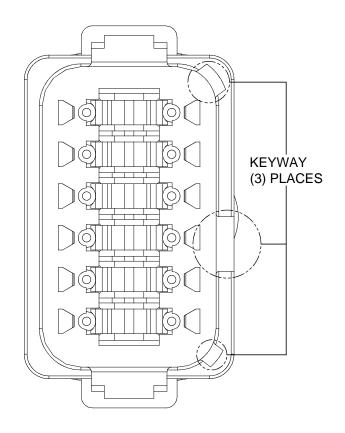
		REVISIONS			
REV	ECO	DESCRIPTION	DATE	BY	APPR
A3	-	RELEASE NEW DRAWING FORMAT	08/08/13	DRP	-

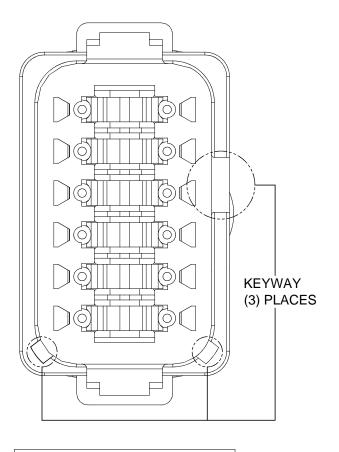


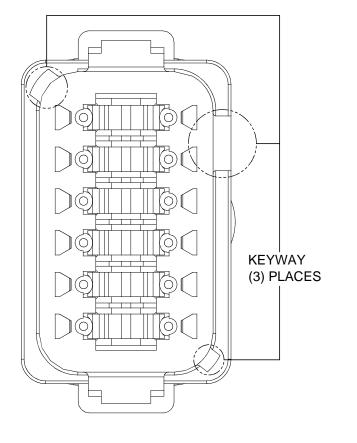
	PART N	NUMBER		DESCRIPTION		ITEM				
QUANTITY		MA	MATERIALS LIST							
UNLESS OTHERWISE SPECIFIED 1) All dimensions are in metric(mm). 2) Tolerances are as follows: DRAWN: D.PARKS D. DATE DRAWN: D.PARKS D. DATE DRAWN: D.PARKS D.		on								
1 PL DEC ±0.30 2 PL DEC ±0.15 3 PL DEC ±0.08 3) Note reference	Fractions ±1/64 Angles ±1° = X	CHECKED: ENGINEER: APPROVAL:			A Subsidiary of Amphenol Corporation 44724 Morley Drive Clinton Township, MI 48036		on			
MATERIAL SPECIFICATIONS: CUSTOMER: THIS DRAWING IS SUPPLIED FOR INFORMATION ONLY, DESIGN FEATURES.			•	,						
PROCESS SPECIFICATION NEXT ASS'Y:	TIONS:	SPECIFICATIONS AND I SPECIFICATIONS AND I SHOWN HEREON ARE THE AMPHENOL CORPORT OF REPRODUCTION ARE DIMENSIONS ARE SUB, MANUFACTURING VARI	PERFOR THE PROPERTION DRATION E IMPL	RMANCE DATA ROPERTY OF DN. NO RIGHTS LIED. ALL D NORMAI	SIZE FSCM NO. B SCALE: NONE	C-	AT04-12	PX-SR		A3

		REVISIONS			
REV	ECO	DESCRIPTION	DATE	BY	APPR

P/N AT04-12PA-SR2GY KEY-A CONFIGURATION STANDARD COLOR: GREY P/N AT04-12PB-SR2BK KEY-B CONFIGURATION STANDARD COLOR: BLACK P/N AT04-12PC-SR2GN KEY-C CONFIGURATION STANDARD COLOR: GREEN P/N AT04-12PD-SR2BR KEY-D CONFIGURATION STANDARD COLOR: BROWN







_
KEYWAY (3) PLACES
(3) PLACES

KEY-A CONFIGURATION					
COLOR	PART NUMBER				
* GREY	AT04-12PA-SR2GY				
BLACK	AT04-12PA-SR2BK				
GREEN	AT04-12PA-SR2GN				
BROWN	AT04-12PA-SR2BR				

KEY-B CONFIGURATION				
COLOR	PART NUMBER			
GREY	AT04-12PB-SR2GY			
*BLACK	AT04-12PB-SR2BK			
GREEN	AT04-12PB-SR2GN			
BROWN	AT04-12PB-SR2BR			

KEY-C CONFIGURATION					
COLOR	PART NUMBER				
GREY	AT04-12PC-SR2GY				
BLACK	AT04-12PC-SR2BK				
* GREEN	AT04-12PC-SR2GN				
BROWN	AT04-12PC-SR2BR				

KEY-D CONFIGURATION					
COLOR	PART NUMBER				
GREY	AT04-12PD-SR2GY				
BLACK	AT04-12PD-SR2BK				
GREEN	AT04-12PD-SR2GN				
*BROWN	AT04-12PD-SR2BR				

NOTE:

AN ASTERISKS (*) PLACED BEFORE THE COLOR DENOTES THE STANDARD MOLDED COLOR OF THE CONNECTORS SHOWN ABOVE. STRAIN RELIEF END CAPS ARE AVAILABLE IN BLACK ONLY.

OTHER COLORS SHOWN ARE AVAILABLE VIA SPECIAL ORDER.

	PART N	NUMBER		DES	DESCRIPTION		ITEM
QUANTITY		MATERIALS LIST					
UNLESS OTHERWISE SPECIFIED		SIGNATURE	S DATE	CINE Cyctoma Componetion			
All dimensions a Tolerances are a PL DEC ±0.30	as follows:	D.PARKS	08/08/13	SINE SY	SINE Systems Corporation		
2 PL DEC ±0.30 2 PL DEC ±0.15 3 PL DEC ±0.08	Fractions ±1/64 Angles ±1°	CHECKED:			bsidiary of Amphe	enol Corporati	on
3) Note reference	= X	ENGINEER:		44724 Morley Drive Clinton Township, MI 48036			
		APPROVAL:		Ollinton		,	
MATERIAL SPECIFICA	TIONS:	CUSTOMER: THIS DRAWING IS SUPPLI	ED FOR		CLE, 12 PIN, AT S IEF END CAP, RE		
PROCESS SPECIFICA	TIONS:	INFORMATION ONLY. DES SPECIFICATIONS AND PE SHOWN HEREON ARE TH THE AMPHENOL CORPOR OF REPRODUCTION ARE DIMENSIONS ARE SUBJEC	SIGN FEATURES, RFORMANCE DAT E PROPERTY OF LATION. NO RIGHT IMPLIED. ALL CT TO NORMAL	SIZE FSCM NO. D	C- AT04-12F	X-SR2XX	REVISION A3
NEAT ASST.		MANUFACTURING VARIAT	IONS.	SCALE: NONE		SHEET 2 OF	2

TITLRECEPTACLE, 12 PIN,AT,KEYED,STRAIN RELIEF,REDUCED DIA SEAL DWG NO: C- AT04-12PX-SR2XX REV: A3 SH:

A Series™ - Contact Size 16 Options (Works with: AT, ATV, AHD-9, ARC, DuraMate and PanelMate Series)

	Machined Contacts, Sockets & Pins					
Part Number	Description	Size	AWG	Туре		
AT60-215-1631	Male Contact - Pin, Gold-plated	16	14	Machined		
AT62-209-1631	Female Contact - Socket, Gold-plated	16	14	Machined		
AT60-215-16141	Male Contact - Pin, Nickel-plated	16	14	Machined		
AT62-209-16141	Female Contact - Socket, Nickel-plated	16	14	Machined		
AT60-202-1631	Male Contact - Pin, Gold-plated	16	16-20	Machined		
AT62-201-1631	Female Contact - Socket, Gold-plated	16	16-20	Machined		
AT60-202-16141	Male Contact - Pin, Nickel-plated	16	16-20	Machined		
AT62-201-16141	Female Contact - Socket, Nickel-plated	16	16-20	Machined		
AT60-202-1631-22	Male Contact - Pin, Gold-plated	16	22-24	Machined		
AT62-201-1631-22	Female Contact - Socket, Gold-plated	16	22-24	Machined		
AT60-202-16141-22	Male Contact - Pin, Nickel-plated	16	22-24	Machined		
AT62-201-16141-22	Female Contact - Socket, Nickel-plated	16	22-24	Machined		

Tooling - Machined Contacts					
Part Number	Description				
AUTK-16	Hand Crimp Tool, Size 16				
AUTK-100	Universal Heavy Duty Contact Crimping Tool Kit, Size 12/16/20				
CA-5D12	Universal Hand Crimp Tool, Size 12/16/20				
CA-5E12	Pneumatic Crimp Tool, Size 12/16/20				

Contact Removal Tools (For both Machined or Stamped & Formed Contacts)				
Part Number	Description			
ATRT-100	Contact and Wedgelock Extraction Tool			
AT11-310-1605	Contact Removal Tool, Plastic, Size 16			

Sealing Plugs (For both Machined or Stamped & Formed Contacts)				
Part Number	Description			
A114017	Sealing Plug, Size 16, White			
A114017-SR	Sealing Plug, Size 16, SR01 Series, Black			
AT13-217-1605	Locking Sealing Plug, Size 16, Grey			
AT13-217-1605-SR	Locking Sealing Plug, Size 16, SR01 Series, Red			

Stamped & Formed Contacts, Sockets & Pins						
Part Number	Description	Size	AWG	Туре		
AT60-14-0122	Male Contact - Pin, Nickel-plated	16	14-18	Stamped & Formed		
AT62-14-0122	Female Contact - Socket, Nickel-plated	16	14-18	Stamped & Formed		
AT60-14-0144	Male Contact - Pin, Gold-plated	16	14-18	Stamped & Formed		
AT62-14-0144	Female Contact - Socket, Gold-plated	16	14-18	Stamped & Formed		
AT60-16-0122	Male Contact - Pin, Nickel-plated	16	16-18	Stamped & Formed		
AT62-16-0122	Female Contact - Socket, Nickel-plated	16	16-18	Stamped & Formed		
AT60-16-0144	Male Contact - Pin, Gold-plated	16	16-18	Stamped & Formed		
AT62-16-0144	Female Contact - Socket, Gold-plated	16	16-18	Stamped & Formed		
AT60-16-0622	Male Contact - Pin, Nickel-plated	16	16-20	Stamped & Formed		
AT62-16-0622	Female Contact - Socket, Nickel-plated	16	16-20	Stamped & Formed		
AT60-16-0644	Male Contact - Pin, Gold-plated	16	16-20	Stamped & Formed		
AT62-16-0644	Female Contact - Socket, Gold-plated	16	16-20	Stamped & Formed		
AT60-16-0677	Male Contact - Pin, Tin-plated	16	16-20	Stamped & Formed		
AT62-16-0677	Female Contact - Socket, Tin-plated	16	16-20	Stamped & Formed		
AT60-16-0822	Male Contact - Pin, Nickel-plated	16	20-22	Stamped & Formed		
AT62-16-0822	Female Contact - Socket, Nickel-plated	16	20-22	Stamped & Formed		
AT60-16-0844	Male Contact - Pin, Gold-plated	16	20-22	Stamped & Formed		
AT62-16-0844	Female Contact - Socket, Gold-plated	16	20-22	Stamped & Formed		

Tooling - Stamped & Formed Contacts		
MFX-3950	Crimp Die - Size 16, 18-20AWG	
MFX-3953	Crimp Die - Size 16, 16-18AWG	
MFX-3975	Crimp Die - Size 16, 14-16AWG	
MFX-3990	Crimp Die - Size 16, 20-22AWG	
ATT-16-00	Hand Crimp Tool - Size 16, 14-16AWG	
ATT-16-01	Hand Crimp Tool - Size 16, 18-20AWG	
ATT-1612-03	Hand Crimp Tool - Size 16, 20-22AWG	