

PRODUCT SPECIFICATION

DOCUMENT NO. ENS000135100						
DESCRIPTION	DRAWN BY	DESIGNED BY	CHECKED BY	APPROVED BY		
MLVS2220PDG Series	Sandy	Oubao	Shawn Yeh	Shawn Yeh		



MLVS2220PDG Series Engineering Specification

1. Scope

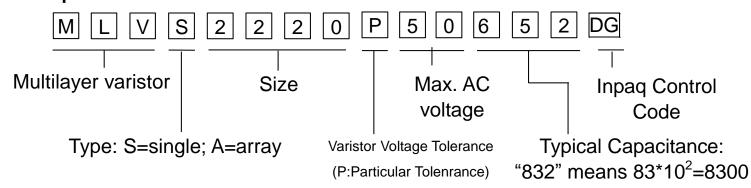
- (1) SMD type zinc oxide based ceramic chip
- (2) Lead free plating termination provided good solderability characteristic
- (3) Insulator over coat keeps excellent low and stable leakage current
- (4) Quick response time (<1ns)
- (5) Low clamping voltage
- (6) High transient current capability
- (7) High reliability
- (8) Meet IEC 61000-4-5 standard
- (9) Compact size for EIA2220

Applications

Applications for Mother Board and Notebook, Cellular Phone, PDA, handheld device, DSC, DV, Scanner, and Set-Top Box etc.

Suitable for Push-Button, Power Line and Low Frequency single line over voltage protect

2. Explanation of Part Number



TITLE: MLVS2220PDG Series Engineering Specification

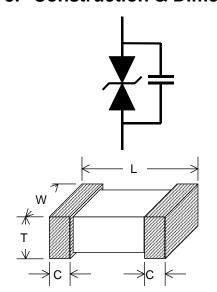
DOCUMENT NO. ENS000135100

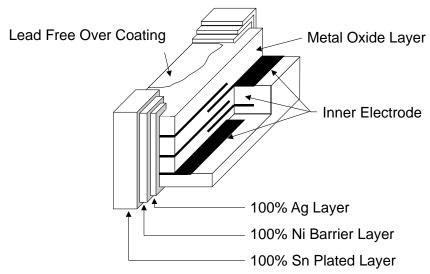
SPEC REV.:A0

Page 1 of 8



3. Construction & Dimension





Unit: mm	2220			
L	5.70±0.4			
W	5.20±0.4			
Т	4.0 Max.			
С	1.4 Max			

TITLE : MLVS2220PDG Series Engineering Specification

DOCUMENT NO. ENS000135100

SPEC REV.:A0 Page 2 of 8



4. Part ratings and characteristics

4.1. Ratings (25°C for characteristics, 125°C for maximum ratings)

4.2.

	Working voltage		Varistor Clamping voltage		Capacitance	Peak current	
Symbol	V_{RMS}	V_{DC}	V_V	Vc	Ср	i _{max}	
Units	Volts	Volts	Volts	Volts	pF	Amps	
Units	(Max.)	(Max.)	VOILS	(Max.)	(Typical)	(Max.)	
Test Condition		< 50 μΑ	1mA DC	10A 8/20μs	1KHz	8/20μs (1Time)	
MLVS2220P14832DG	14	16	21.4~27.8	55	8300	1500	
MLVS2220P14193DG	14	16	21.4~27.9	55	19000	4000	
MLVS2220P50652DG	50	65	73.8~90.2	140	6500	4500	

- V_{RMS} Maximum AC operating voltage the varistor can maintain and not exceed 50μA leakage current
- V_{DC} Maximum DC operating voltage the varistor can maintain and not exceed 50μA leakage current
- V_V -Voltage across the device measured at 1mA DC current. Equivlent to Vb, "Breakdown Voltage".
- Vc Maximum peak voltage across the varistor measured at 8/20us waveform
- Cp Device capacitance measured with zero volt bias 1Vrms.
- i_{max} Maximum peak current which may be applied with 8/20us waveform without device failure

8/20us: Calibration method by short circuit

TITLE : MLVS2220PDG Series Engineering Specification

DOCUMENT NO. ENS000135100

SPEC REV.:A0

Page 3 of 8



5. General electrical specifications

5.1. General technical data

Operating temperature	-55 +125°C
Storage temperature (on board)	-55 +125°C
Response time	<1 ns
Solderability	245±5°C, 5 +0/-0.5sec
Solder leach resistance	260±5°C,10 ±1sec
Number of reflow cycles	3 times (Max.)

5.2. Taping Package Storage Condition

Storage Time: 12 months max. Storage Temperature: 5 to 40°C Relative Humidity: 65% max.

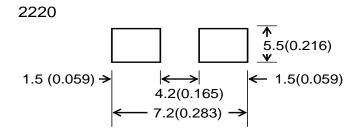
6. Precautions for Handling

6.1. Solder cream in reflow soldering

Refer to the recommendable land pattern as printing mask pattern for solder cream.

(1) Print solder in a thickness of 150 to 200 μm

Dimensions: millimeters (inches)





6.2. Precaution for handling of substrate

Do not exceed to bend the board after soldering this product extremely. (Reference examples)

- Mounting place must be as far as possible from the position, which is close to the break line of board, or on the line of large holes of board.
- Do not bend extremely the board, in mounting another component.

 If necessary, use back-up pin (support pin) to prevent from bending extremely.
- Do not break the board by hand. We recommend using the machine or the jig to break it.

6.3. Precaution for soldering

В

Note that rapid heating, rapid cooling or local heating will easily damage the component.

Do not give heat shock over 100°C in the process of soldering. We recommend taking preheating and gradual cooling.

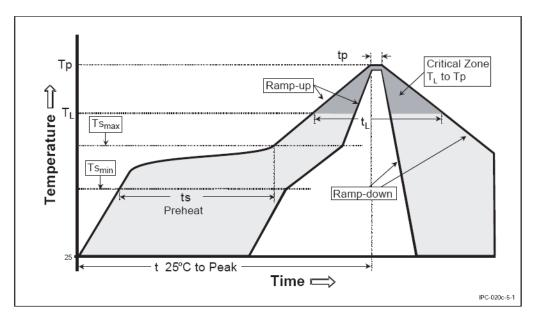
6.4. Recommendable reflow soldering

Profile Feature	Pb-Free Assembly			
Average Ramp-Up Rate	3°C/second max.			
(Tsmax to Tp)				
Preheat				
– Temperature Min (Tsmin)	150°C			
– Temperature Max (Tsmax)	200°C			
Time (tsmin to tsmax)	60-180 seconds			
Time maintained above:				
– Temperature (TL)	217°C			
– Time (tL)	60-150 seconds			
Peak/Classification Temperature (Tp)	260°C			
Time within 5 °C of actual Peak	20.40 seconds			
Temperature (tp)	20-40 seconds			
Ramp-Down Rate	6°C/second max.			
Time 25 °C to Peak Temperature	8 minutes max.			

TITLE : MLVS2220PDG Series Engineering DOCUMENT NO. Specification DOCUMENT NO. ENS000135100 SPEC REV.:A0 Page 5 of 8

<u>www.inpaq.com.tw</u> ; <u>www.inpaqgp.com</u> I-FM-04-40





*According to J-STD-020C

6.5. Solder gun procedure

Note the follows, in case of using solder gun for replacement.

- (1) Use solder tip temperature must be less than 350°C for the period within 3 seconds by using soldering gun under 30W.
- (2) Soldering gun tip shall not touch component directly.

6.6. Soldering volume

Apply proper volume of solder paste, too much may cause crack of component body.

TITLE : MLVS2220PDG Series Engineering Specification

DOCUMENT NO. ENS000135100

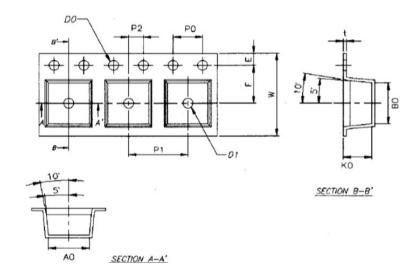
SPEC REV.:A0

Page 6 of 8



7. Taping Package and Label Marking

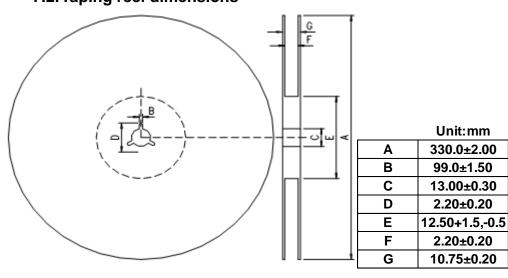
7.1. Carrier tape dimensions



Unit:mm

Туре	Varistor voltage	W	E	F	D0	D1	P0	P1	P2	P0 x10
2220	<30V	12.00	1.75	5.50	1.50	1.50	4.00	8.00	2.00	40.00
	>30V	±0.30	±0.10	±0.05	+0.10,-0	+0.10,-0	±0.10	±0.10	±0.05	±0.20
	Varistor voltage	t	Α0	В0	K0					
	<30V	0.40	5.45	5.95	4.10±0.10					
	>30V	±0.05	±0.05	±0.05	3.10±0.10					

7.2. Taping reel dimensions



TITLE : MLVS2220PDG Series Engineering Specification

DOCUMENT NO. ENS000135100

SPEC REV.:A0

Page 7 of 8

www.inpaq.com.tw; www.inpaqgp.com

В



7.3. Taping specifications

There shall be the portion having no product in both the head and the end of taping, and there shall be the cover tape in the head of taping.

7.4. Label Marking

The label specified as follows shall be put on the side of reel.

- (1) Part No.
- (2) Quantity
- (3) Lot No.

Part No. And Quantity shall be marked on outer packaging.

7.5. Quantity of products in the taping package

- (1) Standard quantity: 1,500pcs/Reel
- (2) Shipping quantity is a multiple of standard quantity.

TITLE : MLVS2220PDG Series Engineering Specification

DOCUMENT NO. ENS000135100

SPEC REV.:A0 Page 8 of 8