SMT Power Inductors

High Current Composite Inductor - PA2248XXXNLT and PM2248.XXXNLT





- 🕐 Height: 13.0mm Max
- *P* **Footprint:** 17.8mm x 16.8mm Max
- Current Rating: up to 31Arms
- 🕐 Inductance Range: 4.7uH to 33uH
- 🕐 High current, low DCR, and high efficiency
- 🕐 Rated Voltage between Terminals: 100V
- *P* Minimized acoustic noise and minimized leakage flux noise
- Available in Commercial (PA2248) and Automotive (PM2248) grades

Electrical Specifications @ 25°C, Operating Temperature Range per Below ^{4,5}									
Part Number		♡Inductance	Rated ³	DC Resistance		Saturation ²	K Factor		
Commerical	Automotive ⁶	100KHz, 0.1V	Current	TYP.	MAX.	Current (25°C)	for		
(-40°C to 125°C)	(-55°C to 155°C)	uH±20%	A	mΩ	$m\Omega$	Α	Core Loss		
PA2248.472NLT	PM2248.472NLT	4.7	31.0	3.0	3.3	44.0	10.9		
PA2248.562NLT	PM2248.562NLT	5.6	29.0	3.5	3.9	40.0	9.6		
PA2248.682NLT	PM2248.682NLT	6.8	27.0	3.8	4.2	37.0	8.6		
PA2248.822NLT	PM2248.822NLT	8.2	26.0	5.1	5.7	33.0	7.8		
PA2248.103NLT	PM2248.103NLT	10.0	25.0	6.3	7.0	30.0	7.2		
PA2248.153NLT	PM2248.153NLT	15.0	22.0	6.8	7.5	25.5	5.7		
PA2248.223NLT	PM2248.223NLT	22.0	17.0	12.6	13.86	22.0	4.7		
PA2248.333NLT	PM2248.333NLT	33.0	14.0	18.5	22.2	19.0	3.7		

Notes:

- 1. Actual temperature of the component during system operation (ambient plus temperature rise) must be within the standard operating range.
- 2. The saturation current is the current at which the initial inductance drops by approximately 30% at the stated ambient temperature. The maximum allowable drop at this stated current is 40% of the initial inductance. This current is determined by placing the component in the specified ambient environment and applying a short duration pulse current (to eliminate self-heating effect) to the component.
- 3. The rated current is the DC current required to raise the component temperature by approximately 40 °C. Take note that the components' performanc varies depending on the system condition. It is suggested that the component be tested at the system

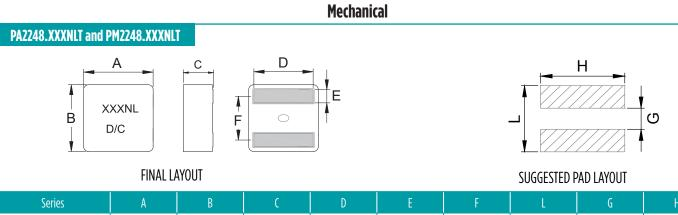
level, to verify the temperature rise of the component during system operation.

- 4. The part temperature (ambient+temp rise) should not exceed the upper operating temperature range under worst case operating conditions. Circuit design, PCB trace size and thickness, airflow and other cooling provisions all affect the part temperature. Part temperature should be verified in the end application.
- The PMxxxx.XXXNLT part numbers are AEC-Q200 and IATF16949 certified. The inductance and mechanical dimensions are 100% tested in production but do not necessarily meet a product capability index (Cpk) >1.33 and therefore may not strictly conform to PPAP.
- 6. Special Characteristics \bigcirc

SMT Power Inductors

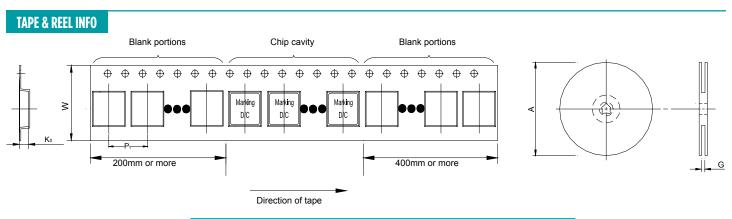
High Current Composite Inductor - PA2248XXXNLT and PM2248.XXXNLT





Series	A	Ď	C	U	E	F	L	U	П
PA2248/PM2248 .472/.562/.682/.822NLT	16.5±0.3	15.5±0.3	12.7±0.3	13.2±0.5	3.2±0.2	10.4±0.3	15.0 (REF)	6.0(REF)	15.0(REF)
PA2248/PM2248 .103/.153/.223/.333NLT	17.5±0.3	16.5±0.3							

All Dimensions in mm.



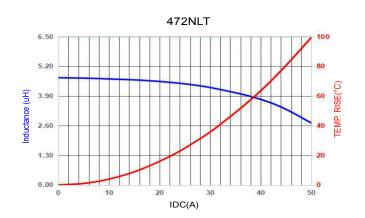
SURFACE MOUNTING TYPE, REEL/TAPE LIST								
	REEL SIZ	E (mm)	TAPE SIZE (mm)			QTY		
	А	G	P ₁	W	K _o	PCS/REEL		
PA2248/PM2248	Ø330	32.4	24	32	13.6	100		

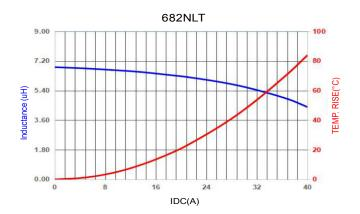
SMT Power Inductors

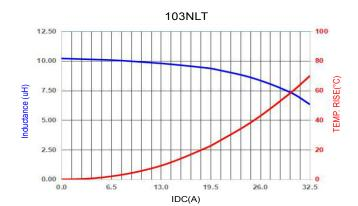
High Current Composite Inductor - PA2248XXXNLT and PM2248.XXXNLT

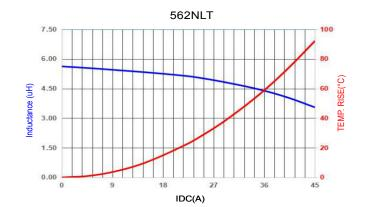


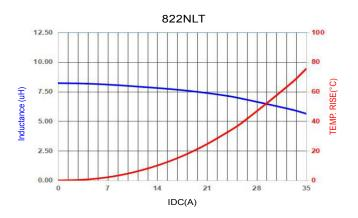
Typical Performance Curves

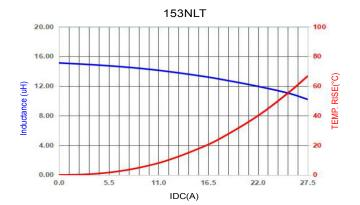




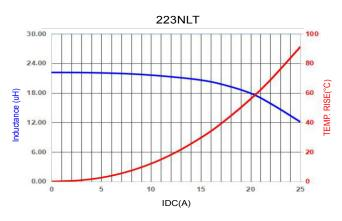


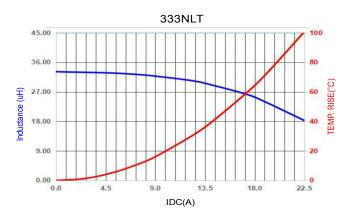




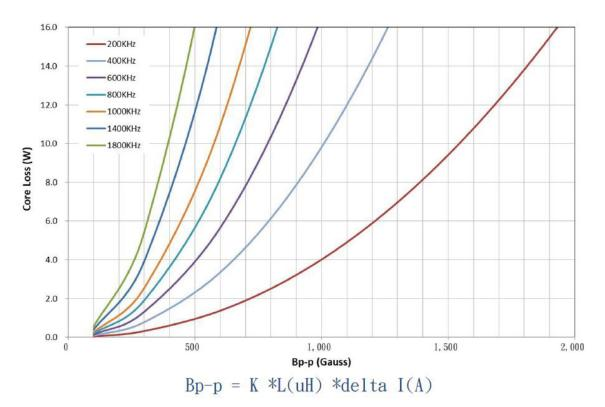


P865. B (05/21)





CORE LOSS vs FLUX DENSITY



For More Information:

4

Americas - prodinfo_power@pulseelectronics.com | Europe - power-apps-europe@pulseelectronics.com | Asia - power-apps-asia@pulseelectronics.com

Performance warranty of products offered on this data sheet is limited to the parameters specified. Data is subject to change without notice. Other brand and product names mentioned herein may be trademarks or registered trademarks of their respective owners. © Copyright, 2021. Pulse Electronics, Inc. All rights reserved.

> se a YAGEO company

PulseElectronics.com

P865.C (05/21)