High Current Molded Power Inductor - PA5404 & PM5404 Series





Pulse

e Height: 5.0mm Max

Footprint: 7.6mm x 6.9mm Max

- @ Current Rating: up to 32A
- Inductance Range: 0.1 to 68uH
- Ø High current, low DCR, and high efficiency
- Shielded construction and compact design
- Ø Minimized acoustic noise and minimized leakage flux noise
- @ 200 Vdc Isolation Between Terminal and Core

Electrical Specifications @ 25°C – Operating Temperature –55°C to +125°C								
Commercial ^{6,7}	Automotive ^{6,7}	➢ Inductance ⁵ 100KHz, 1.0V uH±20%	Rated ³ Current	DC Resistance		Saturation ² Current	SRF	
			TYP. A	TYP.	MAX.	TYP.	Typ MHz	
				mΩ	mΩ	A		
PA5404.101NLT	PM5404.101NLT	0.10*	32	0.65	0.78	65	350	
PA5404.111NLT	PM5404.111NLT	0.11*	32	0.65	0.78	65	350	
PA5404.151NLT	PM5404.151NLT	0.15*	30	1.3	1.7	50	210	
PA5404.221NLT	PM5404.221NLT	0.22	25	1.6	1.9	35	150	
PA5404.331NLT	PM5404.331NLT	0.33	25	2.5	3	32	100	
PA5404.401NLT	PM5404.401NLT	0.4	23	3.1	3.7	31	100	
PA5404.471NLT	PM5404.471NLT	0.47	22	3.5	3.9	30	95	
PA5404.561NLT	PM5404.561NLT	0.56	20	3.6	4.2	27	80	
PA5404.601NLT	PM5404.601NLT	0.6	19	3.8	4.3	25	80	
PA5404.681NLT	PM5404.681NLT	0.68	18	4	4.5	24	75	
PA5404.821NLT	PM5404.821NLT	0.82	16.5	4.6	4.9	22	70	
PA5404.102NLT	PM5404.102NLT	1.0	15	6.1	6.5	20	50	
PA5404.122NLT	PM5404.122NLT	1.2	14	6.7	7.5	18	45	
PA5404.152NLT	PM5404.152NLT	1.5	12	8.6	9	16.5	43	
PA5404.182NLT	PM5404.182NLT	1.8	12	9.5	11	15	38	
PA5404.222NLT	PM5404.222NLT	2.2	10	11.2	12	14	30	
PA5404.332NLT	PM5404.332NLT	3.3	8	19	20.9	12	26	
PA5404.472NLT	PM5404.472NLT	4.7	6.5	28	30.8	10	22	
PA5404.492NLT	PM5404.492NLT	4.9	6.3	32	38	9.5	21	
PA5404.562NLT	PM5404.562NLT	5.6	6	43.5	49	9	20	
PA5404.682NLT	PM5404.682NLT	6.8	5.5	46	51.5	8.5	18	

1

High Current Molded Power Inductor - PA5404 & PM5404 Series

🕐 Pulse a YAGEO company

Electrical Specifications @ 25°C – Operating Temperature –55°C to +125°C										
TYP.	TYP.	MAX.	TYP.	TYP.						
uH±20%	A	mΩ	$\mathbf{m}\Omega$	A	MHz					
PA5404.822NLT	PM5404.822NLT	8.2	5	56	63	8	16			
PA5404.103NLT	PM5404.103NLT	10.0	3.8	60	69	7.5	15			
PA5404.123NLT	PA5404.123NLT	12	3.5	68	80	6.7	13			
PA5404.153NLT	PM5404.153NLT	15	3.5	81	92	6	12			
PA5404.223NLT	PM5404.223NLT	22	2.5	140	170	5.5	9			
PA5404.333NLT	PM5404.333NLT	33	2	173	200	3.5	8			
PA5404.423NLT	PM5404.423NLT	42	2	212	245	2.8	8			
PA5404.473NLT	PM5404.473NLT	47	1.9	290	330	2.7	8			
PA5404.563NLT	PM5404.563NLT	56	1.6	342	396	2.1	7			
PA5404.683NLT	PM5404.683NLT	68	1.2	386	445	2	6			

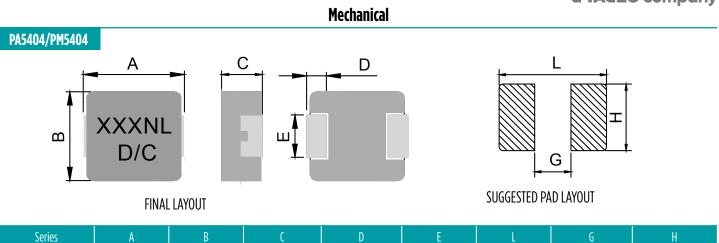
Notes:

- 1. Actual temperature of the component during system operation (ambient plus temperature rise) must be within the standard operating range.
- The saturation current is the current at which the initial inductance drops 2. approximately 30% at the stated ambient temperature. This current is determined by placing the compnent in the specified ambient environment and applying a short duration pulse current (to eliminate self-heating effect) to the component.
- The rated current is the DC current required to raise the component temperature by 3. approximately 40 °C. Take note that the components' performance varies depending on the system condition. It is suggested that the component be tested at the system level, to verify the temperature rise of the component during system operation.
- The part temperature (ambient+temp rise) should not exceed 125°C under worst 4. case operating conditions. Circuit design, PCB trace size and thickness, airflow and other cooling provisions all affect the part temperature. Part temperature should be verified in the end application.

- Please note that the inductance tolerance of all parts are ±20%, except those 5. indicated by an * which are +/-30%.
- Parts shown in bold are standard catalog parts and are available through sample 6. stock and distribution. Parts in lighter font are available but are not necessarily held in sample stock or distribution and lead times may be longer. Please contact Pulse for availablity.
- 7. The PM prefix parts are AEC-Q200 qualified and has full automotive IATF16949 certification. The mechanical dimensions are 100% tested in production but do not necessarily meet a product capability index (Cpk) 1.33 and therefore may not strictly conform to PPAP.
- 8. Special characteristics \bigcirc

High Current Molded Power Inductor - PA5404 & PM5404 Series

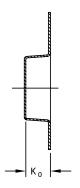


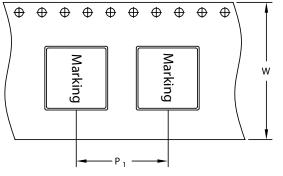


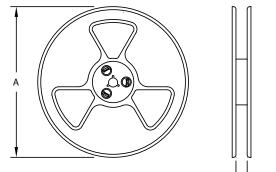
Series	А	В	C	D	E	L	G	Н
PA5404/PM5404	7.3+/-0.3	6.6+/-0.3	4.8+/-0.2	1.8+/-0.2	3.0+/-0.3	8.4	2.5	3.5

All Dimensions in mm.

TAPE & REEL INFO

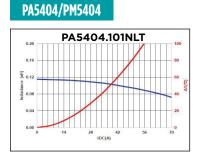


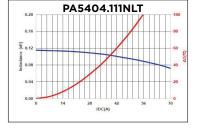


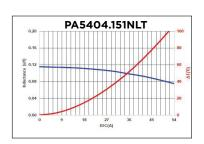


SURFACE MOUNTING TYPE, REEL/TAPE LIST								
	REEL SIZE (mm)			TAPE SIZE (mm)				
	A	G	P ₁	W	K ₀	PCS/REEL		
PA5404/PM5404	Ø330	16.4	12	16	5.3	800		

Typical Performance Curves







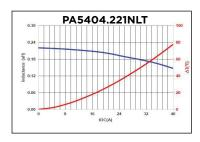


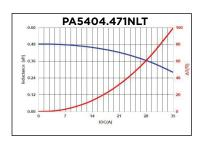
PulseElectronics.com

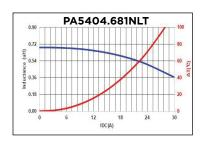
P877. C (11/21)

High Current Molded Power Inductor - PA5404 & PM5404 Series

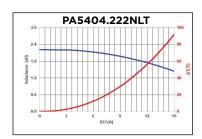




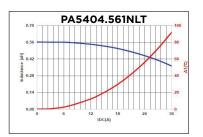


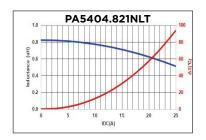


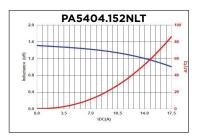


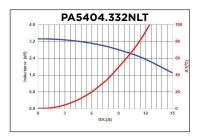


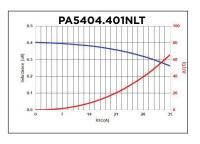


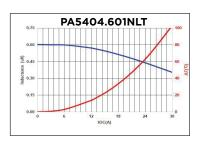


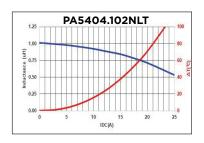


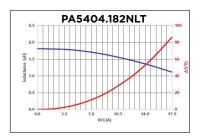


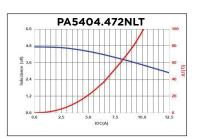


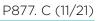




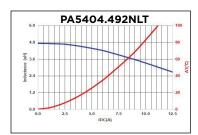




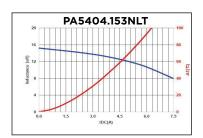


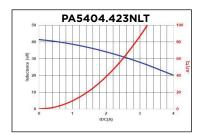


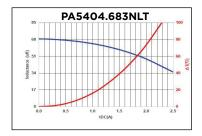
Shielded Drum Core - PA4331.XXXNLT Series

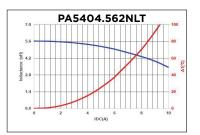


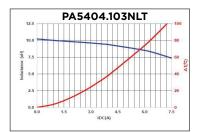


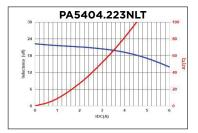


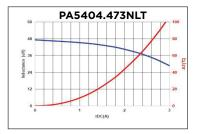


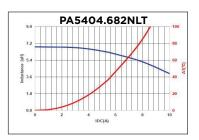


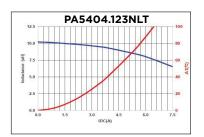


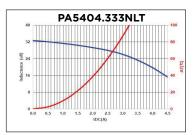


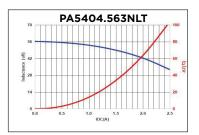












For More Information:

Americas - prodinfo_power_americas@pulseelectronics.com | Europe - prodinfo_power_emea@pulseelectronics.com | Asia - prodinfo_power_asia@pulseelectronics.com

Performance warranty of products offered on this data sheet is limited to the parameters specified. Data is subject to change without notice. Other brand and product names mentioned herein may be trademarks or registered trademarks of their respective owners. © Copyright, 2020. Pulse Electronics, Inc. All rights reserved.



PulseElectronics.com

P877. C (11/21)

5