

Thin-Film Balun

For 729-821MHz (50-100 $\Omega$ )

TFS Series 0.65x0.5mm [EIA 0202] TYPE

P/N: TFSZ06050775-3338A1X

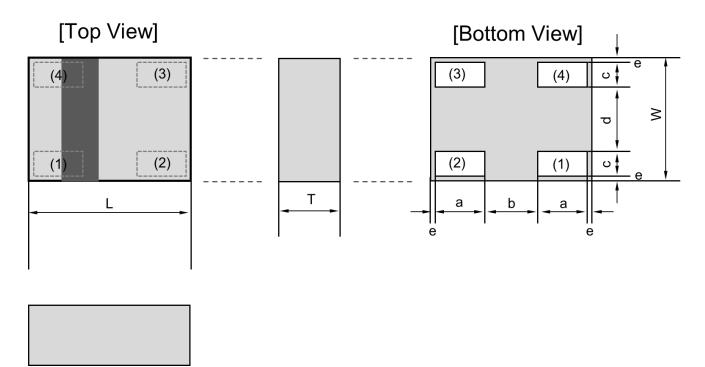
### [Features]

- •Small Size (0.65mm \* 0.5mm)
- Low Profile (0.25mm)



# TFSZ06050775-3338A1X

### SHAPES AND DIMENSIONS



#### Dimensions (mm)

L	W	Т	а	b	С	d	е
0.65	0.50	0.25	0.20	0.20	0.10	0.25	0.025
+/-0.04	+/-0.04	+/-0.05	+/-0.04	+/-0.04	+/-0.04	+/-0.04	+/-0.025

#### **Terminal functions**

(1)	GND
(2)	Unbalanced Port
(3)	Balanced Port
(4)	Balanced Port

# TEMPERATURE RANGE

<b>Operating temperature</b>	Storage temperature
–40 to +85 °C	–40 to +85 °C



# TFSZ06050775-3338A1X

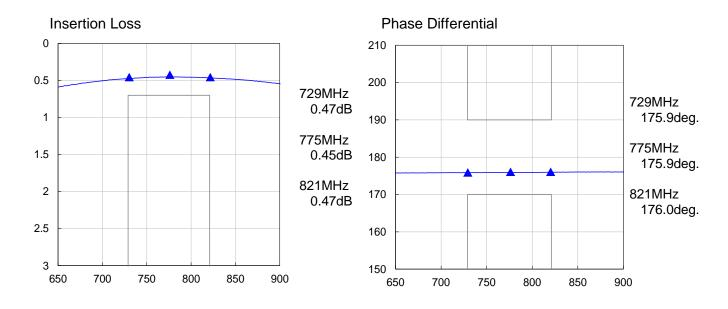
### ■ ELECTRICAL CHARACTERISTICS

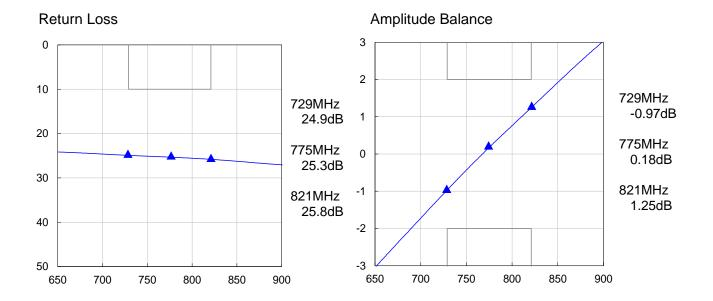
Parameter	Frequency (MHz)			TDK spec	
Unbalanced Impedance		-		50 ohm	
Balanced Impedance		-		100 ohm	
Unbalanced Port Return Loss	729	to	821	10 dB Min.	
Phase Differential at Balanced Port	729	to	821	180 ±10deg	
Amplitude Balance at Balanced Port	729	to	821	$0 \pm 2.0$ dB	
Insertion Loss Ta=+25°C	729	to	821	0.70 dB Max.	
Insertion Loss Ta=-40 / +85°C	729	to	821	0.75 dB Max.	



# TFSZ06050775-3338A1X

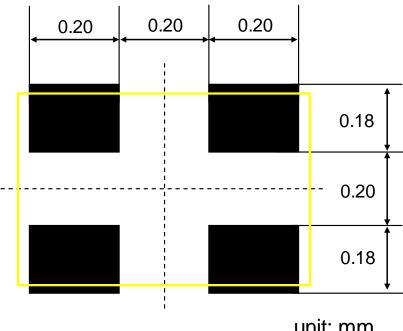
### FREQUENCY CHARACTERISTICS





### TFSZ06050775-3338A1X

### RECOMMENDED LAND PATTERN



unit: mm

Line width be designed to match 50 ohm characteristic impedance depending on PCB Material and thickness.

### I ENVIRONMENT INFORMATION

**RoHS Statement RoHS Compliance** 

Moisture Sensitivity Level (MSL): 1

# TFSZ06050775-3338A1X

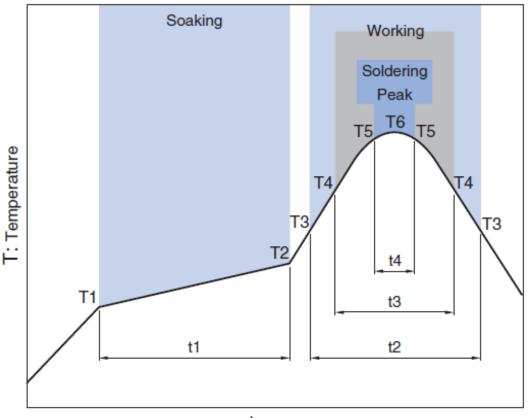
# RECOMMENDED REFLOW PROFILE

In this product, the recommended soldering condition is 'reflow'.

The recommended temperature profile is shown in below.

Lead Free Reflow Soldering (Sn-3Ag-0.5Cu)

Reflow Soldering: Maximum 2 times



t: Time

Soaking			Working			
Ter	np.	Time	Ter	np.		Time
T1	T2	t1	T3	T4	t2	t3
150°C	180°C	60 to 120sec	217°C	230°C	60 to 150sec	more than 45sec

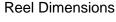
Sold	Peak		
Temp.	Time	Temp.	
T5	t4	T6	
247 to 253°C	within 10sec	260°C Max.	

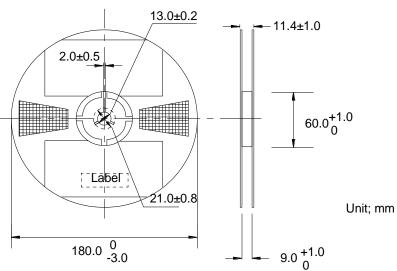
**公TDK** 

Dec 2022 Ver.1.0 TDK Corporation

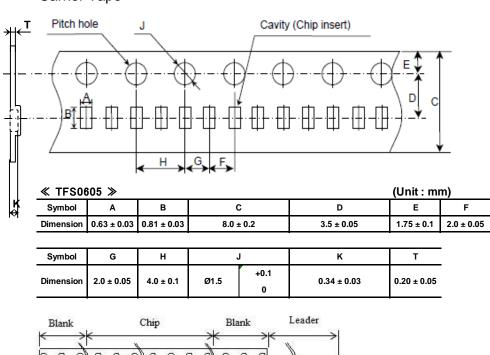
# TFSZ06050775-3338A1X

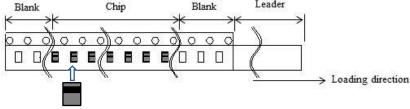
### PACKAGING STYLE





#### Carrier Tape









### REMINDERS FOR USING THESE PRODUCTS

Before using these products, be sure to request the delivery specifications.

#### SAFETY REMINDERS

Please pay sufficient attention to the warnings for safe designing when using these products.

#### **⚠** REMINDERS

The products listed on this catalog are intended for use in general electronic equipment (AV equipment, telecommunications equipment, home appliances, amusement equipment, computer equipment, personal equipment, office equipment, measurement equipment, industrial robots) under a normal operation and use condition.

The products are not designed or warranted to meet the requirements of the applications listed below, whose performance and/or quality require a more stringent level of safety or reliability, or whose failure, malfunction or trouble could cause serious damage to society, person or property.

Please understand that we are not responsible for any damage or liability caused by use of the products in any of the applications below or for any other use exceeding the range or conditions set forth in this catalog.

- (1) Aerospace/Aviation equipment
- (2) Transportation equipment (cars, electric trains, ships, etc.)
- (3) Medical equipment
- (4) Power-generation control equipment
- (5) Atomic energy-related equipment
- (6) Seabed equipment
- (7) Transportation control equipment

- (8) Public information-processing equipment
- (9) Military equipment
- (10) Electric heating apparatus, burning equipment
- (11) Disaster prevention/crime prevention equipment
- (12) Safety equipment
- (13) Other applications that are not considered general-purpose applications

When using this product in general-purpose applications, you are kindly requested to take into consideration securing protection circuit/ equipment or providing backup circuits, etc., to ensure higher safety.

<sup>•</sup> All specifications are subject to change without notice.

<sup>•</sup> Before using these products, be sure to request the delivery specifications.