

JIANGSU CHANGJING ELECTRONICS TECHNOLOGY CO., LTD.

AD-ESDBT4V5D3 Plastic-Encapsulated Diode

AD-ESDBT4V5D3 Bi-direction Transient Voltage Suppressor

DESCRIPTION

To protect voltage sensitive electronic components from ESD and other transients. Excellent clamping capability, low leakage, fast response time provide best in class protection on designs which are exposed to ESD.

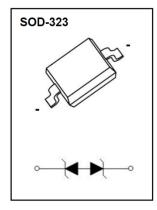
The combination of small size, low capacitance and high level of ESD protection makes the product a flexible solution for applications such as Digital cameras, cellular phones, and MP3 Players. It is designed to replace multiplayer varistors (MLV) in consumer equipments applications such as mobile phone, notebook, PAD, STB, LCD TV etc. .

FEATURES

- Bi-directional ESD protection of one line
- Reverse stand-off voltage: 4.5V
- Low reverse clamping voltage
- Low leakage current
- Excellent package: 1.7mm X 1.3mm X 1.0mm
- Peak pulse power: 3300W (IEC61000-4-5 8/20µs)
- Fast response time
- JESD22-A114-B ESD rating of class 3B per human body model
- IEC 61000-4-2 level 4 ESD protection
- Surge protection according to IEC61000-4-5 8/20µs waveform: IPPM 140A
- AEC-Q101 qualified

APPLICATIONS

- Computers and peripherals
- Power lines
- Audio and video equipment
- Cellular handsets and accessories
- Tablets
- Portable electronics
- Other electronics equipment communication systems



MARKING

$$\overline{\overline{D}}4$$
 $\overline{\overline{D}}4$ Device code

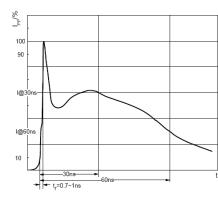
MAXIMUM RATINGS ($T_j = 25^{\circ}$ C unless otherwise specified)

Parameter	Symbol	Value	Unit	
IEC 61000-4-2 ESD voltage	Air model		±30	
lec 61000-4-2 ESD voltage	Contact model	V _{ESD} 1)	±30	kV
JESD22-A114-B ESD voltage per hum	an body model		±20	KV
ESD voltage per machine model		±0.4		
Peak pulse power	P _{PP} ²⁾	3300	W	
Peak pulse current	_{PP} ²⁾	140	Α	
Maximum lead solder temperature (10	ximum lead solder temperature (10 second duration)		260	°C
Operation junction and storage temper	T _j , T _{stg}	-55 ~ 150	°C	

ESD STANDARD COMPLIANCE

IEC61000-4-2 standard

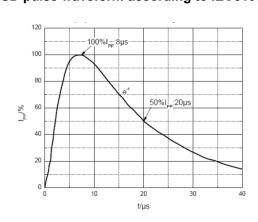
Cor	ntact discharge	A	ir discharge
Level	Test voltage (kV)	Level	Test voltage (kV)
1	2	1	2
2	4	2	4
3	6	3	8
4	8	4	15



ESD pulse waveform according to IEC61000-4-2

JESD22-A114-B standard

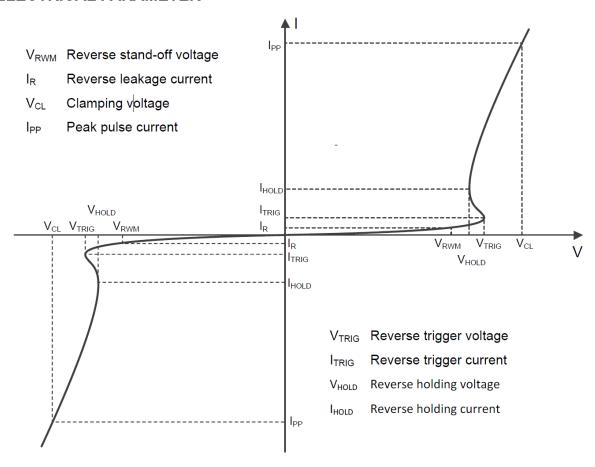
ESD class	Human body discharge (V)
0	0 ~ 249
1A	250 ~ 499
1B	500 ~ 999
1C	1000 ~ 1999
2	2000 ~ 3999
3A	4000 ~ 7999
3B	8000 ~ 15999



8/20µs pulse waveform according to IEC 61000-4-5

AD-ESDBT4V5D3 www.jscj-elec.com

ELECTRICAL PARAMETER

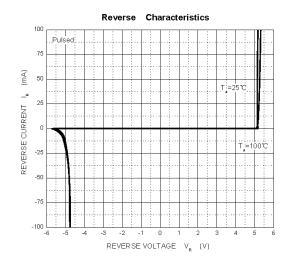


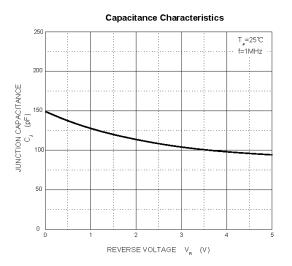
ELECTRICAL CHARACTERISTICS (Tj = 25°C unless otherwise specified)

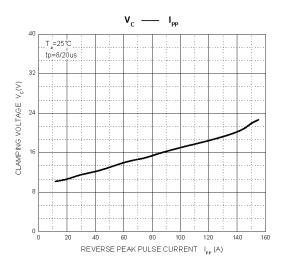
Parameter	Symbol	Test condition	Min	Тур	Max	Unit
Reverse standoff voltage	V _{RWM} ³⁾	-	-	-	4.5	V
Reverse leakage current	I _R	V _{RWM} = 4.5V	-	-	1	μΑ
Reverse trigger voltage	V _{TRIG}	I _T = 1mA	5	-	-	V
Reverse holding voltage	V _{HOLD}	I _T = 100mA	4.6	-	-	V
Clamping voltage	V _C ²⁾	I _{PP} = 100A	-	-	27.5	V
Junction capacitance	CJ	V _R = 0V, f = 1MHz	-	-	150	pF

^{1).}Device stressed with ten non-repetitive ESD pulses.
2).Non-repetitive current pulse 8/20µs exponential decay waveform according to IEC61000-4-5.
3) Other voltages available upon request.

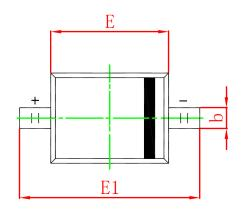
TYPICAL CHARACTERISTICS

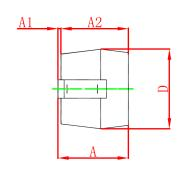


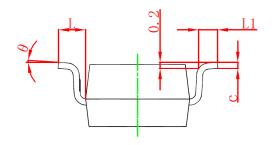




SOD-323 PACKAGE OUTLINE DIMENSIONS

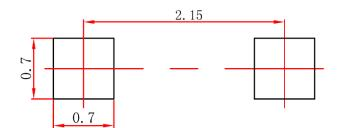






Cumbal	Dimensions	In Millimeters	Dimension	s In Inches
Symbol	Min	Max	Min	Max
Α		1.100		0.043
A1	0.000	0.100	0.000	0.004
A2	0.800	1.000	0.031	0.039
b	0.250	0.350	0.010	0.014
С	0.080	0.150	0.003	0.006
D	1.200	1.400	0.047	0.055
E	1.600	1.800	0.063	0.071
E1	2.500	2.750	0.098	0.108
L	0.475	0.475 REF		REF
L1	0.250	0.400	0.010	0.016
θ	0°	8°	0°	8°

SOD-323 SUGGESTED PAD LAYOUT

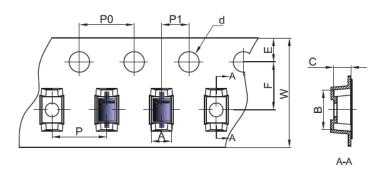


Note:

- 1. Controlling dimension in millimeters.
- 2. General tolerance: ±0.05mm.
- 3. The pad layout is for reference purpose only.

SOD-323 TAPE AND REEL

SOD-323 Embossed Carrier Tape

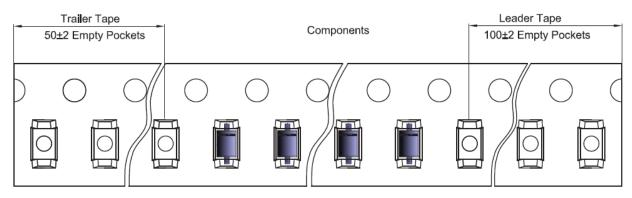


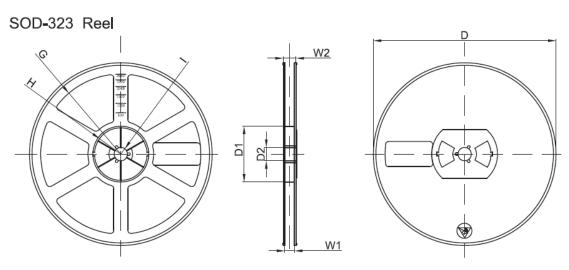
Packaging Description:

SOD-323 parts are shipped in tape. The carrier tape is made from a dissipative (carbon filled) polycarbonate resin. The cover tape is a multilayer film (Heat Activated Adhesive in nature) primarily composed of polyester film, adhesive layer, sealant, and anti-static sprayed agent. These reeled parts in standard option are shipped with 3,000 units per 7" or 17.8cm diameter reel. The reels are clear in color and is made of polystyrene plastic (anti-static coated).

Dimensions are in millimeter										
Pkg type	Α	В	С	d	E	F	P0	Р	P1	W
SOD-323	1.48	3,3	1.25	Ø1.50	1.75	3.50	4.00	4.00	2.00	8.00

SOD-323 Tape Leader and Trailer





Dimensions are in millimeter								
Reel Option	D	D1	D2	G	Н	I	W1	W2
7"Dia	Ø178.00	54.40	13.00	R78.00	R25.60	R6.50	9.50	12.30

	REEL	Reel Size	Box	Box Size(mm)	Carton	Carton Size(mm)	G.W.(kg)
ı	3000 pcs	7 inch	45,000 pcs	203×203×195	180,000 pcs	438×438×220	

PUBLISHED BY

JIANGSU CHANGJING ELECTRONICS TECHNOLOGY CO., LTD.

13th Floor, C Block, Tengfei Building, Yan Chuang Yuan, Nanjing Jiangbei New Area, China

LEGAL DISCLAIMER

The information given in this document shall in no event be regarded as a guarantee of conditions or characteristics. With respect to any examples, hints or typical values stated herein and/or any information regarding the application of the device, JSCJ hereby disclaims any and all warranties and liabilities of any kind, including without limitation, warranties of non-infringement of intellectual property rights of any third party.

In addition, any information given in this document is subject to customer's compliance with its obligations stated in this document and any applicable legal requirements, norms and standards concerning customer's products and any use of the product of JSCJ in customer's applications.

The data contained in this document is exclusively intended for technically trained staff. It is the responsibility of customer's technical departments to evaluate the suitability of the product for the intended application and the completeness of the product information given in this document with respect to such application.

INFORMATION

For further information on technology, delivery terms and conditions as well as prices, please contact your nearest JSCJ office (www.jscj-elec.com).

WARNINGS

Due to technical requirements, products may contain dangerous substances. For information on the types in question, please contact your nearest JSCJ office.

Except as otherwise explicitly approved by JSCJ in a written document signed by authorized representatives of JSCJ, JSCJ's products may not be used in any applications where a failure of the product or any consequences of the use thereof can reasonably be expected to result in personal injury.