

Description

The RUE002N02 uses advanced trench technology to provide excellent $R_{DS(ON)}$, low gate charge and operation with gate voltages as low as 2.5V. This device is suitable for use as a Battery protection or in other Switching application.

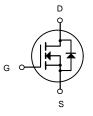


SOT-523

General Features

 $V_{DS} = 20V I_{D} = 0.8A$

 $R_{DS(ON)}$ < 250 m Ω @ V_{GS} =4.5V $R_{DS(ON)}$ < 360 m Ω @ V_{GS} =2.5V



Application

Battery protection

Load switch

Uninterruptible power supply

N-Channel MOSFET

Package Marking and Ordering Information

Product ID	Pack	Brand	Qty(PCS)
RUE002N02	SOT-523	HXY MOSFET	3000

Absolute Maximum Ratings (T_A=25 ℃ unless otherwise noted)

Symbol	Parameter	Limit	Unit	
V _{DS}	Drain-Source Voltage	20	V	
V _G s	Gate-Source Voltage	±8	V	
I _D	Drain Current-Continuous	0.8	A	
P _D	Maximum Power Dissipation	0.15	W	
ТЈ,Тѕтс	Operating Junction and Storage Temperature Range	-55 To 150	°C	
Reja	Thermal Resistance,Junction-to-Ambient (Note 2)	850	°C/W	



Electrical Characteristics (T_J=25 °C, unless otherwise noted)

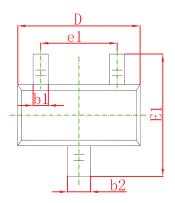
Parameter	Symbol	Test conditions	Min	Тур	Max	Unit
STATIC CHARACTERISTICE						
Drain-source breakdown voltage	V _{(BR)DSS}	V _{GS} = 0V, I _D =250µA	20			V
Zero gate voltage drain current	I _{DSS}	V _{DS} =20V,V _{GS} = 0V			1	μΑ
Gate-body leakage current	I _{GSS}	V _{GS} =±8V, V _{DS} = 0V			±10	μA
Gate threshold voltage (note2)	V _{GS(th)}	V _{DS} =V _{GS} , I _D =250μA	0.5	0.7	1.0	V
Desir sames as a 11	R _{DS(on)}	V _{GS} =4.5V, I _D =0.5A		0.18	0.25	Ω
Drain-source on-resistance (note2)		V _{GS} =2.5V, I _D =0.5A		0.27	0.36	Ω
Maximum Continuous Drain to Source Diode Forward Current	Is				0.8	А
Maximum Pulsed Drain to Source Diode Forward Current	I _{SM}				1.2	А
Diode forward voltage	V _{SD}	I _S =0.5A, V _{GS} =0V			1.2	V
DYNAMIC CHARACTERISTICS (note4)						
Input capacitance	C _{iss}			50		pF
Output capacitance	Coss	V _{DS} =16V,V _{GS} =0V, f =1MHz		7		pF
Reverse transfer capacitance	Crss	1 1141112		4.5		pF
SWITCHING CHARACTERISTICS (no	te4)					
Turn-on delay time (note3)	t _{d(on)}			2		nS
Turn-on rise time (note3)	t _r	\\ _45\\\ _40\\ B _400		32		nS
Turn-off delay time (note3)	t _{d(off)}	V_{GS} =4.5V, V_{DS} =10V, R_L =10 Ω		47		nS
Turn-off fall time (note3)	t _f			22		nS

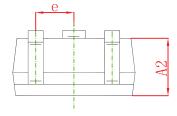
Notes:

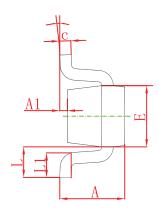
- 1. Surface mounted on FR4 board using the minimum recommended pad size.
- 2. Pulse Test : Pulse Width=300µs, Duty Cycle=2%.
- 3. Switching characteristics are independent of operating junction temperatures.
- 4. Guaranteed by design, not subject to producting.



SOT-523 Package Information

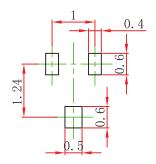






Symbol	Dimensions In Millimeters		Dimensions In Inches		
	Min.	Max.	Min.	Max.	
Α	0.700	0.900	0.028	0.035	
A1	0.000	0.100	0.000	0.004	
A2	0.700	0.800	0.028	0.031	
b1	0.150	0.250	0.006	0.010	
b2	0.250	0.350	0.010	0.014	
С	0.100	0.200	0.004	0.008	
D	1.500	1.700	0.059	0.067	
E	0.700	0.900	0.028	0.035	
E1	1.450	1.750	0.057	0.069	
е	0.500 TYP.		0.020 TYP.		
e1	0.900	1.100	0.035	0.043	
L	0.400 REF.		0.016 REF.		
L1	0.260	0.460	0.010	0.018	
θ	0°	8°	0°	8°	

SOT-523 Suggested Pad Layout



Note:

- 1. Controlling dimension: in millimeters.
- 2.General tolerance:±0.05mm.
- 3. The pad layout is for reference purposes only.

Attention

- Any and all HUA XUAN YANG ELECTRONICS products described or contained herein do not have specifications that can handle applications that require extremely high levels of reliability, such as life-support systems, aircraft's control systems, or other applications whose failure can be reasonably expected to result in serious physical and/or material damage. Consult with your HUA XUAN YANG ELECTRONICS representative nearest you before using any HUA XUAN YANG ELECTRONICS products described or contained herein in such applications.
- HUA XUAN YANG ELECTRONICS assumes no responsibility for equipment failures that result from using products at values that exceed, even momentarily, rated values (such as maximum ratings, operating condition ranges, or other parameters) listed in products specifications of any and all HUA XUAN YANG ELECTRONICS products described or contained herein.
- Specifications of any and all HUA XUAN YANG ELECTRONICS products described or contained herein stipulate the performance, characteristics, and functions of the described products in the independent state, and are not guarantees of the performance, characteristics, and functions of the described products as mounted in the customer's products or equipment. To verify symptoms and states that cannot be evaluated in an independent device, the customer should always evaluate and test devices mounted in the customer's products or equipment.
- HUA XUAN YANG ELECTRONICS CO.,LTD. strives to supply high-quality high-reliability products. However, any and all semiconductor products fail with some probability. It is possible that these probabilistic failures could give rise to accidents or events that could endanger human lives, that could give rise to smoke or fire, or that could cause damage to other property. When designing equipment, adopt safety measures so that these kinds of accidents or events cannot occur. Such measures include but are not limited to protective circuits and error prevention circuits for safe design, redundant design, and structural design.
- In the event that any or all HUA XUAN YANG ELECTRONICS products(including technical data, services) described or contained herein are controlled under any of applicable local export control laws and regulations, such products must not be exported without obtaining the export license from the authorities concerned in accordance with the above law.
- No part of this publication may be reproduced or transmitted in any form or by any means, electronic or mechanical, including photocopying and recording, or any information storage or retrieval system, or otherwise, without the prior written permission of HUA XUAN YANG ELECTRONICS CO.,LTD.
- Information (including circuit diagrams and circuit parameters) herein is for example only; it is not guaranteed for volume production.

 HUA XUAN YANG ELECTRONICS believes information herein is accurate and reliable, but no guarantees are made or implied regarding its use or any infringements of intellectual property rights or other rights of third parties.
- Any and all information described or contained herein are subject to change without notice due to product/technology improvement, etc. When designing equipment, refer to the "Delivery Specification" for the HUA XUAN YANG ELECTRONICS product that you intend to use.