

Description

The BSS138BK uses advanced trench technology to provide excellent $R_{DS(ON)}$, low gate charge and operation with gate voltages as low as 4.5V. This device is suitable for use as a Battery protection or in other Switching application.

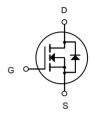
D G

SOT-23

General Features

 $V_{DS} = 50V I_{D} = 0.22A$

 $R_{DS(ON)} < 2.0\Omega@V_{GS}=10V$



N-Channel MOSFET

Application

Battery protection

Load switch

Uninterruptible power supply

Package Marking and Ordering Information

Product ID	Pack	Brand	Qty(PCS)
BSS138BK	SOT-23	HXY MOSFET	3000

Absolute Maximum Ratings (T_C=25°Cunless otherwise noted)

Symbol	Parameter	Limit	Unit	
V _{DS}	Drain-Source Voltage	50	V	
V _G s	Gate-Source Voltage	±20	V	
		T _A =25℃	0.22	
l _D	Continuous Drain Current (TJ =150℃)	T _A =100 ℃	0.13	Α
Ірм	Drain Current-Pulsed (Note 1)		0.88	Α
P _D	Maximum Power Dissipation	0.35	W	
T _J ,T _{STG}	Operating Junction and Storage Temperature Range		-55 To 150	$^{\circ}\!\mathbb{C}$
Reja	Thermal Resistance,Junction-to-Ambient (Note 2)		357	°C/W

Electrical Characteristics (T_A=25℃unless otherwise noted)

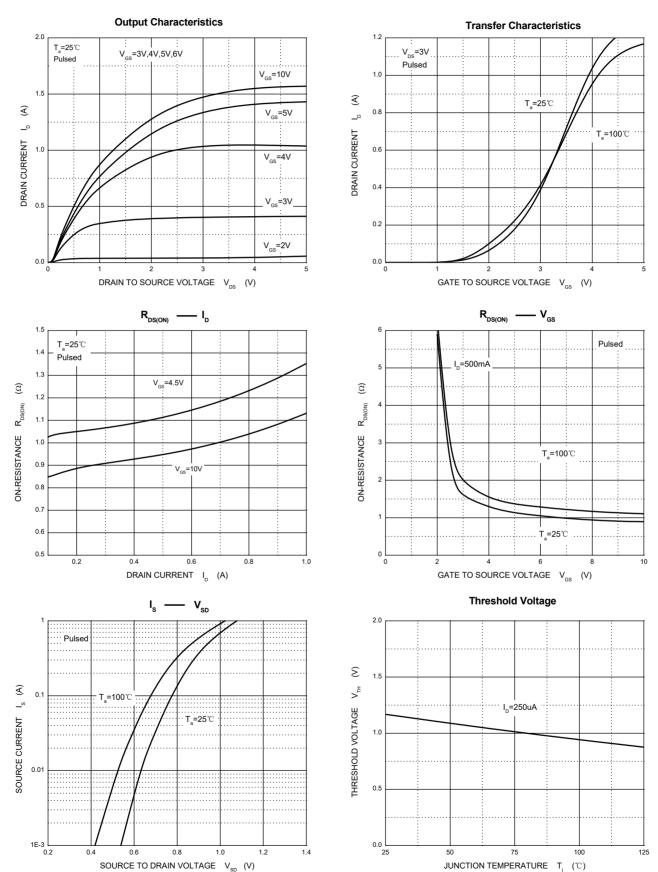
Parameter	Symbol	Test Condition	Min	Тур	Max	Units
Off characteristics			•	•	•	•
Drain-source breakdown voltage	V(BR)DSS	V _G S = 0V, I _D =250µA	50			V
Gate-body leakage	I _{GSS}	V _{DS} =0V, V _{GS} =±20V			±100	nA
Zero gate voltage drain current	I _{DSS}	V _{DS} =50V, V _{GS} =0V			0.5	μΑ
		V _{DS} =30V, V _{GS} =0V			100	nA
On characteristics						•
Gate-threshold voltage (note 1)	VGS(th)	V _{DS} =V _{GS} , I _D =1mA	0.8		1.5	V
Static drain-source on-resistance (note 1)	RDS(on)	Vgs =10V, Ip =0.22A		1.1	2.0	Ω
		Vgs =4.5V, ID =0.22A		1.5	3	
Forward transconductance (note 1)	g _{FS}	V _{DS} =10V, I _D =0.22A	0.12			S
Dynamic characteristics (note 2)						•
Input capacitance	C _{iss}			27		
Output capacitance	C _{oss}	V _{DS} =25V,V _{GS} =0V, f=1MHz		13		pF
Reverse transfer capacitance	C _{rss}			6		
Switching characteristics						•
Turn-on delay time (note 1,2)	td(on)				5	
Rise time (note 1,2)	tr	V _{DD} =30V, V _{DS} =10V,			18	ns
Turn-off delay time (note 1,2)	td(off)	I _D =0.29A,R _{GEN} =6Ω			36	
Fall time (note 1,2)	tf				14	
Drain-source body diode characteristics	•		•		•	•
Body diode forward voltage (note 1)	V_{SD}	I _S =0.44A, V _{GS} = 0V			1.4	V

Notes:

- 1. Pulse Test ; Pulse Width ≤300µs, Duty Cycle ≤2%.
- 2. These parameters have no way to verify.

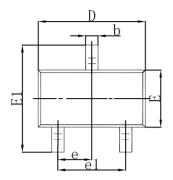


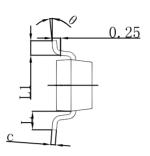
Typical Characteristics

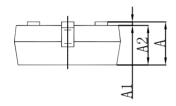




SOT-23 Package Outline Dimensions

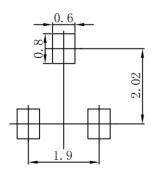






Symbol	Dimensions	In Millimeters	Dimensions In Inches		
	Min	Max	Min	Max	
Α	0.900	1.150	0.035	0.045	
A1	0.000	0.100	0.000	0.004	
A2	0.900	1.050	0.035	0.041	
b	0.300	0.500	0.012	0.020	
С	0.080	0.150	0.003	0.006	
D	2.800	3.000	0.110	0.118	
E	1.200	1.400	0.047	0.055	
E1	2.250	2.550	0.089	0.100	
е	0.95	0 TYP	0.037 TYP		
e1	1.800	2.000	0.071	0.079	
L	0.550 REF		0.022 REF		
L1	0.300	0.500	0.012	0.020	
θ	0°	8°	0°	8°	

SOT-23 Suggested Pad Layout



Note:

- 1.Controlling dimension:in millimeters.
- 2.General tolerance:± 0.05mm.
 3.The pad layout is for reference purposes only.



Attention

- Any and all HUA XUAN YANG ELECTRONICS products described or contained herein do not have specifications that can handle applications that require extremely high levels of reliability, such as life-support systems, aircraft's control systems, or other applications whose failure can be reasonably expected to result in serious physical and/or material damage. Consult with your HUA XUAN YANG ELECTRONICS representative nearest you before using any HUA XUAN YANG ELECTRONICS products described or contained herein in such applications.
- HUA XUAN YANG ELECTRONICS assumes no responsibility for equipment failures that result from using products at values that exceed, even momentarily, rated values (such as maximum ratings, operating condition ranges, or other parameters) listed in products specifications of any and all HUA XUAN YANG ELECTRONICS products described or contained herein.
- Specifications of any and all HUA XUAN YANG ELECTRONICS products described or contained herein stipulate the performance, characteristics, and functions of the described products in the independent state, and are not guarantees of the performance, characteristics, and functions of the described products as mounted in the customer's products or equipment. To verify symptoms and states that cannot be evaluated in an independent device, the customer should always evaluate and test devices mounted in the customer's products or equipment.
- HUA XUAN YANG ELECTRONICS CO.,LTD. strives to supply high-quality high-reliability products. However, any and all semiconductor products fail with some probability. It is possible that these probabilistic failures could give rise to accidents or events that could endanger human lives, that could give rise to smoke or fire, or that could cause damage to other property. When designing equipment, adopt safety measures so that these kinds of accidents or events cannot occur. Such measures include but are not limited to protective circuits and error prevention circuits for safe design, redundant design, and structural design.
- In the event that any or all HUA XUAN YANG ELECTRONICS products(including technical data, services) described or contained herein are controlled under any of applicable local export control laws and regulations, such products must not be exported without obtaining the export license from the authorities concerned in accordance with the above law.
- No part of this publication may be reproduced or transmitted in any form or by any means, electronic or mechanical, including photocopying and recording, or any information storage or retrieval system, or otherwise, without the prior written permission of HUA XUAN YANG ELECTRONICS CO.,LTD.
- Information (including circuit diagrams and circuit parameters) herein is for example only; it is not guaranteed for volume production.

 HUA XUAN YANG ELECTRONICS believes information herein is accurate and reliable, but no guarantees are made or implied regarding its use or any infringements of intellectual property rights or other rights of third parties.
- Any and all information described or contained herein are subject to change without notice due to product/technology improvement, etc. When designing equipment, refer to the "Delivery Specification" for the HUA XUAN YANG ELECTRONICS product that you intend to use.