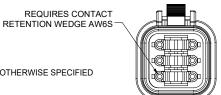
| 46.1 |  |
|------|--|
|      |  |
|      |  |

|     |     | REVISIONS                         |         |     |      |
|-----|-----|-----------------------------------|---------|-----|------|
| REV | ECO | DESCRIPTION                       | DATE    | BY  | APPR |
| A1  | -   | RELEASE                           | 5JUL17  | JAH | -    |
| A2  | -   | ADDED REDUCED DIAMETER SEAL P/N'S | 28JAN18 | JAH |      |
| A3  | -   | REVISED TITLE                     | 14JUN19 | JAH |      |



NOTES: UNLESS OTHERWISE SPECIFIED

1. MATERIAL:

HOUSING: PA66 GF15 SEAL: SILICONE RUBBER

- 2. MODIFICATIONS: FOR OVER MOLDING
- 3. SPECIFICATIONS:
  - 3.1 CURRENT RATING: 13 AMPS
  - 3.2 OPERATING TEMPERATURE: -55°C TO +125°C
  - 3.3 DIELECTRIC WITHSTANDING VOLTAGE: LESS THAN 2 MILLIAMPS CURRENT LEAKAGE @ 1500 VOLTS AC.
  - 3.4 INSULATION RESISTANCE: 1000 MEGOHMS MIN @ 25°C.
  - 3.5 MOISTURE RESISTANCE: IP67 ( MATED CONDITION )
  - 3.6 MATING CYCLE DURABILITY: 100 CYCLES
  - 3.7 RoHS COMPLIANT
- 4. MATING PART: AT04-6P\* RECEPTACLE (\* = MODIFICATIONS AND COLORS)
- 5. ALL DIMENSIONS ARE FOR REFERENCE USE ONLY.

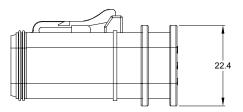


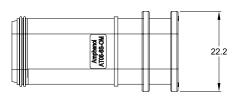
## STANDARD SEAL

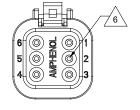
| CONTACT | MIN. INSUL           | MAX. INSUL           | TYPICAL    |
|---------|----------------------|----------------------|------------|
| SIZE    | O.D.                 | O.D.                 | WIRE RANGE |
| 16      | 2.24 mm<br>(.088 in) | 3.68 mm<br>(.145 in) |            |

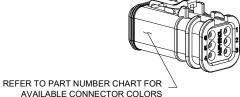
## REDUCED DIAMETER SEAL

| CONTACT | MIN. INSUL           | MAX. INSUL           | TYPICAL     |
|---------|----------------------|----------------------|-------------|
| SIZE    | O.D.                 | O.D.                 | WIRE RANGE  |
| 16      | 1.35 mm<br>(.053 in) | 3.05 mm<br>(.120 in) | 14 - 20 AWG |









|  |             |                       | 000     |      |               |
|--|-------------|-----------------------|---------|------|---------------|
|  | SEE PART NU | SEE PART NUMBER CHART |         |      |               |
|  | PART N      | IUMBE                 | R       |      |               |
| QUANTITY   | MATER       |                       |         |      |               |
| UNLESS OTHER   | SIG         | NATURE                | s       | DATE |               |
| All dimensions are in metric(mm). Tolerances are as follows: |             | DRAWN:                | .I HEAD |      | 5.11.11.20.17 |

CUSTOMER:

THIS DRAWING IS SUPPLIED FOR INFORMATION ONLY. DESIGN FEATURES, SPECIFICATIONS AND PERFORMANCE DAT SHOWN HEREON ARE THE PROPERTY OF THE AMPHENOL CORPORATION. NO RIGHT OF REPRODUCTION ARE IMPLIED. ALL DIMENSIONS ARE SUBJECT TO NORMAL MANUFACTURING VARIATIONS.

MATERIAL SPECIFICATIONS

PROCESS SPECIFICATIONS:

NEXT ASSY:

| ΔT  | ATERIALS LIST |  |   |  |  |  |
|-----|---------------|--|---|--|--|--|
| RES | DATE          | Amphonol   |   |  |  |  |
| AD  | 5JUL2017      | Amphenol   |   |  |  |  |
|     |               | Sine Systems - www.amphenol-sine.com<br>44724 Morley Drive<br>Clinton Township, MI 48036 |   |  |  |  |
|     |               | STRUCTURE+, OVERMOLD-COMPATIBLE  | Ε |  |  |  |

STRUCTURE+, OVERMOLD-COMPATIBLE, PLUG, 6 SOCKET, AT

REV: A3 SH:

9

ITEM

DESCRIPTION

| B        | C-  | AT06-6S-0 | AT06-6S-OMXXX |   |    |   |
|----------|-----|-----------|---------------|---|----|---|
| SCALE: N | ONE |           | SHEET         | 1 | OF | 1 |

| PART NUMBER CHART |                 |                 |  |  |  |
|-------------------|-----------------|-----------------|--|--|--|
| COLOR             | P/N W/ STD SEAL | P/N W/ RD SEAL  |  |  |  |
| GREY              | AT06-6S-OMGRY   | AT06-6S-OMRDGRY |  |  |  |
| BLACK             | AT06-6S-OMBLK   | AT06-6S-OMRDBLK |  |  |  |
| BLUE              | AT06-6S-OMBLU   | AT06-6S-OMRDBLU |  |  |  |
| BROWN             | AT06-6S-OMBRN   | AT06-6S-OMRDBRN |  |  |  |
| GREEN             | AT06-6S-OMGRN   | AT06-6S-OMRDGRN |  |  |  |
| RED               | AT06-6S-OMRED   | AT06-6S-OMRDRED |  |  |  |
| WHITE             | AT06-6S-OMWHT   | AT06-6S-OMRDWHT |  |  |  |
| YELLOW            | AT06-6S-OMYEL   | AT06-6S-OMRDYEL |  |  |  |

## A Series™ - Contact Size 16 Options (Works with: AT, ATV, AHD-9, ARC, DuraMate and PanelMate Series)

|                   | Machined Contacts, Sockets & Pins      |      |       |          |  |
|-------------------|--|------|-------|----------|--|
| Part Number       | Description                            | Size | AWG   | Туре     |  |
| AT60-215-1631     | Male Contact - Pin, Gold-plated        | 16   | 14    | Machined |  |
| AT62-209-1631     | Female Contact - Socket, Gold-plated   | 16   | 14    | Machined |  |
| AT60-215-16141    | Male Contact - Pin, Nickel-plated      | 16   | 14    | Machined |  |
| AT62-209-16141    | Female Contact - Socket, Nickel-plated | 16   | 14    | Machined |  |
| AT60-202-1631     | Male Contact - Pin, Gold-plated        | 16   | 16-20 | Machined |  |
| AT62-201-1631     | Female Contact - Socket, Gold-plated   | 16   | 16-20 | Machined |  |
| AT60-202-16141    | Male Contact - Pin, Nickel-plated      | 16   | 16-20 | Machined |  |
| AT62-201-16141    | Female Contact - Socket, Nickel-plated | 16   | 16-20 | Machined |  |
| AT60-202-1631-22  | Male Contact - Pin, Gold-plated        | 16   | 22-24 | Machined |  |
| AT62-201-1631-22  | Female Contact - Socket, Gold-plated   | 16   | 22-24 | Machined |  |
| AT60-202-16141-22 | Male Contact - Pin, Nickel-plated      | 16   | 22-24 | Machined |  |
| AT62-201-16141-22 | Female Contact - Socket, Nickel-plated | 16   | 22-24 | Machined |  |

|             | Tooling - Machined Contacts                                   |  |  |  |  |
|-------------|---|--|--|--|--|
| Part Number | Description   |  |  |  |  |
| AUTK-16     | Hand Crimp Tool, Size 16                                      |  |  |  |  |
| AUTK-100    | Universal Heavy Duty Contact Crimping Tool Kit, Size 12/16/20 |  |  |  |  |
| CA-5D12     | Universal Hand Crimp Tool, Size 12/16/20                      |  |  |  |  |
| CA-5E12     | Pneumatic Crimp Tool, Size 12/16/20                           |  |  |  |  |

| Contact Removal Tools (For both Machined or Stamped & Formed Contacts) |  |  |  |  |
|--|--|--|--|--|
| Part Number  | Description                            |  |  |  |
| ATRT-100   | Contact and Wedgelock Extraction Tool  |  |  |  |
| AT11-310-1605  | Contact Removal Tool, Plastic, Size 16 |  |  |  |

| Sealing Plugs (For both Machined or Stamped & Formed Contacts) |   |  |  |  |
|--|---|--|--|--|
| Part Number  | Description                                     |  |  |  |
| A114017  | Sealing Plug, Size 16, White                    |  |  |  |
| A114017-SR   | Sealing Plug, Size 16, SR01 Series, Black       |  |  |  |
| AT13-217-1605  | Locking Sealing Plug, Size 16, Grey             |  |  |  |
| AT13-217-1605-SR   | Locking Sealing Plug, Size 16, SR01 Series, Red |  |  |  |

| Stamped & Formed Contacts, Sockets & Pins |  |      |       |                  |  |
|---|--|------|-------|------------------|--|
| Part Number                               | Description                            | Size | AWG   | Туре             |  |
| AT60-14-0122                              | Male Contact - Pin, Nickel-plated      | 16   | 14-18 | Stamped & Formed |  |
| AT62-14-0122                              | Female Contact - Socket, Nickel-plated | 16   | 14-18 | Stamped & Formed |  |
| AT60-14-0144                              | Male Contact - Pin, Gold-plated        | 16   | 14-18 | Stamped & Formed |  |
| AT62-14-0144                              | Female Contact - Socket, Gold-plated   | 16   | 14-18 | Stamped & Formed |  |
| AT60-16-0122                              | Male Contact - Pin, Nickel-plated      | 16   | 16-18 | Stamped & Formed |  |
| AT62-16-0122                              | Female Contact - Socket, Nickel-plated | 16   | 16-18 | Stamped & Formed |  |
| AT60-16-0144                              | Male Contact - Pin, Gold-plated        | 16   | 16-18 | Stamped & Formed |  |
| AT62-16-0144                              | Female Contact - Socket, Gold-plated   | 16   | 16-18 | Stamped & Formed |  |
| AT60-16-0622                              | Male Contact - Pin, Nickel-plated      | 16   | 16-20 | Stamped & Formed |  |
| AT62-16-0622                              | Female Contact - Socket, Nickel-plated | 16   | 16-20 | Stamped & Formed |  |
| AT60-16-0644                              | Male Contact - Pin, Gold-plated        | 16   | 16-20 | Stamped & Formed |  |
| AT62-16-0644                              | Female Contact - Socket, Gold-plated   | 16   | 16-20 | Stamped & Formed |  |
| AT60-16-0677                              | Male Contact - Pin, Tin-plated         | 16   | 16-20 | Stamped & Formed |  |
| AT62-16-0677                              | Female Contact - Socket, Tin-plated    | 16   | 16-20 | Stamped & Formed |  |
| AT60-16-0822                              | Male Contact - Pin, Nickel-plated      | 16   | 20-22 | Stamped & Formed |  |
| AT62-16-0822                              | Female Contact - Socket, Nickel-plated | 16   | 20-22 | Stamped & Formed |  |
| AT60-16-0844                              | Male Contact - Pin, Gold-plated        | 16   | 20-22 | Stamped & Formed |  |
| AT62-16-0844                              | Female Contact - Socket, Gold-plated   | 16   | 20-22 | Stamped & Formed |  |

| Tooling - Stamped & Formed Contacts |                                     |  |  |
|-------------------------------------|-------------------------------------|--|--|
| MFX-3950                            | Crimp Die - Size 16, 18-20AWG       |  |  |
| MFX-3953                            | Crimp Die - Size 16, 16-18AWG       |  |  |
| MFX-3975                            | Crimp Die - Size 16, 14-16AWG       |  |  |
| MFX-3990                            | Crimp Die - Size 16, 20-22AWG       |  |  |
| ATT-16-00                           | Hand Crimp Tool - Size 16, 14-16AWG |  |  |
| ATT-16-01                           | Hand Crimp Tool - Size 16, 18-20AWG |  |  |
| ATT-1612-03                         | Hand Crimp Tool - Size 16, 20-22AWG |  |  |