# CRGS0805J4R7 <

#### Neohm | Neohm CRGS

TE Internal #: 2176244-9 4.7 Ω, Thick Film, General Purpose Resistor, 5 %, 2 Termination, 0805, Taped & Reeled, .5 W, ±400 ppm/°C, Solder, Height .022 in [. 55 mm], Neohm CRGS

#### View on TE.com >

#### Passive Components > Resistors > Surface Mount Resistors



Resistor Type: General Purpose Resistor

Number of Terminations: 2

Package Size Code: 0805

Packaging Method: Taped & Reeled

Passive Component Tolerance: 5%

# Features



## Product Type Features

Resistor Type	General Purpose Resistor
Package Size Code	0805
Element Type	Thick Film
Configuration Features	
Number of Resistors	1
Electrical Characteristics	
Operating Voltage	150 V
Passive Component Tolerance	5 %
Resistance Class	Up to 1kΩ
Resistance Value	4.7 Ω
Power Rating	.5 W
Termination Features	
Number of Terminations	2
Surface Mount Resistor Termination Type	Solder

### CRGS0805J4R7

4.7 Ω, Thick Film, General Purpose Resistor, 5 %, 2 Termination, 0805, Taped & Reeled, .5 W, ±400 ppm/°C, Solder, Height .022 in [.55 mm], Neohm CRGS



#### Dimensions

Product Height	.55 mm[.022 in]
Product Length	2 mm[.079 in]
Product Width	1.25 mm[.049 in]
Usage Conditions	
Temperature Coefficient	±400 ppm/°C
Packaging Features	
Packaging Method	Taped & Reeled
Product Compliance For compliance documentation, visit the product page on TE.com>	
EU RoHS Directive 2011/65/EU	Compliant with Exemptions
EU ELV Directive 2000/53/EC	Compliant with Exemptions
China RoHS 2 Directive MIIT Order No 32, 2016	Restricted Materials Above Threshold
EU REACH Regulation (EC) No. 1907/2006	Current ECHA Candidate List: JUNE 2023 (235)

Halogen Content

Does not contain REACH SVHC

Low Halogen - Br, Cl, F, I < 900 ppm per homogenous material. Also BFR/CFR/PVC Free

Solder Process Capability

Not reviewed for solder process capability

Product Compliance Disclaimer


This information is provided based on reasonable inquiry of our suppliers and represents our current actual knowledge based on the information they provided. This information is subject to change. The part numbers that TE has identified as EU RoHS compliant have a maximum concentration of 0.1% by weight in homogenous materials for lead, hexavalent chromium, mercury, PBB, PBDE, DBP, BBP, DEHP, DIBP, and 0.01% for cadmium, or qualify for an exemption to these limits as defined in the Annexes of Directive 2011/65/EU (RoHS2). Finished electrical and electronic equipment products will be CE marked as required by Directive 2011/65/EU. Components may not be CE marked. Additionally, the part numbers that TE has identified as EU ELV compliant have a maximum concentration of 0.1% by weight in homogenous materials for lead, hexavalent chromium, and mercury, and 0.01% for cadmium, or qualify for an exemption to these limits as defined in the Annexes of Directive 2000/53/EC (ELV). Regarding the REACH Regulation, the information TE provides on SVHC in articles for this part number is based on the latest European Chemicals Agency (ECHA) 'Guidance on requirements for substances in articles' posted at this URL: https://echa.europa.eu/guidance-documents/guidance-on-reach

# **Compatible Parts**


### CRGS0805J4R7

4.7 Ω, Thick Film, General Purpose Resistor, 5 %, 2 Termination, 0805, Taped & Reeled, .5 W, ±400 ppm/°C, Solder, Height .022 in [.55 mm], Neohm CRGS



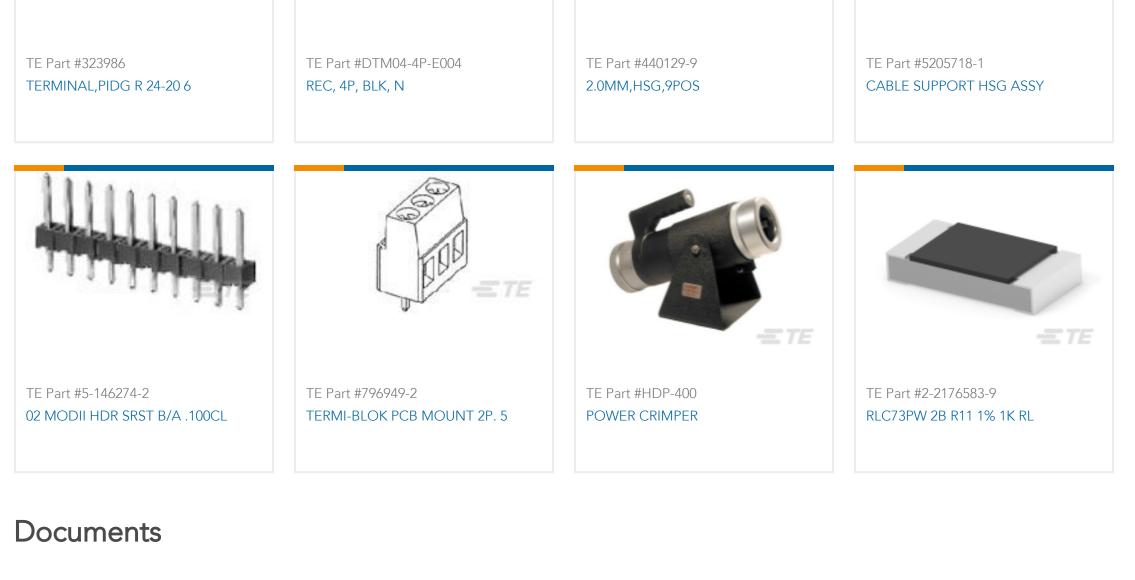


# Also in the Series | Neohm CRGS



# Customers Also Bought





Product Drawings

CRGS0805 5% 4R7

English

**CAD** Files

3D PDF

3D

### CRGS0805J4R7

4.7 Ω, Thick Film, General Purpose Resistor, 5 %, 2 Termination, 0805, Taped & Reeled, .5 W, ±400 ppm/°C, Solder, Height .022 in [.55 mm], Neohm CRGS



Customer View Model

ENG\_CVM\_CVM\_2176244-9\_BA.2d\_dxf.zip

English

**Customer View Model** 

ENG\_CVM\_CVM\_2176244-9\_BA.3d\_igs.zip

English

Customer View Model

ENG\_CVM\_CVM\_2176244-9\_BA.3d\_stp.zip

English

By downloading the CAD file I accept and agree to the **Terms and Conditions** of use.

Datasheets & Catalog Pages SMD Anti-Surge Thick Film Chip Resistor - Type CRGS Series - Tyco Electronics Passives

English