
## DESCRIPTION: DSUB IP67 FLANGE // MALE // COMBO // RIGHT ANGLE PIN PCB MOUNT



J. KADEL

04/07/2020

DATE:

THE PROPERTY OF NorComp AND SHALL NOT

BE REPRODUCED, COPIED OR USED AS THE

BASIS FOR THE MANUFACTURE OR SALE OF

APPARATUS WITHOUT WRITTEN PERMISSION

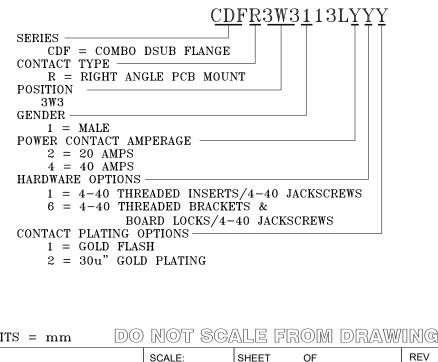
PBT UL94V-0, BLACK PBT UL94V-0, BLACK BRASS, PLATING P/N KEY BELOW STEEL, NICKEL SILICONE EPOXY BRASS; NICKEL PLATED

REV

1

P/N KEY BELOW 1000 VAC 1 MIN 5 GOhms MIN. 2.0 m0hms MAX. IP67

-25°C TO +85°C



NTS

DWG NO.

1

2

CDFR3W3113LYYY

NorComp

 $\pm 0.30$ 

.XX ±0.20

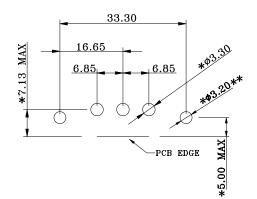
.XXX ±0.10

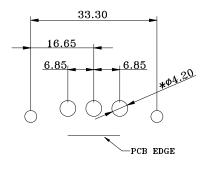
.X

\*\*ø3.20MM HOLES NOT NEEDED FOR "1" HARDWARE OPTION

20 AMP CONFIGURATION







RECOMMENDED PCB LAYOUT \*TYPICAL // HOLE SIZE MAY NOT BE SUITABLE FOR YOUR SPECIFIC APPLICATION

