	GlobTek, Inc.	Drawing Title: PC mountable jack for 5.5x2.1mm female barrel connector. Unique 10A rating.					
	www.globtek.com	lodel No. High Power DC Connectors					
	186 Veterans Drive,			i			
	Northvale, NJ 07647						
Tel. (201) 784-1000	Part No./Ordering No. JACK-C-PC-10A-RA(R)	Rev E1					
Fax (201) 784-0111							

In Addition to GlobTek Inc.'s renewed ISO9001:2008 - Quality Management System Certification, GlobTek Inc. is now certified to:

ISO13485:2003 - Medical Devices Quality Management System Certification ISO14001:2004 - Environmental Management System Certification

ISO Certificates are available online at http://www.globtek.com/iso-certificates/

The acceptance of this specification and use of the product described in this document indicates the acceptance and binding of the customer to Globtek TERMS AND CONDITIONS (attached to the end of this document), which supersede all other agreements, terms, and conditions (http://www.globtek.com/terms-and-conditions/).

Prop 65 Statement: https://www.globtek.com/prop-65-statement.pdf

Footnote:

GlobTek Inc. will not be liable for the safety and performance of these power supplies if unauthorized access and repair occurs. End user should consult applicable UL, CSA or EN standards for proper installation instruction.

Limitation of Use:

GlobTek products are intended for use with commercial, medical, and/or industrial equipment only. GlobTek product are not authorized for use as mission critical components in life support hazardous environment, nuclear or aircraft applications without prior written approval from the CEO of GlobTek Inc.

Contents of this document are subject to change without prior notice.

Customer Approval of Specification:

Please approve, sign and send back to GlobTek so we can complete order processing.

A delay in receipt of this form will delay delivery schedule.

Company Name:	Customer P/N:		
Quote Number:	Date:		
Authorized Representative Name:	Authorized Representative Signature:		

GlobTek, Inc.	Drawing Title: PC mountable jack for 5.5x2.1mm female barrel connector. Unique 10A rating.					
www.globtek.com Model No. High Power DC Connectors						
186 Veterans Drive,						
Northvale, NJ 07647						
Tel. (201) 784-1000	Part No./Ordering No. JACK-C-PC-10A-RA(R)	Rev E1				
Fax (201) 784-0111						

REVISION HISTORY

REV	DESCRIPTION	SUB	DATE	APPROVED
E1	Add product picture, update the datasheet to add "Similar to: " and "Mates with:"	QA	01/24/2024	QA
Е	Add tab material and plating	QA	11/03/2021	QA
D2	Add packing	QA	08/31/2021	QA
D1	Update to SF format	QA	07/16/2021	QA
D	Remove contact resistance between terminal in closed circuit	QA	03/23/2021	QA
С	Update drawing with determination the mating depth and the distance of the contacts from the opening	QA	02/20/2020	QA
В	Update drawing from chip outer spring contact	QA	04/09/2019	QA
Α	Initial release	QA	03/26/2018	QA

3D CAD FILE:

https://en.globtek.com/pdf/JACK-C-PC-10A-RA(R).stp

AGENCY ONLINE DOCUMENTS

RoHS/RoHS3 Declaration	https://www.globtek.com/pdf/rohs_cert/01t0c000008OOuxAAG
REACH Declaration	https://www.globtek.com/pdf/iso_certificates/REACH.pdf
Conflict Minerals Declaration	https://www.globtek.com/pdf/conflict-minerals.pdf
Prop 65 Statement	https://en.globtek.com/prop-65-statement.pdf

IPXY rating is based on 3rd party testing and customers should check suitability and test system level IPXY rating before ordering.



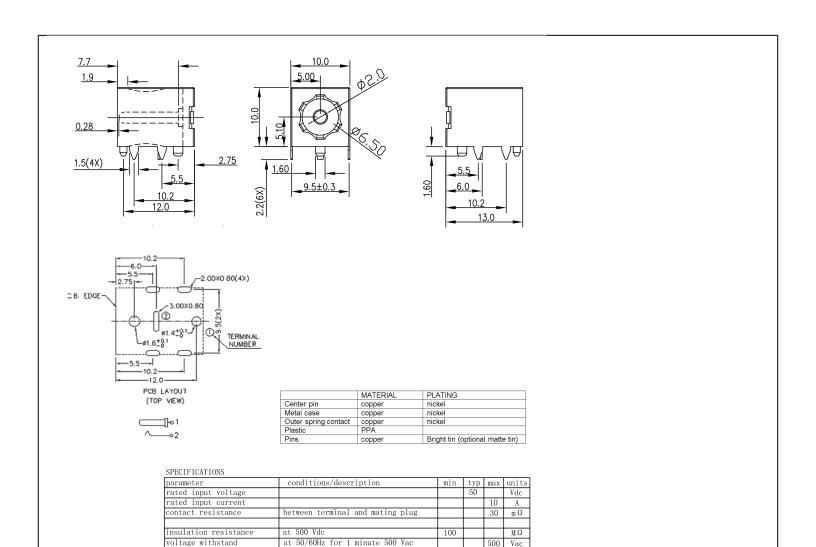
GlobTek, Inc.
www.globtek.com
186 Veterans Drive,
Northvale, NJ 07647
Tel. (201) 784-1000
Fax (201) 784-0111

Drawing Title: PC mountable jack for 5.5x2.1mm female barrel connector. Unique 10A rating.

Model No. High Power DC Connectors

Part No./Ordering No. JACK-C-PC-10A-RA(R)

Rev E1



0.3

-25

kg

200 gf

Note: 1. When measured at a current of less than 100 mA/1 kHz

insertion/withdrawal force

terminal strength

operating temperature

Similar to: RAPC722S KLDHCX-8-0202-A 54-00127 PJ-080AH PJ-082AH PJ-063AH ADC-096-1-T/R Mates with: T-C-95-S(R) T-C-12-S(R) S760 S765 762 763 KLDX-PA-0202-A PP3-002A 55-00051 EP501A 4840.1200

any direction for 15 seconds

GlobTek, Inc.	Drawing Title: PC mountable jack for 5.5x2.1mm female barrel connector. Unique 10A rating.						
www.globtek.com	del No. High Power DC Connectors						
186 Veterans Drive,							
Northvale, NJ 07647							
Tel. (201) 784-1000	Part No./Ordering No. <u>JACK-C-PC-10A-RA(R)</u>	Rev E1					
Fax (201) 784-0111							

Thermal Design for High Current PCB-Mount Barrel Jacks

GlobTek Inc. 2019

The below information pertains to the following GlobTek parts:

- JACK-L-PC-10A-RA(R)
- JACK-C-PC-10A-RA(R)

GlobTek's JACK-L-PC-10A-RA(R) and JACK-C-PC-10A-RA(R) jacks carry a 10A continuous current rating, allowing a high current connection to be made directly to the target PCB. The contacting interface in an electrical connection is never perfect, leading to an equivalent *contact resistance* at the junction of the male and female connectors.

Robust connectors, like GlobTek's 10A PCB-mount jacks, have low values of contact resistance. Even so, at high operating currents, this resistance is not negligible and causes heating in the connector. Operating the connector at excessive temperatures can cause damage to the connector, the PCB, and poses a potential safety risk.

Therefore, it is important to assess whether additional measures are required to keep the jack at a safe operating temperature. The main contributing factors are:

- 1. Ambient temperature
- 2. Maximum continuous current

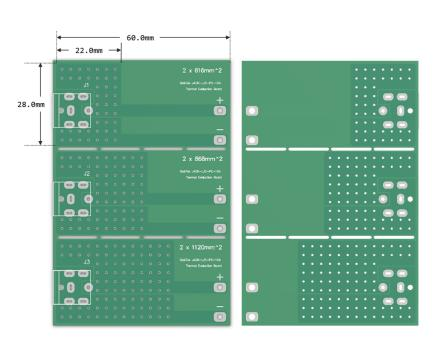
The most straight-forward approach is to provide heatsinking via additional PCB copper area near the connector. This increased surface area allows for better cooling via natural convection. The required copper area depends largely on the the application.

GlobTek produced a thermal evaluation board to test the effectiveness of PCB heatsinking in this application. (Image shown on next page.) Using the smallest PCB area (22.0 x 28.0mm on front and back sides), testing showed that it was possible to pass 10A through the connector, at 55°C, with no degradation to the connector during a 24 hour test. Under these conditions, the connector center pin temperature, reaches just over 130°C. Therefore, if using GlobTek's jacks in a similar scenario, it is important to consider the maximum operating temperature of the PCB. Use of a 130°C minimum operating temperature rated board is required.

If using GlobTek's PCB-mount barrel jacks with a higher ambient temperature, 85°C for example, the following solutions may be applied:

- 1. Increased PCB copper area (especially on higher resistance center pin plane)
- 2. Increased copper thickness
- 3. Increased PCB operating temperature rating

GlobTek, Inc. Drawing Title: PC mountable jack for 5.5x2.1mm female barrel connector. Unique 10A rating.							
www.globtek.com Model No. High Power DC Connectors							
186 Veterans Drive,							
Northvale, NJ 07647							
Tel. (201) 784-1000	Part No./Ordering No. JACK-C-PC-10A-RA(R)	Rev E1					
Fax (201) 784-0111							



Above: GlobTek Thermal Evaluation Board for JACK-L-PC-10A-RA(R) and JACK-C-PC-10A-RA(R) Copper thickness: 2oz (0.071mm)

Sample PCBs for customer thermal evaluation are available upon customer request to GlobTek, a small service charge may be applied.

Please note, the sample PCB has options for 3 different copper areas. The 22 x 28mm copper area evaluation board, has been tested under various conditions, see following page for thermal data. The largest board on the bottom, has approximately twice the copper area.

GlobTek, Inc.	•							
www.globtek.com								
186 Veterans Drive,								
Northvale, NJ 07647								
Tel. (201) 784-1000	Part No./Ordering No. JACK-C-PC-10A-RA(R)	Rev E1						
Fax (201) 784-0111								

Date: 05-Nov-2018

CONNECTOR TEMPERATURE MEASUREMENT SUMMARY

USED PSU P/N: TR9KE9000CCP-IM(R6B) TR9KE9000LCP-IM(R6B)

Connector's P/N: JACK-C-PC-10A-RA(R) 2.1mm JACK-L-PC-10A-RA(R) 2.5mm

Test condition A

CONNECTOR P/N	Ambient Temp	Load	Total Hours	CENTER Pin_Highest temp reading	SHELL_Highest temp reading		
JACK-C-PC-10A-RA(R) 2.1mm	55°C	10A	22.86	116.4°C	88.9°C		
JACK-L-PC-10A-RA(R) 2.5mm	55°C	10A	22.86	132.8°C	97.6°C		

Test condition B

CONNECTOR P/N	Ambient Temp	Load	Total Hours	CENTER Pin_Highest temp reading	SHELL_Highest temp reading		
JACK-C-PC-10A-RA(R) 2.1mm	85°C	8A	25.11	156.54°C	116.31°C		
IACK-L-PC-10A-RA(R.) 2.5mm	85°C	8.0	25.11	1/1 97°C	115.88°C		

Test condition C

CONNECTOR P/N	Ambient Temp	Load	Total Hours	CENTER Pin_Highest temp reading	SHELL_Highest temp reading
JACK-C-PC-10A-RA(R) 2.1mm	85°C	10A	21.45	176.14°C	128.89°C
JACK-L-PC-10A-RA(R) 2.5mm	85°C	10A	21.45	177.46°C	134.33°C

 $All \ testing \ done \ with \ thermal \ chamber \ with \ still \ air, \ and \ with \ 22x28mm \ copper \ area \ top \ and \ bottom \ side, \ 2 \ oz \ copper.$

Tested by: EV

GlobTek, Inc.	Drawing Title: PC mountable jack for 5.5x2.1mm female barrel connector. Unique 10A rating.						
www.globtek.com	Model No. High Power DC Connectors						
186 Veterans Drive,							
Northvale, NJ 07647							
Tel. (201) 784-1000	Part No./Ordering No. JACK-C-PC-10A-RA(R)	Rev E1					
Fax (201) 784-0111							

CONNECTOR EVALUATION BOARD & TEST SET-UP PHOTOS





GLOBTEK RECOMMENDED MOUNTING BOARD FOR THE CONNECTORS



Note, maximum hotspot temperature on the PCB will be approximately 10°C cooler than the hot spot on the center pin, due to thermal gradient along the pin length as it merges into the large copper plane area.

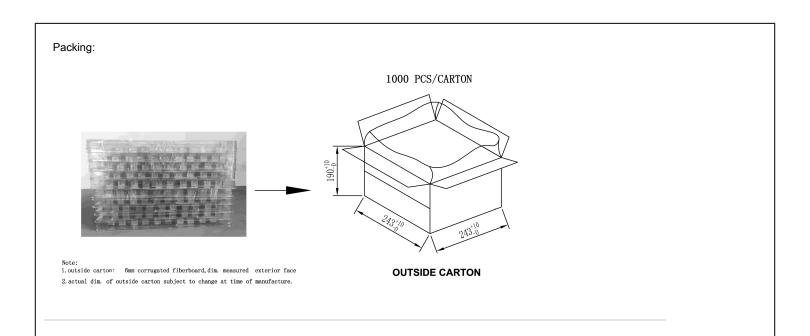
 $\label{thm:confirm} \textit{Suggested board operating temperature rating (please confirm in end application, with thermal probes)}$

Condition A - 130°C or 140°C Condition B - 150°C or 160°C

Condition C - 170°C or 180°C

Tested by: EV

GlobTek, Inc.	Drawing Title: PC mountable jack for 5.5x2.1mm female barrel connector. Unique 10A rating.		
www.globtek.com	Model No. High Power DC Connectors		
186 Veterans Drive,			
Northvale, NJ 07647	Part No./Ordering No. JACK-C-PC-10A-RA(R)		
Tel. (201) 784-1000		Rev E1	
Fax (201) 784-0111			



GlobTek, Inc.	Drawing Title: PC mountable jack for 5.5x2.1mm female barrel connector. Unique 10A rating.			
www.globtek.com	bbtek.com Model No. High Power DC Connectors			
186 Veterans Drive,		Rev E1		
Northvale, NJ 07647				
Tel. (201) 784-1000	Part No./Ordering No. JACK-C-PC-10A-RA(R)			
Fax (201) 784-0111				

PACKAGING Packing Spec P/N: Box Qty: 1000 Gift Box Size (mm): Gift Box Color: White Master Carton Size (mm): 243 x 243 x 190 Master Carton Cubic Volume (m³): 0.01 Master GW (Kg): kg wt Ea. (Kg): kg wt Ea. (Kg): kg LABEL SPECS:, PACK SPEC: