

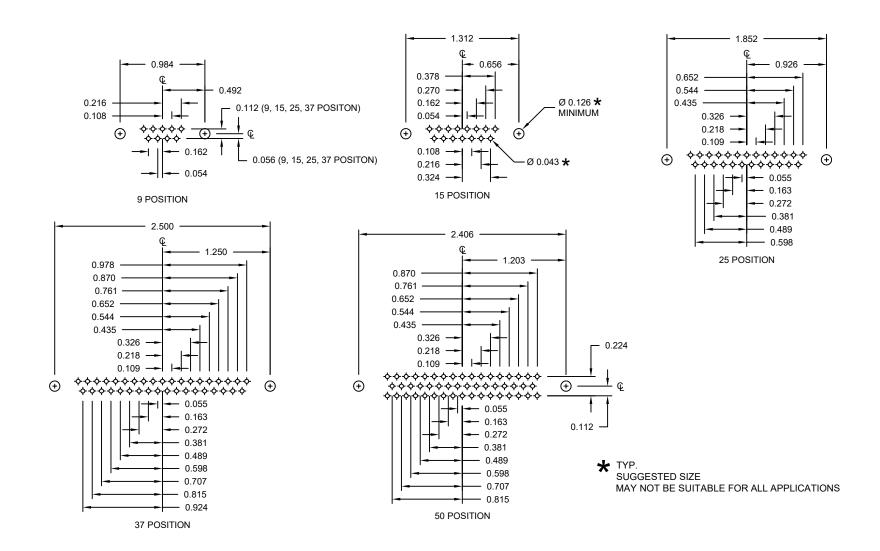
DATE:

11/28/2005

BASIS FOR THE MANUFACTURE OR SALE OF

APPARATUS WITHOUT WRITTEN PERMISSION.

NorComp NTS 1 3
DWG NO. 172-EYY-11YRYY1



RoHS COMPLIANT

THESE DRAWINGS AND SPECIFICATIONS ARE THE PROPERTY OF NorComp AND SHALL NOT BE REPRODUCED, COPIED OR USED AS THE BASIS FOR THE MANUFACTURE OR SALE OF APPARATUS WITHOUT WRITTEN PERMISSION.

DRAWN:
P. JENKINS
DATE:
11/28/2005

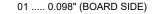
UNITS = inch

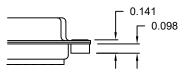
DO NOT SCALE FROM DRAWING

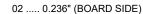
NorComp

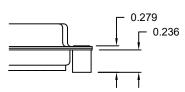
DWG NO.	172-F	-Y	Y_1	1YRYY1	1
NTS		2		3	24
SCALE:	SHEET		OF		REV

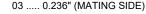
ALL CLINCH-NUTS ARE 4-40 INTERNAL THREADS

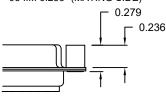




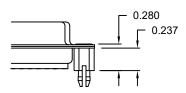




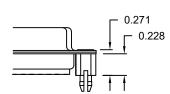




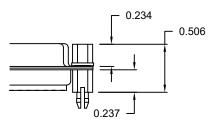
05 0.237" (BOARD SIDE)



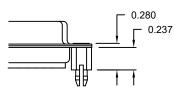
08 0.228" (BOARD SIDE)



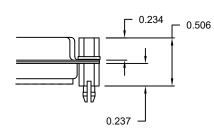
91 0.237" BOARD SIDE



90 0.237" (BOARD SIDE)



92 0.237" BOARD SIDE



NOTE 1: 4-40 FEMALE SCREW LOCKS ARE REMOVABLE

NOTE 2: 90 & 92 OPTIONS DESIGNED FOR 0.093" PCB THICKNESS

NOTE 3: 05, 08, & 91 OPTIONS DESIGNED FOR 0.063" PCB THICKNESS

TOLERANCE:

ALL DIMENSIONS ARE ±0.010

Rohs Compliant



THESE DRAWINGS AND SPECIFICATIONS ARE THE PROPERTY OF NorComp AND SHALL NOT BE REPRODUCED, COPIED OR USED AS THE BASIS FOR THE MANUFACTURE OR SALE OF APPARATUS WITHOUT WRITTEN PERMISSION. DRAWN:

P. JENKINS

DATE: 11/28/2005

UNITS = inch

DO NOT SGALE FROM DRAWING



SCALE:	SHEET		
NTS	3		
DWG NO.			

172-EYY-11YRYY1

3

REV

24