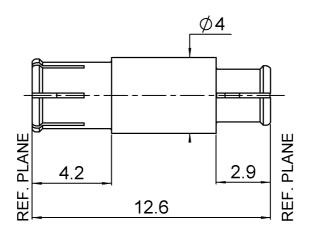
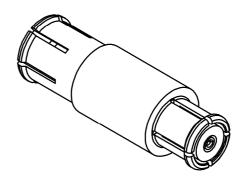
SMP-MAX FEMALE SLIDE TYPE - SMP FEMALE STRAIGHT ADAPTER

R191.996.110

Série : **ADAPTER**







All dimensions are in mm.



COMPONENTS	MATERIALS	PLATING (μm)
BODY CENTER CONTACT OUTER CONTACT INSULATOR GASKET OTHERS PARTS	BERYLLIUM COPPER BERYLLIUM COPPER PTFE	NPGR NPGR
-	-	-

Issue: 1107 A

In the effort to improve our products, we reserve the rights to make changes judged to be necessary.



SMP-MAX FEMALE SLIDE TYPE - SMP FEMALE

Cária · AD

Série : **ADAPTER**

R191.996.110

STRAIGHT ADAPTER

PACKAGING

Contact us

SPECIFICATION

ELECTRICAL CHARACTERISTICS

Impedance 50Ω

Frequency 0-6 GHz

RF leakage - (NA - F(GHz) dB Maxi

Voltage rating335Veff MaxiDielectric withstanding voltage500Veff miniInsulation resistance500MΩ mini

ENVIRONMENTAL

Operating -55/+125 $^{\circ}$ C

Hermetic seal NA Atm.cm3/s

Panel leakage NA

MECHANICAL CHARACTERISTICS

Center contact retention

Axial force – Mating end
Axial force – Opposite end
Torque

7 N mini
NA N.cm mini

Recommended torque

Mating SMP-MAX 0 N.cm

SMP-COM 0 N.cm **0** N.cm

Panel nut NA N.cm

Mating life 100 Cycles mini

Weight **0,6230** g

OTHER CHARACTERISTICS

*VSWR: up to 3GHz; 3-6GHz,1.35max

*Coaxial Transmission Line Only

*Slide type receptacle+Bullet+Snap type receptacle

Typical VSWR(Board to Board connection):

0-3GHz, 1.2max

Power handling (typical): >120W@3GHz at 25°C

Radial working angle: 3°min Axial working range: 2mm

Issue: 1107 A

In the effort to improve our products, we reserve the rights to make changes judged to be necessary.

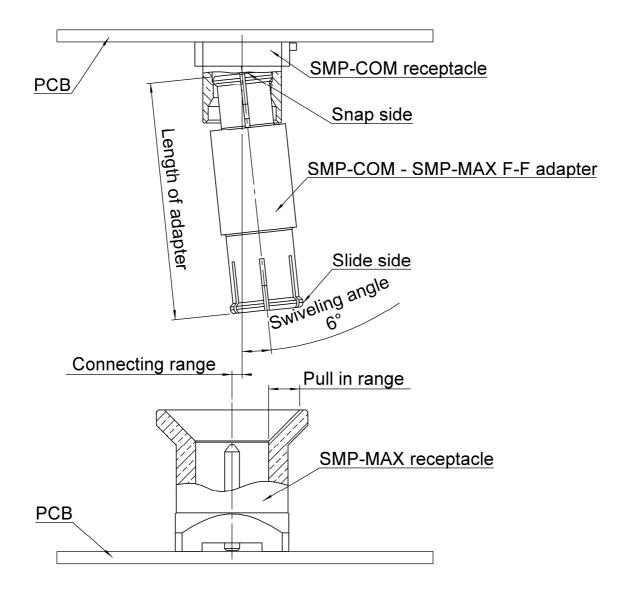


SMP-MAX FEMALE SLIDE TYPE - SMP FEMALE STRAIGHT ADAPTER

R191.996.110

Série : **ADAPTER**

SMP-MAX connecting range



The connecting range represents the maximum misalignment during connection.

The swiveling angle is the maximum possible angle of the adapter in a snap receptacle.

A blind assembly is guaranteed if radial misalignment is smaller than connecting range. Otherwise a manual lead-in is necessary.

Issue: 1107 A

In the effort to improve our products, we reserve the rights to make changes judged to be necessary.

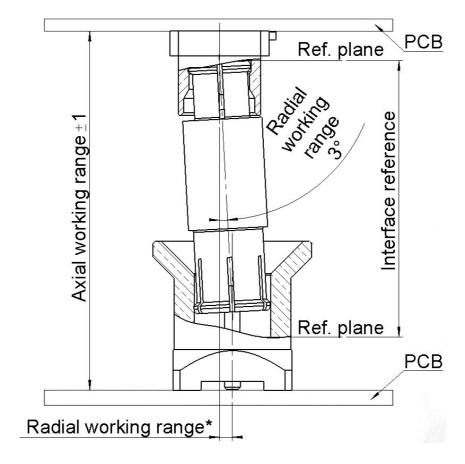


SMP-MAX FEMALE SLIDE TYPE - SMP FEMALE STRAIGHT ADAPTER

R191.996.110

Série : **ADAPTER**

SMP-MAX radial and axial working range



Electrical performance is achieved when radial and axial misalignments are within their working ranges.

* Radial working range = (length of the adapter)* Sin(radial working angle).

Issue: 1107 A

In the effort to improve our products, we reserve the rights to make changes judged to be necessary

