

ASPI-F1060

Request Samples



Check Inventory (>)



11.9 x 11.0 x 5.7 mm **RoHS/RoHS II Compliant** MSL Level = 1

Features

- Shielded construction
- Soft saturation
- Low DCR, High Efficiency
- Designed for switching frequencies between 100KHz-2MHz

Applications

- Body electronics and comfort system
- Infotainment and entertainment
- Electric vehicles
- Lighting
- Solar inverters and power
- Industrial and robotics
- Medium and high power switch mode power supplies.

Electrical Specifications

Part Number	Inductance	Tolerance	DC Resistance	Saturation Current	Temperature Rise Current	Electrode Length
	0.1MHz/0.1V		Max	Max	Тур.	± 0.5
Units	μΗ	%	mΩ	A	A	mm
Symbol	L		DCR	Isat	Irms	D
ASPI-F1060-R68	0.68	M	1.50	50.0	34.0	9.5
ASPI-F1060-1R0	1.00	M	2.32	44.0	28.5	9.0
ASPI-F1060-1R2	1.20	M	2.64	40.0	26.5	9.0
ASPI-F1060-1R5	1.50	M	3.30	36.0	24.5	9.0
ASPI-F1060-2R2	2.20	M	4.84	30.0	20.0	9.0
ASPI-F1060-3R3	3.30	M	7.70	25.0	16.8	9.0
ASPI-F1060-4R7	4.70	M	10.72	22.0	14.0	9.0
ASPI-F1060-5R6	5.60	M	11.90	17.0	12.0	8.8
ASPI-F1060-6R8	6.80	M	13.0	15.5	10.5	8.8
ASPI-F1060-8R2	8.20	M	16.5	14.0	9.5	8.8
ASPI-F1060-100	10.0	M	18.2	13.0	9.0	8.8

Test Conditions

Isat: DC current at which the inductance drops 30% from its value without current.

Irms: DC current that causes the temperature rise (ΔT, approximate 40 °C) from 20°C ambient

Operating Temperature: $-40^{\circ}\text{C} \sim +125^{\circ}\text{C}$ (including self-temperature rise) Storage Condition: -40°C ~ +125°C (PCB mounted) and R.H. 60 max

Operating Voltage: 40V (across inductor)

ASPI-F1060 Series is RoHS Compliant and Pb free

MSL level: 1





ASPI-F1060

Request Samples (>)

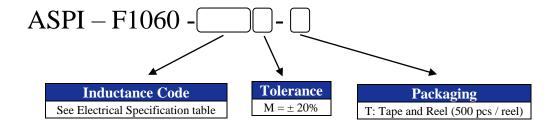


Check Inventory (>)

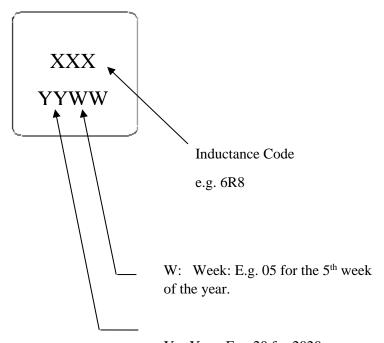


11.9 x 11.0 x 5.7 mm **RoHS/RoHS II Compliant** MSL Level = 1

Part Number Identification



Marking



Y: Year: E.g. 20 for 2020

Marking Method = Ink Marking





ASPI-F1060

Request Samples (>)

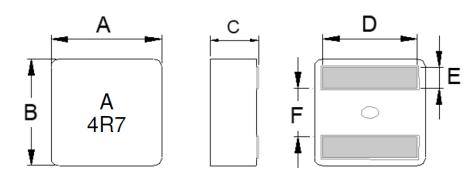


Check Inventory (>)

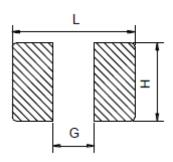


11.9 x 11.0 x 5.7 mm RoHS/RoHS II Compliant MSL Level = 1

Mechanical Dimensions



Series	A	В	C	D	E	F
ASPI-F1060	11.9 ± 0.3	11.0 ± 0.3	5.7 ± 0.3	See Electrical Specs table	2.4 ± 0.2	4.5 ± 0.3



L	G	H
10.5 Ref.	3.7 Ref.	11.0 Ref.

Dimensions: mm





ASPI-F1060

Request Samples (>)

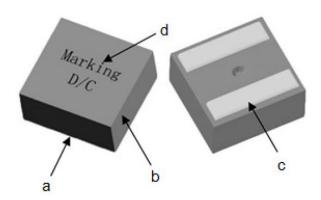


Check Inventory (>)



11.9 x 11.0 x 5.7 mm RoHS/RoHS II Compliant MSL Level = 1

Materials



	Components	Material
a	Core	Alloy powder
b	Wire	220 deg. C Flat Wire
С	Solder	100% Pb free solder
d	Ink	Halogen-free ketone





ASPI-F1060

Request Samples (>)

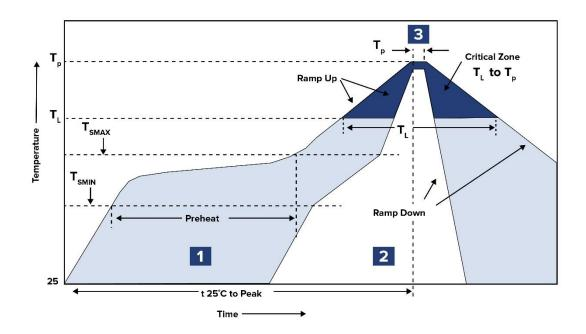


Check Inventory (>)



11.9 x 11.0 x 5.7 mm RoHS/RoHS II Compliant MSL Level = 1

Reflow Profile



Zone	Description	Temperature	Times
1	Preheat	$T_{SMIN} \sim T_{SMAX}$ 150°C ~ 200°C	60 ~ 180 sec.
2	Reflow	T _L 217°C	60 ~ 150 sec.
3	Peak heat	T _P 260°C	10 sec. MAX





ASPI-F1060

Request Samples (>)



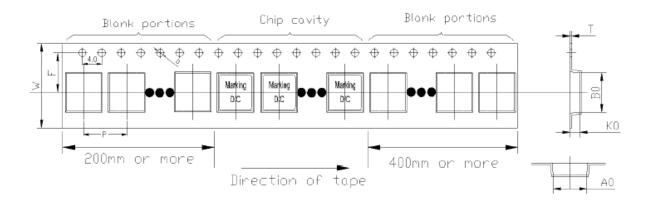
Check Inventory (>)



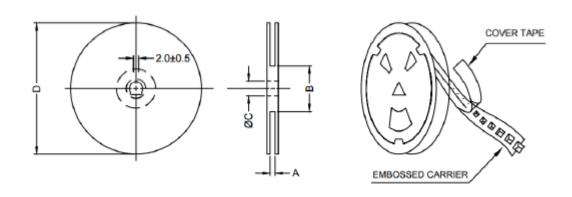
11.9 x 11.0 x 5.7 mm **RoHS/RoHS II Compliant** MSL Level = 1

Packaging

Tape & Reel: 500 pcs/reel



W	F	P	D	\mathbf{A}_0	\mathbf{B}_0	T	\mathbf{K}_0
24.0 ± 0.3	11.5 ± 0.1	16.0 ± 0.1	1.5±0.1	12.4 ± 0.1	11.5 ± 0.1	0.35 ± 0.05	6.3 ± 0.1



A	В	C	D
24.4+2/-0	100 ± 2	13.0+0.5/-0.2	330

ATTENTION: Abracon LLC's products are COTS - Commercial-Off-The-Shelf products; suitable for Commercial, Industrial and, where designated, Automotive Applications. Abracon's products are not specifically designed for Military, Aviation, Aerospace, Life-dependent Medical applications or any application requiring high reliability where component failure could result in loss of life and/or property. For applications requiring high reliability and/or presenting an extreme operating environment, written consent and authorization from Abracon LLC is required. Please contact Abracon LLC for more information.

