
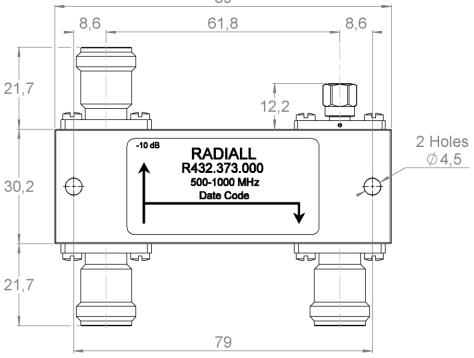
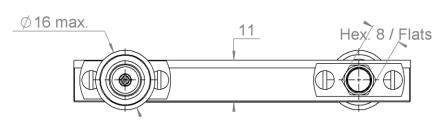




300W 0.5-1GHZ 10DB DIRECTIONAL COUPLER







All dimensions are in mm. Tolerances according ISO 2768 m-H

Weight Specification **134,5800** g







300W 0.5-1GHZ 10DB DIRECTIONAL COUPLER

PAGE 2 / 2	ISSUE 04-12-19M	SERIES COUPLER	PART NUMBER R432373000
--------------------------	------------------------	-------------------	-------------------------------

ELECTRICAL CHARACTERISTICS

Frequency operating range:	0.5 – 1 GHz
Impedance:	50 Ω
VSWR: - Main Line	1.15 max.
- Coupled Line	1.15 max.
Nominal Coupling:	10 dB
Coupling Precision:	± 0.3 dB
Insertion Loss:	1 dB max.
Directivity:	27 dB mini
Frequency Sensitivity:	± 0.8 dB
Average Power at 25°C	300W
Peak Power at 25°C	5000W

MECHANICAL CHARACTERISTICS

Connector type:	N female per MIL-C 39012
Coaxial Termination:	SMA 50 Ω, 1W

ENVIRONMENTAL CHARACTERISTICS

Operating temperature :	-25°C / +70°C
Storage temperature :	-25°C / +70°C