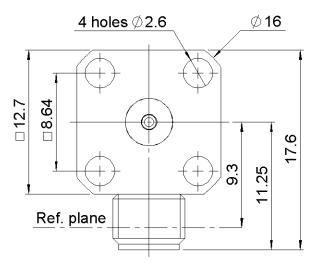
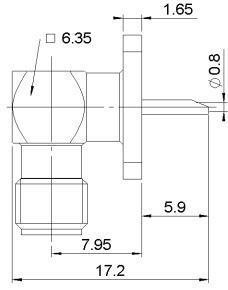


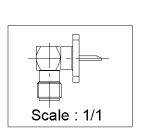


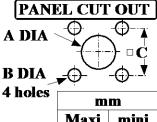
RIGHT ANGLE SQUARE FLANGE RECEPTACLE WITH SOLDER POT CONTACT

PAGE 1/1 ISSUE 03-03-16L SERIES SMA PART NUMBER R125654000

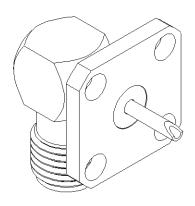








	mm	
	Maxi	mini
A	4.3	4.2
В	2.7	2.6
C	8.69	8.59
	•	



All dimensions are in mm.

