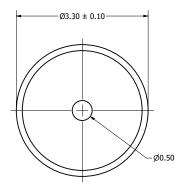


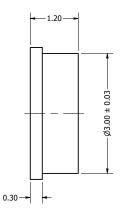
| | | | 1 | |
|--|--------------|------------------|----------|-----------|
| | Part Number: | | DRAWN | 7/25/2010 |
| | MM034402-1 | 4402 1 | CJ | 7/25/2018 |
| | | 4402-1 | CHECKED | 8/16/2018 |
| | | | C.H. | |
| | Description: | IC Missassiassas | APPROVED | 0/16/2010 |
| | Analog MEM | 1S Microphone | C.E. | 8/16/2018 |

This document contains data proprietary to DB Unlimited. Any use or reproduction, in any form, without prior written permission of DB Unlimited is prohibited. All terms and conditions can be found at www.dbunlimitedco.com

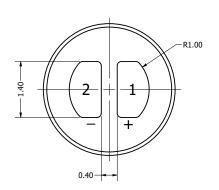
Top View



Side View



Bottom View



| Pin 1 | Pin 2 |
|-------|-------|
| VDD | GND |

| ╗ | Items | Specifications | Conditions | | | | | |
|-----|------------------------|-----------------|------------|------------------|---|-----------|----------|--|
| A - | Directivity | Omnidirectional | | | | | | |
| | Sensitivity | 44 ± 3 | dB | | | | | |
| | Frequency Range | 100 ~ 10,000 | Hz | REVISION HISTORY | | | | |
| | Rated Voltage | 2 | V | REV | DESCRIPTION | DATE | APPROVED | |
| | Voltage Range | 1.6 ~ 3.6 | V | | Released from Engineering | 8/16/2018 | C.E. | |
| | Output Impedance | 300 | Ω | 1 | Updated Power Supply Rejection | 9/9/2018 | C.E. | |
| | Max. Rated Current | 0.1 | mA | 2 | Updated mount type and connection method | 9/14/2018 | C.E. | |
| | Power Supply Rejection | -40 | dB | | NOTES | | | |
| | Storage Temperature | -40 ~ +105 | °C | | 1) All dimensions are in mm unless otherwise noted | | | |
| | Operating Temperature | -40 ~ +105 | °C | | 2) All tolerances are ± 0.1 mm unless otherwise noted | | | |
| | Signal to Noise Ratio | 58 | dB | | 3) All parts meet RoHS | | | |
| | Mount Type | Flush Mount | | | Subject to change or redrawn without notice | | | |
| | Connection Method | Solder Pads | | | | | | |
| _ | | | 2 | A . | 2 | | | |