# MSKSEMI 美森科













ESD

TVS

TSS

MOV

GDT

PLED

L7805CV(MS)

# Product specification





### Three-terminal positive voltage regulator

# **FEATURES**

- Maximum Output current IOM : 1.5 A
- Output voltage Vo: 5V
- Continuous total dissipation
  P<sub>D</sub>: 1.5 W (T<sub>a</sub> = 25 °C)

15 W(T₀ = 25 °C)

## **Reference News**

PACKAGE OUTLINE	Marking
1.IN	MSKSEMI
2.GND	L7805CV
3.OUT	CHN MS**

## ABSOLUTE MAXIMUM RATINGS (Operating temperature range applies unless otherwise specified)

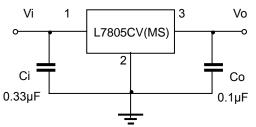
Parameter	Symbol	Value	Unit
Input Voltage	Vi	35	V
Thermal Resistance from Junction to Ambient	R <sub>θJA</sub>	83.3	°C/W
Thermal Resistance from Junction to Case	R <sub>eJC</sub>	8.3	°C/W
Operating Junction Temperature Range	T <sub>OPR</sub>	0~+150	°C
Storage Temperature Range	T <sub>STG</sub>	-55~+150	°C

#### ELECTRICAL CHARACTERISTICS AT SPECIFIED VIRTUAL JINCTION TEMPERATURE

(Vi=10V,Io=500mA,Ci=0.33 $\mu$ F, Co=0.1 $\mu$ F, unless otherwise specified )

Parameter	Symbol	Test conditions		Min	Тур	Max	Unit
			25℃	4.8	5.0	5.2	V
Output voltage	Vo	7V≤V i≤20V, Io=5mA-1A, P≤15W	0-125℃	4.75	5.00	5.25	V
Load Regulation	∆Vo	lo=5mA-1.5A	25℃		9	100	mV
		lo=250mA-750mA	25℃		4	50	mV
Line regulation	∆Vo	7V≤V i≤25V	25℃		4	100	mV
		8V≤V i≤12V	25℃		1.6	50	mV
Quiescent Current	lq		25℃		5	8	mA
Quiescent Current Change	∆lq	7V≤V i≤25V	0-125℃		0.3	1.3	mA
		5mA≤l <sub>0</sub> ≤1A	0-125℃		0.03	0.5	mA
Output Noise Voltage	V <sub>N</sub>	10Hz≤f≤100KHz	25℃		42		uV
Output voltage drift	$\triangle$ Vo/ $\triangle$ T	I <sub>O</sub> =5mA	0-125℃		-1.1		mV/℃
Ripple Rejection	RR	8V≤V <sub>i</sub> ≤18V,f=120Hz	0-125℃	62	73		dB
Dropout Voltage	Vd	lo=1A	25℃		2		V
Output resistance	Ro	f=1KH <sub>Z</sub>	25℃		10		mΩ
Short Circuit Current	lsc		25℃		230		mA
Peak Current	lpk		25℃		2		А

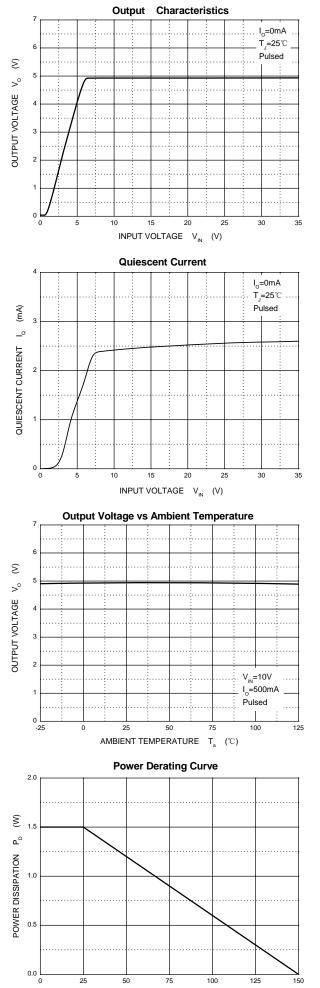
#### TYPICAL APPLICATION





# L7805CV(MS)





75

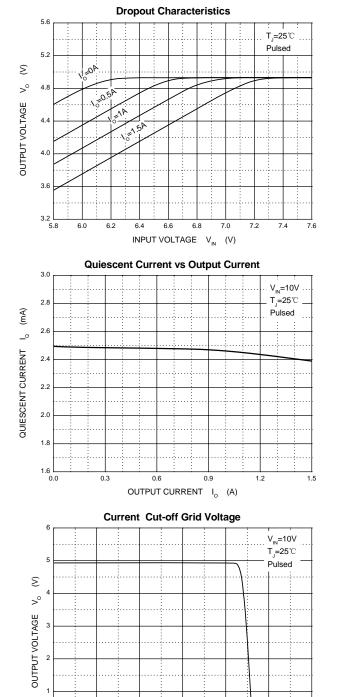
JUNCTION TEMPERATURE  $T_{J}$  (°C)

50

100

125

150



0.5 1.0 1.5 2.0 2.5 OUTPUT CURRENT I<sub>o</sub> (A)

0.0

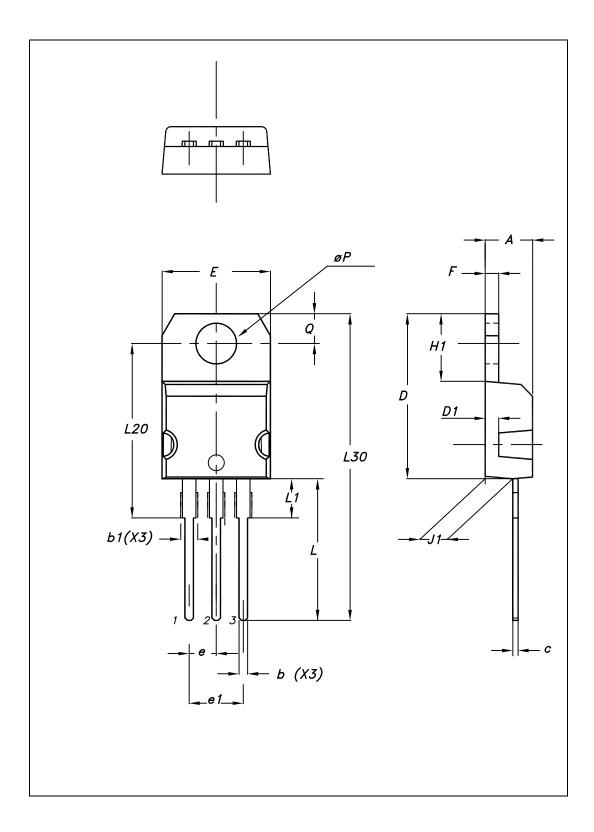
25

3.0



L7805CV(MS)

# Package mechanical data





# Package mechanical data

Dim.		mm	
Dim.	Min.	Тур.	Max.
A	4.40		4.60
b	0.61		0.88
b1	1.14		1.70
с	0.48		0.70
D	15.25		15.75
D1		1.27	
E	10		10.40
е	2.40		2.70
e1	4.95		5.15
F	1.23		1.32
H1	6.20		6.60
J1	2.40		2.72
L	13		14
L1	3.50		3.93
L20		16.40	
L30		28.90	
ØР	3.75		3.85
Q	2.65		2.95

# **REEL SPECIFICATION**

P/N	PKG	QTY	
L7805CV(MS)	TO-220	50/One tube 1000/a box of	



# **Attention**

Any and all MSKSEMI Semiconductor products described or contained herein do not have specifications that can handle applications that require extremely high levels of reliability, such as life-support systems, aircraft's control systems, or other applications whose failure can be reasonably expected to result in serious physical and/or material damage. Consult with your MSKSEMI Semiconductor representative nearest you before using any MSKSEMI Semiconductor products described or contained herein in such applications.

MSKSEMI Semiconductor assumes no responsibility for equipment failures that result from using products at values that exceed, even momentarily, rated values (such as maximum ratings, operating condition ranges, or other parameters) listed in products specifications of any and all MSKSEMI Semiconductor products described or contained herein.

Specifications of any and all MSKSEMI Semiconductor products described or contained herein stipulate the performance, characteristics, and functions of the described products in the independent state, and are not guarantees of the performance, characteristics, and functions of the described products as mounted in the customer's products or equipment. To verify symptoms and states that cannot be evaluated in an independent device, the customer should always evaluate and test devices mounted in the customer's products or equipment.

MSKSEMI Semiconductor. strives to supply high-quality high-reliability products. However, any and all semiconductor products fail with someprobability. It is possible that these probabilistic failures could give rise to accidents or events that could endanger human lives, that could give rise to smoke or fire, or that could cause damage to other property. When designing equipment, adopt safety measures so that these kinds of accidents or events cannot occur. Such measures include but are not limited to protective circuits anderror prevention circuits for safedesign, redundant design, and structural design.

■ In the event that any or all MSKSEMI Semiconductor products (including technical data, services) described or contained herein are controlled under any of applicable local export control laws and regulations, such products must not be exported without obtaining the export license from theauthorities concerned in accordance with the above law.

■ No part of this publication may be reproduced or transmitted in any form or by any means, electronic or

mechanical, including photocopying and recording, or any information storage or retrieval system, or otherwise, without the prior written permission of MSKSEMI Semiconductor.

Information (including circuit diagrams and circuit parameters) herein is for example only ; it is not guaranteed for volume production. MSKSEMI Semiconductor believes information herein is accurate and reliable, but no guarantees are made or implied regarding its use or any infringements intellectual property rights or other rights of third parties.

Any and all information described or contained herein are subject to change without notice due to

product/technology improvement, etc. Whendesigning equipment, referto the "Delivery Specification" for the MSKSEMI Semiconductor productthat you intend to use.