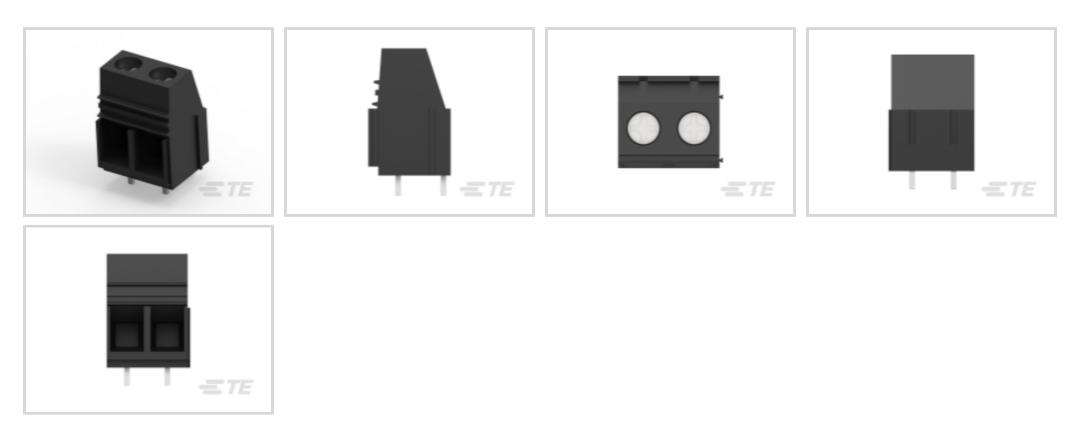
1-1986660-2 <

Buchanan

TE Internal #: 1-1986660-2 PCB Terminal Blocks, Header, Wire-to-Board, 2 Position, .4 in [10.16 mm] Centerline, 1 Row, 90° Wire Entry Angle, 26 – 6 AWG Wire Size View on TE.com >

Connectors > Terminal Blocks & Strips > PCB Terminal Blocks



Terminal Block Connector Type: Header

Connector System: Wire-to-Board

Number of Positions: 2

Centerline (Pitch): 10.16 mm [.4 in]

Number of Rows: 1

Features

Product Type Features



Wire Protection	With
Header Type	Fully Shrouded
Terminal Block Connector Type	Header
Connector System	Wire-to-Board
Connector & Contact Terminates To	Printed Circuit Board
Configuration Features	
Stacked Levels	Without
Wire Entry Location	Side
Stacking Configuration	Side Stackable
Number of Positions	2
Number of Rows	1
Wire Entry Angle	90°
Electrical Characteristics	
Operating Voltage	300 VAC

1-1986660-2

PCB Terminal Blocks, Header, Wire-to-Board, 2 Position, .4 in [10.16 mm] Centerline, 1 Row, 90° Wire Entry Angle, 26 – 6 AWG Wire Size



Body Features

Primary Product Color	Green
Product Orientation	Vertical
Contact Features	
Contact Mating Area Plating Material	Tin
Contact Base Material	Brass
Contact Current Rating (Max)	65 A
Termination Features	
Termination Post & Tail Length	4.5 mm[.177 in]
Termination Method to Printed Circuit Board	Through Hole - Solder
Mechanical Attachment	
Screw Plating Material	Zinc
Screw Material	Steel
Thread Size	M4
Connector Mounting Type	Board Mount
Housing Features	
Housing Material	PA 66
Centerline (Pitch)	10.16 mm[.4 in]
Dimensions	
Wire Size	26 – 6 AWG
Usage Conditions	
Operating Temperature Range	-40 – 105 °C[-40 – 221 °F]
Operation/Application	
Circuit Application	Power & Signal
Packaging Features	
Packaging Quantity	260
Packaging Method	Box & Carton
Product Compliance	
For compliance documentation, visit the product page on TE.com>	
EU RoHS Directive 2011/65/EU	Compliant

1-1986660-2

PCB Terminal Blocks, Header, Wire-to-Board, 2 Position, .4 in [10.16 mm] Centerline, 1 Row, 90° Wire Entry Angle, 26 – 6 AWG Wire Size



EU ELV Directive 2000/53/EC	Compliant
China RoHS 2 Directive MIIT Order No 32, 2016	No Restricted Materials Above Threshold
EU REACH Regulation (EC) No. 1907/2006	Current ECHA Candidate List: JUNE 2023 (235) Candidate List Declared Against: JUNE 2022 (224) Does not contain REACH SVHC
Halogen Content	Low Halogen - Br, Cl, F, I < 900 ppm per homogenous material. Also BFR/CFR/PVC Free

Solder Process Capability

Wave solder capable to 260°C


Product Compliance Disclaimer

This information is provided based on reasonable inquiry of our suppliers and represents our current actual knowledge based on the information they provided. This information is subject to change. The part numbers that TE has identified as EU RoHS compliant have a maximum concentration of 0.1% by weight in homogenous materials for lead, hexavalent chromium, mercury, PBB, PBDE, DBP, BBP, DEHP, DIBP, and 0.01% for cadmium, or qualify for an exemption to these limits as defined in the Annexes of Directive 2011/65/EU (RoHS2). Finished electrical and electronic equipment products will be CE marked as required by Directive 2011/65/EU. Components may not be CE marked. Additionally, the part numbers that TE has identified as EU ELV compliant have a maximum concentration of 0.1% by weight in homogenous materials for lead, hexavalent chromium, and mercury, and 0.01% for cadmium, or qualify for an exemption to these limits as defined in the Annexes of Directive 2000/53/EC (ELV). Regarding the REACH Regulation, the information TE provides on SVHC in articles for this part number is based on the latest European Chemicals Agency (ECHA) 'Guidance on requirements for substances in articles' posted at this URL: https://echa.europa.eu/guidance-documents/guidance-onreach

Compatible Parts



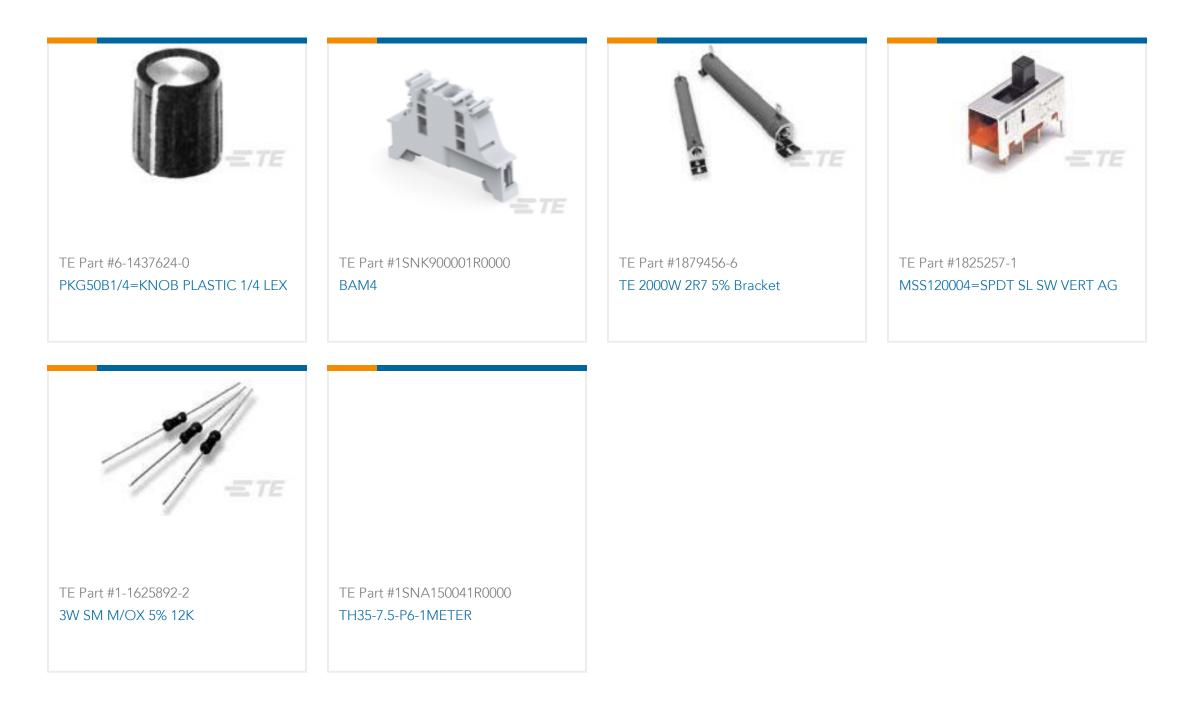
Customers Also Bought



1-1986660-2

PCB Terminal Blocks, Header, Wire-to-Board, 2 Position, .4 in [10.16 mm] Centerline, 1 Row, 90° Wire Entry Angle, 26 – 6 AWG Wire Size





Documents

Product Drawings

2 Posn Power Connector, Black, 10.16mm

English

CAD Files

3D PDF

3D

Customer View Model ENG_CVM_CVM_1-1986660-2_A.2d_dxf.zip

English

Customer View Model

ENG_CVM_CVM_1-1986660-2_A.3d_igs.zip

English

Customer View Model

ENG_CVM_CVM_1-1986660-2_A.3d_stp.zip

English

By downloading the CAD file I accept and agree to the **Terms and Conditions** of use.

Datasheets & Catalog Pages BUCHANAN TERMINAL BLOCKS CATALOG - EUROSTYLE TERMINAL BLOCKS

English